

# **MRP Estimates of Likely General Election Voters**

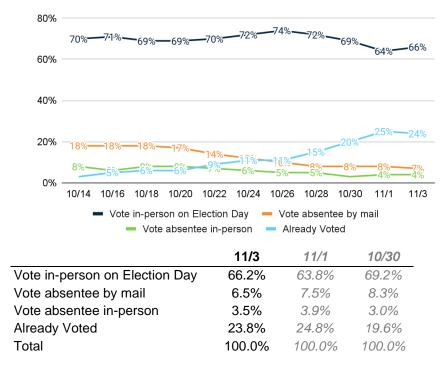
Toledo DMA

Conducted November 1 – 3, 2022



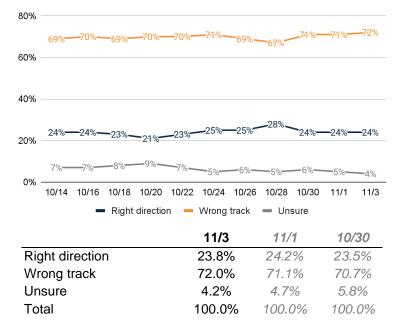
### Vote Method

1. How do you plan to vote in the November general election for U.S. Senate, Governor, and state legislature?



US RD/WT

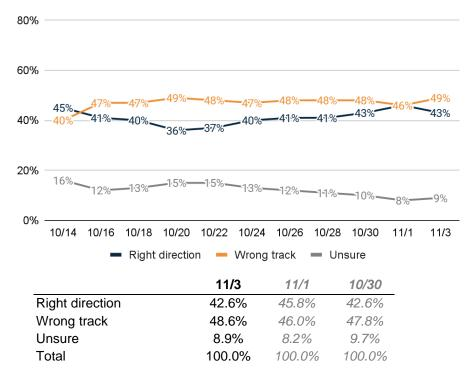
2. Generally speaking, would you say things in the United States are headed in the right direction or off on the wrong track?





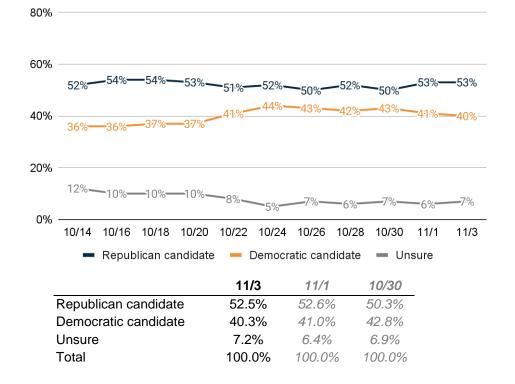
### Ohio RD/WT

3. Generally speaking, would you say things in Ohio are headed in the right direction or off on the wrong track?



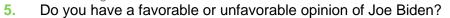
Generic Ballot

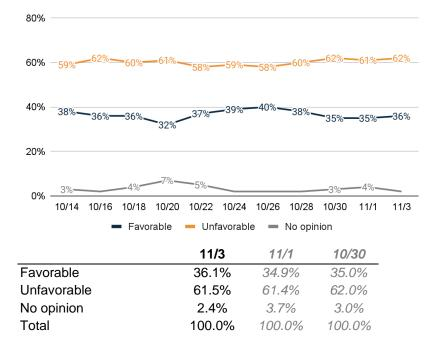
4. If the election was held today, and you had to make a choice, would you vote for the Republican or Democratic candidate for Congress?





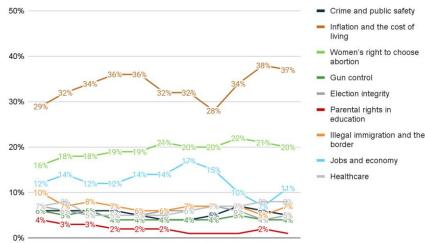
Biden Image





Top Priority

6. From the following list, which issue is personally most important to you that would decide your vote for government?



10/14 10/16 10/18 10/20 10/22 10/24 10/26 10/28 10/30 11/1 11/3

	11/3	11/1	10/30
Crime and public safety	4.9%	5.6%	6.5%
Inflation and the cost of living	36.9%	37.9%	34.0%
Women's right to choose abortion	19.8%	20.6%	22.0%
Gun control	3.8%	4.3%	4.5%
Election integrity	5.0%	4.3%	5.6%
Parental rights in education	1.2%	1.6%	1.1%
Illegal immigration and the border	6.6%	5.1%	6.5%
Jobs and economy	11.4%	7.0%	9.6%

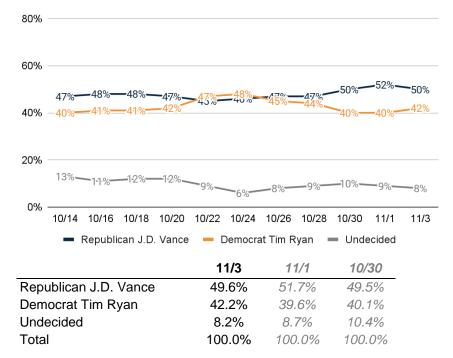


Healthcare	8.1%	7.9%	7.0%
Don't know	2.3%	5.7%	3.2%
Total	100.0%	100.0%	100.0%

Thinking about the upcoming general elections in November...

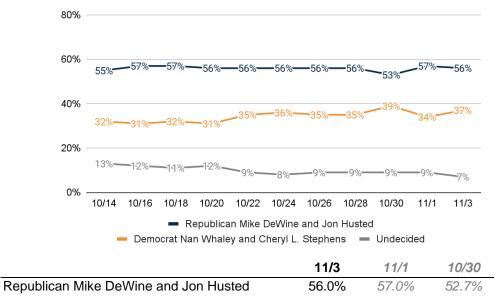
### US Sen Ballot

7. If the general election for U.S. Senate was held today, and you had to make a choice, who would you vote for?



Gov Ballot

8. If the general election for Governor was held today, and you had to make a choice, who would you vote for?

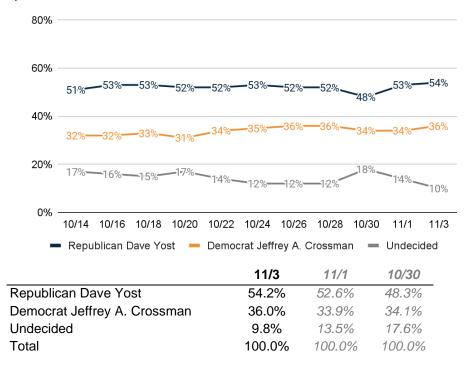




Democrat Nan Whaley and Cheryl L. Stephens	36.7%	33.7%	38.5%
Undecided	7.3%	9.3%	8.8%
Total	100.0%	100.0%	100.0%

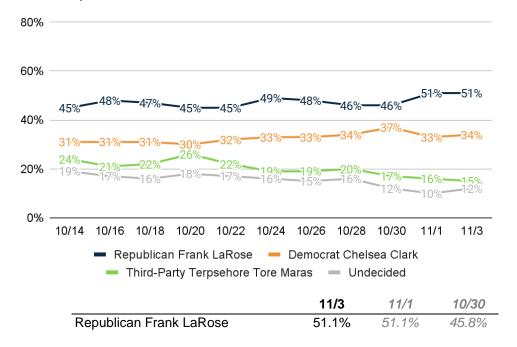
AG Ballot

9. If the general election for Attorney General was held today, and you had to make a choice, who would you vote for?



SoS Ballot

**10.** If the general election for Secretary of State was held today, and you had to make a choice, who would you vote for?

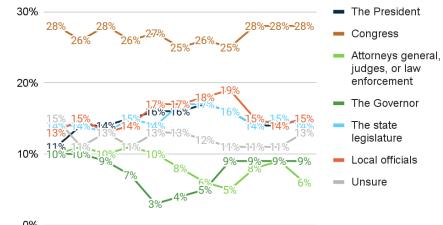




Democrat Chelsea Clark	33.5%	33.0%	36.8%
Third-Party Terpsehore Tore Maras	15.4%	15.9%	17.4%
Undecided	11.7%	10.3%	12.3%
Total	100.0%	100.0%	100.0%

Level of Govt

11. What level of government do you believe has the most impact on your day-to-day life?



	11/3	11/1	10/30
The President	15.0%	14.3%	14.2%
Congress	28.4%	27.8%	27.8%
Attorneys general, judges, or law enforcement	6.1%	8.9%	8.4%
The Governor	8.9%	8.5%	9.4%
The state legislature	14.2%	15.0%	14.0%
Local officials	14.6%	14.2%	15.4%
Unsure	12.9%	11.4%	10.8%
Total	100.0%	100.0%	100.0%

12. And thinking about your views toward politics and government, would you say you are...

	11/3	11/1	10/30
Conservative	43.0%	43.2%	44.5%
Moderate	28.8%	26.4%	21.8%
Liberal	23.4%	28.6%	34.3%
Unsure	4.8%	1.9%	0.0%
Total	100.0%	100.0%	100.0%

# 13. Thinking back, who did you vote for in the 2020 election for President?

	11/3	11/1	10/30
Republican Donald Trump	51.4%	51.4%	51.4%
Democrat Joe Biden	40.2%	40.2%	40.2%
Other	8.4%	8.4%	8.4%
Total	100.0%	100.0%	100.0%



# **Post Stratification Demographics Distribution**

#### Gender 14.

		Male	46.5%
		Female	53.5%
		Total	100.0%
15.	Age		
		18 - 34	14.4%
		35 - 49	22.0%
		50 - 64	28.6%
		65 or older	35.0%
		Total	100.0%
16.	Race		
		White or Caucasian	84.6%
		Black or African American	7.8%
		Hispanic or Latino	0.7%
		Asian or Pacific Islander	0.7%
		Other	6.3%
		Total	100.0%
17.	Education		
		No degree	69.9%
		At least College	30.1%
		-	100.0%
18.	Religion		
		Mainline Protestant	19.8%
		Evangelical or Born-Again Protestant	
		Catholic	16.1%
		Other	37.8%
		Total	100.0%

# **METHODOLOGY**

Statewide training data collection was conducted November 1 – 3, 2022, with 1498 likely general election voters. Known registered voters were interviewed via online panel, IVR, and SMS. These estimates were created by applying multilevel regression with poststratification for modeling.

## **ABOUT THE FIRM**

Cygnal is an award-winning international polling, public opinion, and predictive analytics firm that pioneered multi-mode polling, text-to-web collection, and emotive analysis. Cygnal consistently ranks as the most accurate firm, and clients rely on Cygnal's ability to create intelligence for action. Its team members have worked in 48 states and multiple countries on more than 2,700 corporate, public affairs, and political campaigns.

