



Survey of Likely General Election Voters Florida Statewide

November 13 – 15, 2023 | n=800 | ±3.41%



- The political environment in Florida favors Republicans as the generic Congressional ballot stands at R+6, and voters are slightly optimistic about the direction of the state (48% right direction; 44% wrong track).
 - On the generic ballot, the **Republican has notable leads** among women without a college degree, Hispanic voters, and outside of South Florida.
 - NPAs (about 1-in-5 voters) and suburban residents lean for the Democrat.
- The top priority for Congress is **inflation and economy** (26%), followed by **illegal immigration** (18%), **gun control** (14%), and **national security** (11%).
 - Republicans and white voters are split on inflation and illegal immigration, while Democrats place most emphasis on gun control. Hispanic voters care most about inflation.
 - Both men and women under 55 are **distinctly most concerned with inflation**, and those over 55 are much more diverse in their top issues, with **illegal immigration** standing out among both genders.
- Regarding the economy in Florida, voters are mostly optimistic about the direction it is headed (48% right direction; 45% wrong track), but in a significant contrast, over 9-in-10 voters believe the cost of living has increased a lot over the past two years and 59% believe their personal finances have gotten worse compared to one year ago (31% say their finances have stayed the same).
 - In a similarly negative sentiment, three-quarters of voters believe that homeowners' insurance rates have increased over the past few years, and nearly all voters (91%) are concerned with current homeowners' insurance rates in Florida.



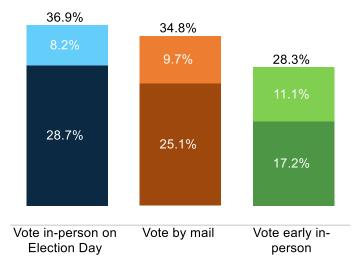
- **President Biden** (-24 net fav) is far more unfavorable than Donald Trump (-10 net fav), as Trump is net favorable among men without a degree, rural residents, and white voters. Both have remarkably similar images among NPAs (nearly 2:1 unfavorable).
 - Governor DeSantis (-3 net fav) has a slightly more favorable image than Trump across the electorate, while Lieutenant Governor Nunez (+1 net fav) is completely unknown to nearly a majority of voters.
 - Marco Rubio (-4 net fav) is more favorable than Rick Scott (-16 net fav) as Scott is more unfavorable among each group, especially Republicans.
 - Republicans in the State Legislature (+1 net fav) are more favorable than Democrats in the State Legislature (-6 net fav). Hispanic voters find Republicans slightly favorable and Democrats unfavorable, and NPAs find both parties slightly unfavorable.
- In a Presidential matchup between Trump and Biden, Trump leads 48% to 43% with 9% undecided. Trump leads among Hispanic voters and outside of South Florida, while NPAs lean for Biden. College-educated men and women 55+ are split.
 - In a matchup between **DeSantis and Biden**, **DeSantis leads 46% to 43%**, with 11% undecided as Trump's former leads shrink across the electorate, but college-educated men flip from split to R+4.
 - In a matchup between Biden and any Republican other than Trump, the Republican leads 45% to 37%, with 18% undecided. NPAs support the Republican R+12 as they markedly prefer a Republican outside of Trump or DeSantis.
 - In a matchup between Trump (44%), Biden (37%), and RFK, Jr. (11%), Trump's lead over Biden increases as Biden loses support from key groups to RFK, Jr. Most of RFK, Jr.'s support comes from women under 55, college-educated women, NPAs, and urban residents.

- There is resounding support for recreational marijuana legalization (57% support), including from Republicans (44% support; 39% oppose), and even stronger support for Florida's three-day mandatory waiting period to buy a firearm (80% support).
 - Republicans overwhelmingly support the mandatory waiting period (60% strongly support).
- Homelessness is seen as a minor problem for a plurality of voters (38%), particularly those in Orlando and Tampa. It is either a major problem (35%) or a crisis (15%) in North Florida and urban residents across the state. Interestingly, women see it as much more of a problem than men.
- 41% support expanding parole opportunities for Florida inmates, and 29% oppose it. Most support comes from the most liberal-leaning groups, while opposition resides strongest among the most conservative groups.
 - With the frame of a recent damning audit of private prisons, a majority support eliminating private prisons—Republicans lean support +11.
- 46% support Governor DeSantis' decision to disband campus groups with ties to the national Students for Justice in Palestine organization, and 37% oppose it. The contentious issue is most clearly defined along party lines as Republicans most support and Democrats most oppose, but opposition reveals itself most-notably among younger and college-educated women.
- A law that would protect historical monuments and memorials, including some for soldiers who fought for the Confederate States of America, gets support from 6-in-10 voters as only Democrats oppose the law (53% oppose; 28% support).
- The law that bans children's books that are deemed sexually explicit from schools in the state garners support from a majority of voters, while 44% oppose it. Support is consistent among most groups, while opposition is strongest among younger and college-educated women, NPAs, Democrats, and urban residents.

- Regarding the top three biggest threats to the agricultural industry, there are distinct four ones that stand out: rising inflation, cost of labor and/or operating costs (39%), overdevelopment onto farming and agricultural land (32%), destruction from climate change (26%), and labor shortage (22%).
 - Voters without a degree, those in North Florida, Republicans, and rural residents are most concerned with inflation and other costs. NPAs place most emphasis on overdevelopment, and Democrats are most concerned with climate change and labor shortage.
- Machine learning generated four segmentation analysis groups:
 - Low Information Voters (14%) are generally Republicans who find Trump more favorable than DeSantis and support Trump on each ballot. They are the lowest propensity voter group.
 - Anti-Trump / GOP (7%) are moderate Republicans who support DeSantis. They are the highest-educated and highest-income group.
 - **GOP Base** (36%) finds Trump favorable and shows him the most support on the ballots. They are the least-educated, oldest, and most religious group.
 - **Dem Base** (43%) is the most female-leaning group that lives mostly in suburban communities and is mostly located in South Florida.



Vote Method

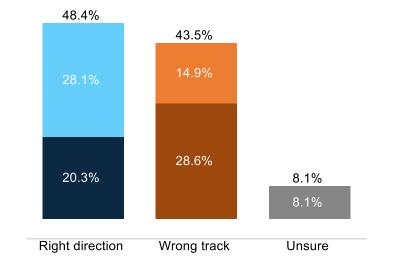


	25	ى مەربى مەربى	×N	0 1 50	× cò	1 1 1 1 1 1 1 1 1 1 1 1 1 1 1 1 1 1 1	C01 40		, cha	do DMA	2 DMA	FL COUNT	LI- COR	olican NPA	Dern	ocrat	n cma	TOWN	itoan ura	A white	3	anicothe	Race	9,20
Definitely vote	× 75%	``		``											•	-	-	-			`	69%	~~ 73%	∽` 70%
Probably vote	25%	29%	33%	29%	28%	33%	29%	26%	22%	32%	35%	28%	28%	27%	31%	31%	29%	29%	27%	29%	26%	31%	27%	30%
Vote in-person on Election Day	42%	30%	38%	40%	35%	41%	34%	37%	35%	35%	46%	35%	45%	45%	22%	37%	36%	36%	42%	39%	38%	22%	51%	21%
Vote absentee by mail	26%	43%	29%	37%	36%	32%	37%	34%	34%	41%	23%	37%	26%	32%	47%	37%	33%	36%	29%	34%	33%	41%	20%	50%
Vote early in-person	32%	27%	33%	23%	29%	27%	29%	30%	31%	24%	32%	28%	29%	23%	31%	25%	31%	28%	29%	27%	28%	37%	29%	29%
Definitely vote in-person on Election Day	34%	25%	27%	30%	29%	28%	28%	29%	30%	26%	32%	28%	36%	37%	15%	27%	29%	27%	38%	31%	30%	15%	41%	14%
Probably vote in-person on Election Day	8%	5%	11%	10%	6%	13%	6%	7%	5%	9%	14%	6%	9%	8%	8%	11%	7%	9%	4%	8%	8%	7%	9%	6%
Definitely vote by mail	21%	30%	20%	28%	26%	23%	26%	25%	26%	30%	14%	27%	20%	23%	33%	25%	26%	26%	20%	24%	25%	30%	15%	36%
Probably vote by mail	6%	13%	9%	9%	10%	9%	11%	9%	8%	11%	9%	10%	6%	9%	14%	12%	7%	10%	10%	10%	9%	11%	5%	14%
Definitely vote early in-person	20%	16%	20%	13%	17%	16%	17%	20%	22%	12%	19%	17%	16%	14%	21%	17%	16%	18%	16%	15%	19%	24%	16%	19%
Probably vote early in-person	12%	11%	12%	10%	12%	11%	12%	10%	9%	12%	13%	11%	13%	10%	10%	8%	14%	10%	13%	11%	9%	13%	13%	10%

How do you plan to vote in the November 2024 general election for President, U.S. Congress, and U.S. Senate?



State Direction

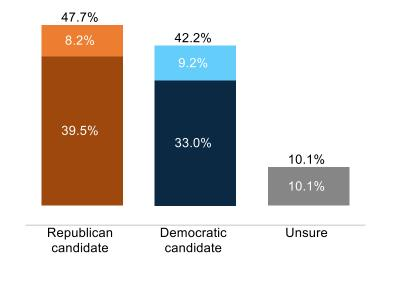


	4 L5	° < 60	NE	10 N 10	× ~ ~ ~ ~ ~ ~ ~ ~ ~ ~ ~ ~ ~ ~ ~ ~ ~ ~ ~	1 4 M	C01 F 40	رم م	Orlan	do DMA	a DMA North	FL SOUTH	the Rep	plican NPA	Derni	urbar	Small	FONT	iban Rura	white	e Hisp	anic other	Race	Piden 2
Right direction	43%	47%	48%	56%	49%	53%	47%	42%	50%	50%	56%	43%	82%	35%	16%	39%	57%	45%	57%	56%	45%	21%	81%	12%
Wrong track	51%	43%	45%	35%	41%	39%	42%	52%	43%	45%	33%	48%	13%	50%	77%	51%	32%	48%	36%	37%	46%	69%	12%	80%
Definitely the right direction	14%	18%	23%	27%	26%	25%	18%	13%	19%	21%	29%	16%	37%	14%	7%	12%	26%	20%	22%	23%	21%	12%	35%	5%
Mostly the right direction	29%	29%	24%	29%	24%	28%	29%	28%	31%	29%	26%	27%	45%	21%	10%	27%	31%	25%	35%	33%	25%	9%	46%	8%
Mostly the wrong track	12%	15%	19%	14%	17%	16%	12%	16%	12%	18%	14%	15%	7%	21%	22%	17%	11%	16%	15%	12%	17%	25%	6%	25%
Definitely the wrong track	39%	28%	27%	21%	25%	23%	30%	36%	30%	27%	19%	33%	6%	30%	55%	34%	21%	32%	21%	25%	29%	44%	6%	55%
Unsure	6%	10%	7%	9%	9%	7%	10%	6%	8%	5%	11%	9%	5%	15%	7%	10%	11%	6%	7%	7%	8%	11%	7%	8%

Generally speaking, would you say things in Florida are headed in the right direction or off on the wrong track?



Generic Ballot



							6	6		ODMA	OWA	\sim	$\langle \rangle$	lican		1ª		KONIT	~ar			Š	0.3Ce	·2° ·2°
	4 25	6 6 6	× h	0 N 55	× n	h h) ~ ~ ~ ~ ~ ~ ~ ~ ~ ~ ~ ~ ~ ~ ~ ~ ~ ~ ~	ن ج دہ	Oflar	io- Tam	2° 4011	South	Red	D. NPA	Dern	UIDa	in smal	Subl	IL PING	N NIT	e Hisp	ar. othe	Thur	R ²⁰ Biden 20
Republican candidate	39%	46%	48%	58%	47%	57%	50%	35%	47%	51%	51%	44%	90%	38%	4%	40%	58%	42%	60%	57%	47%	10%	89%	3%
Democratic candidate	51%	45%	37%	35%	40%	33%	43%	53%	43%	38%	36%	47%	3%	44%	89%	50%	31%	47%	32%	34%	44%	78%	2%	90%
Definitely the Republican candidate	33%	39%	34%	50%	39%	45%	45%	28%	35%	42%	43%	38%	79%	25%	2%	30%	50%	35%	49%	49%	39%	5%	77%	0%
Probably the Republican candidate	6%	6%	14%	8%	8%	12%	6%	7%	12%	9%	8%	5%	10%	13%	2%	10%	8%	7%	11%	8%	8%	5%	12%	3%
Probably the Democratic candidate	10%	8%	12%	7%	13%	8%	7%	10%	11%	6%	8%	11%	1%	19%	13%	9%	4%	12%	8%	7%	13%	16%	1%	18%
Definitely the Democratic candidate	41%	37%	24%	28%	27%	26%	36%	43%	33%	32%	27%	37%	2%	25%	76%	41%	27%	35%	25%	27%	31%	61%	0%	72%
Unsure	9%	9%	15%	7%	13%	10%	7%	12%	9%	11%	13%	9%	8%	17%	7%	10%	11%	10%	8%	9%	9%	12%	9%	7%

If the election was held today, and you had to make a choice, would you vote for the Republican or Democratic candidate for U.S. Congress?



Image Tests



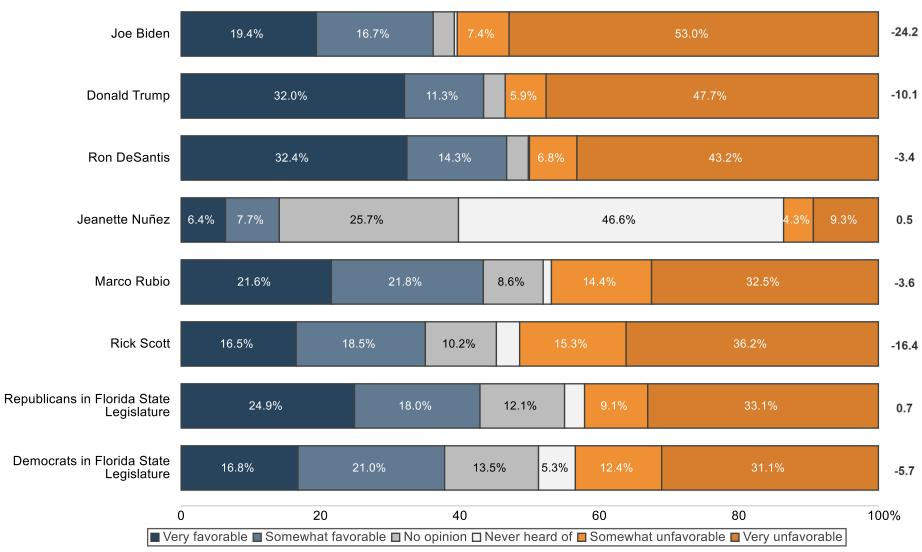




Image Tests Heatmap - Favorable

	4 25	ب م	× M	5 N 55	× n ^{cc}	1 1 N	, ⁴ 40	دم م ب درم	, ous	ndo DMP	North North	South South	the per	Jblican NPA	Den	Urbe	in smal	TONT SUDI	hban Rura	A whit	e Hisp	anic othe	Race	120 120 120
Joe Biden	37%	42%	29%	33%	34%	30%	36%	45%	37%	34%	28%	41%	3%					39%	28%	30%	33%	67%	2%	76%
Donald Trump	37%	44%	44%	48%	37%	52%	47%	33%	44%	47%	45%	40%	80%	34%	5%	37%	50%	39%	54%	50%	46%	12%	82%	3%
Ron DeSantis	40%	47%	46%	53%	46%	52%	49%	38%	48%	46%	54%	43%	85%	40%	7%	42%	56%	41%	55%	56%	40%	11%	87%	4%
Jeanette Nuñez	11%	11%	19%	17%	16%	19%	10%	12%	16%	13%	11%	15%	21%	15%	6%	11%	14%	13%	22%	14%	19%	12%	21%	7%
Marco Rubio	35%	43%	40%	56%	46%	50%	45%	32%	42%	45%	47%	42%	79%	30%	10%	34%	53%	39%	54%	50%	46%	10%	76%	9%
Rick Scott	27%	37%	29%	45%	32%	41%	37%	27%	33%	38%	37%	33%	62%	26%	10%	33%	42%	30%	41%	40%	40%	7%	60%	9%
Republicans in Florida State Legislature	33%	43%	45%	51%	41%	53%	47%	28%	44%	41%	49%	40%	77%	39%	6%	38%	47%	39%	56%	50%	45%	11%	78%	5%
Democrats in Florida State Legislature	44%	40%	30%	35%	37%	30%	38%	47%	34%	34%	31%	46%	9%	38%	74%	42%	29%	43%	29%	32%	40%	62%	9%	71%



Image Tests Heatmap - Unfavorable

	¥ 25	م ج م	M	10 M 10	× ~ ~ ~ ~ ~ ~ ~ ~ ~ ~ ~ ~ ~ ~ ~ ~ ~ ~ ~	N MM	C0) & 40 C0)	ن م ک	oria	ndo DMA	Pa DMA North	South	Aed to	Jblican NPA	Oerr	Urba	n smal	I TONIT	HDan Rura	al surit	e Hist	anicothe	Race	, 20 , 25 Biden 25
Joe Biden	60%	53%	66%	65%	62%	67%	61%	51%	58%	65%	66%	56%	94%	62%	20%	56%	67%	57%	68%	68%	62%	24%	96%	20%
Donald Trump	62%	54%	50%	48%	57%	44%	52%	65%	55%	50%	51%	56%	18%	62%	91%	60%	47%	59%	37%	48%	54%	77%	16%	95%
Ron DeSantis	58%	51%	49%	43%	46%	45%	48%	61%	48%	48%	42%	56%	13%	58%	89%	58%	40%	55%	36%	41%	58%	80%	10%	93%
Jeanette Nuñez	17%	11%	12%	15%	8%	17%	12%	15%	16%	12%	13%	13%	9%	12%	20%	12%	14%	14%	13%	12%	15%	15%	9%	20%
Marco Rubio	54%	48%	44%	41%	44%	42%	46%	56%	46%	45%	41%	51%	12%	56%	83%	52%	40%	52%	33%	39%	50%	77%	13%	85%
Rick Scott	57%	51%	52%	46%	53%	47%	50%	57%	51%	50%	47%	55%	25%	57%	79%	52%	44%	57%	45%	47%	48%	77%	25%	81%
Republicans in Florida State Legislature	55%	40%	39%	35%	40%	35%	41%	54%	44%	39%	36%	46%	8%	45%	81%	49%	33%	48%	27%	36%	42%	70%	6%	82%
Democrats in Florida State Legislature	39%	39%	46%	51%	39%	54%	44%	33%	45%	46%	49%	38%	69%	44%	13%	39%	51%	39%	51%	50%	44%	16%	71%	14%



Image: Joe Biden

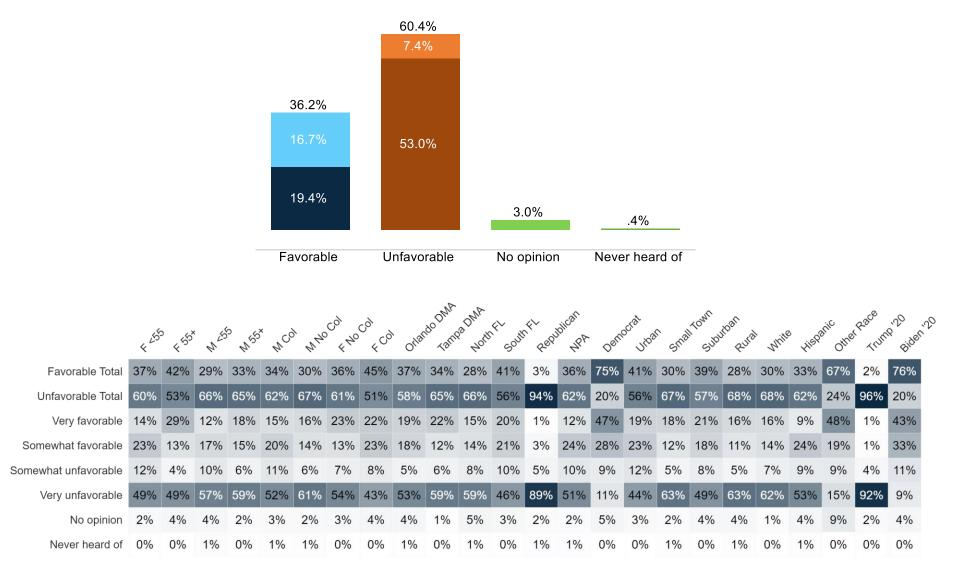




Image: Donald Trump

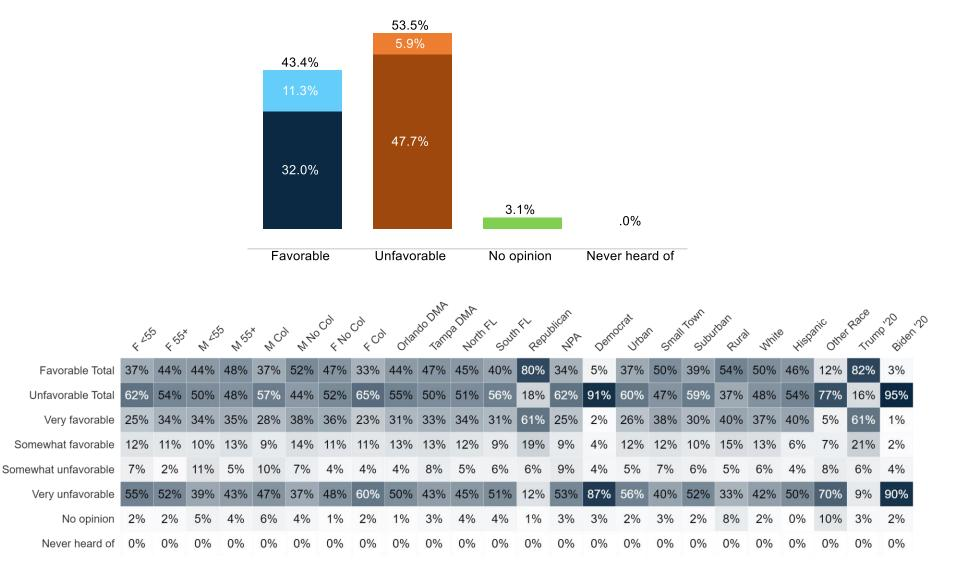
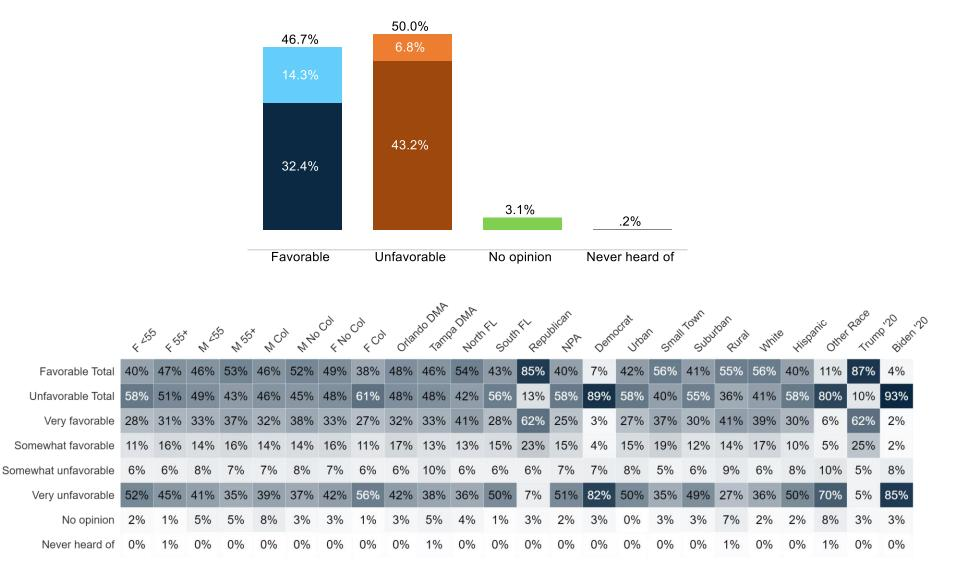




Image: Ron DeSantis





Do you have a favorable or unfavorable opinion of Ron DeSantis?

Image: Jeanette Nuñez

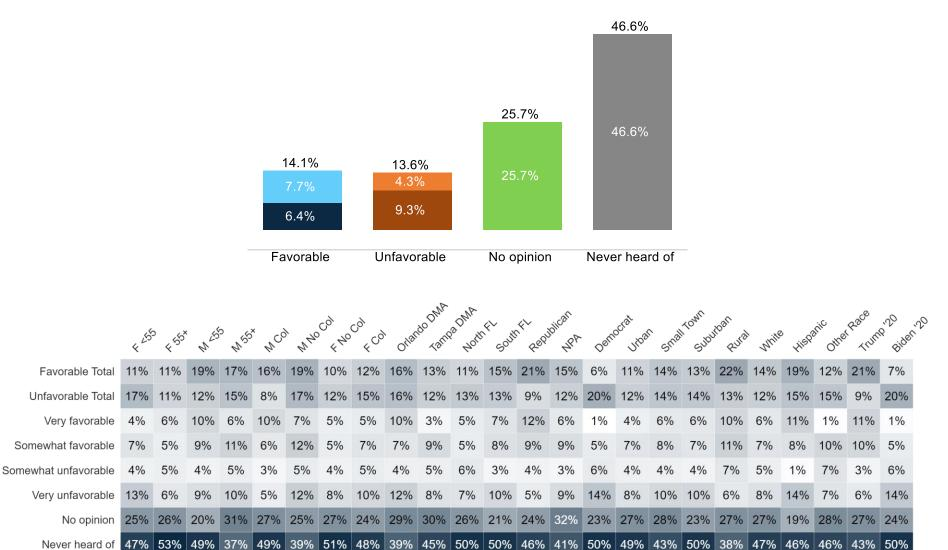
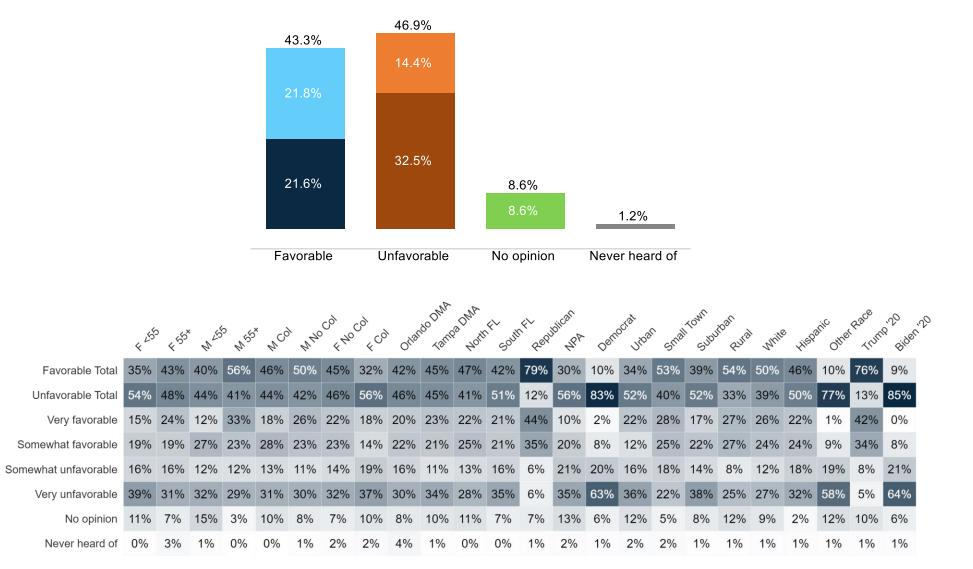




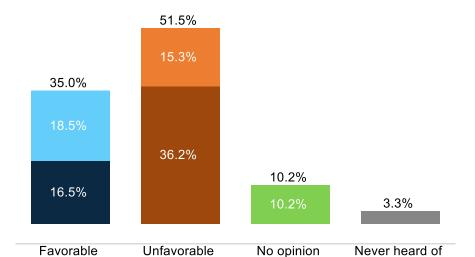
Image: Marco Rubio





Do you have a favorable or unfavorable opinion of Marco Rubio?

Image: Rick Scott

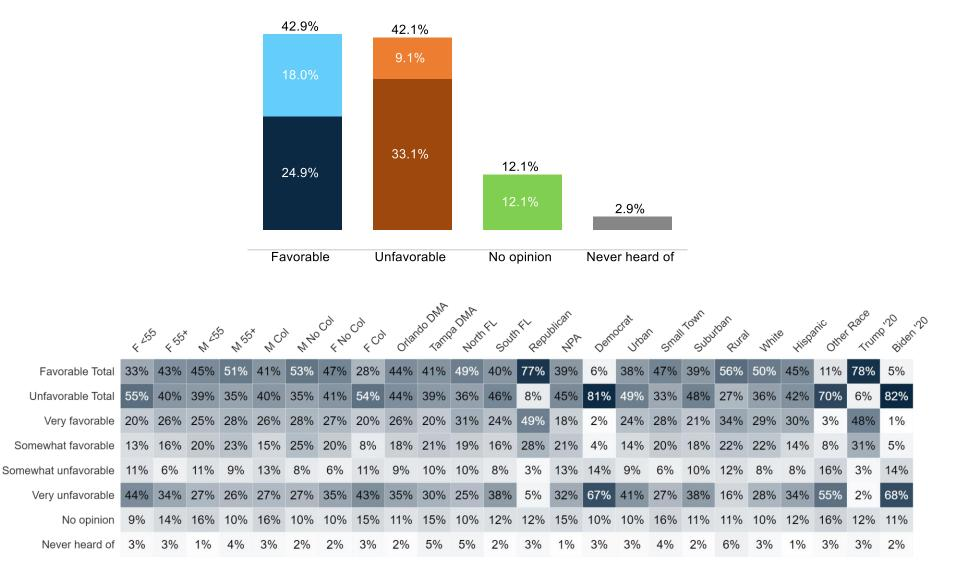


	25	৾৾৻৽৽৾	· 15	o 100	× vcò	, ¹	CO1 10	^{رم)} رم	otiar	do DMA	a DMA	FL COUNT	the gent	plican	Oem	ocrat upar	. cmal	TOWN	iban ura	Nhite	, HISP?	nic other	Race	6 ²⁰ 8iden 20
Favorable Total	(2		e			2					26%		(9	1	_			60%	
Unfavorable Total	57%	51%	52%	46%	53%	47%	50%	57%	51%	50%	47%	55%	25%	57%	79%	52%	44%	57%	45%	47%	48%	77%	25%	81%
Very favorable	7%	16%	13%	28%	21%	22%	15%	10%	17%	15%	18%	16%	33%	10%	2%	14%	20%	13%	24%	19%	16%	4%	32%	1%
Somewhat favorable	20%	20%	15%	18%	12%	19%	22%	17%	16%	23%	19%	17%	29%	17%	9%	19%	22%	17%	17%	20%	24%	3%	28%	8%
Somewhat unfavorable	16%	14%	16%	16%	20%	14%	13%	17%	14%	16%	12%	17%	13%	18%	15%	15%	19%	15%	10%	16%	12%	17%	14%	17%
Very unfavorable	41%	37%	36%	30%	33%	33%	37%	41%	37%	34%	35%	38%	11%	39%	64%	37%	25%	42%	35%	31%	36%	60%	11%	64%
No opinion	11%	10%	17%	5%	11%	10%	8%	12%	11%	9%	13%	9%	11%	15%	6%	12%	11%	10%	9%	10%	10%	11%	12%	7%
Never heard of	5%	3%	2%	4%	4%	2%	5%	3%	5%	3%	3%	2%	3%	2%	4%	3%	3%	3%	5%	3%	2%	5%	3%	3%



Do you have a favorable or unfavorable opinion of Rick Scott?

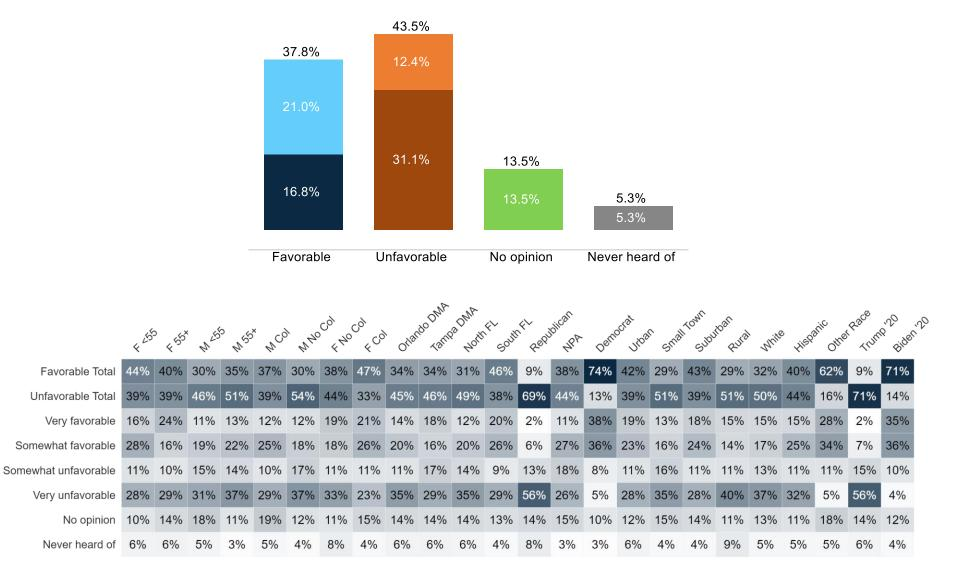
Image: Republicans in Florida State Legislature



Do you have a favorable or unfavorable opinion of Republicans in Florida State Legislature?



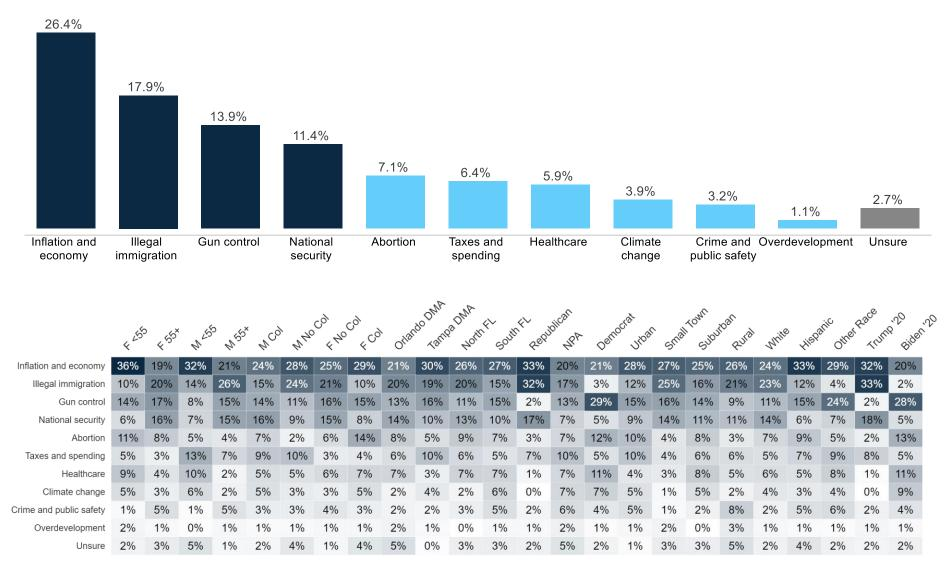
Image: Democrats in Florida State Legislature



Do you have a favorable or unfavorable opinion of Democrats in Florida State Legislature?

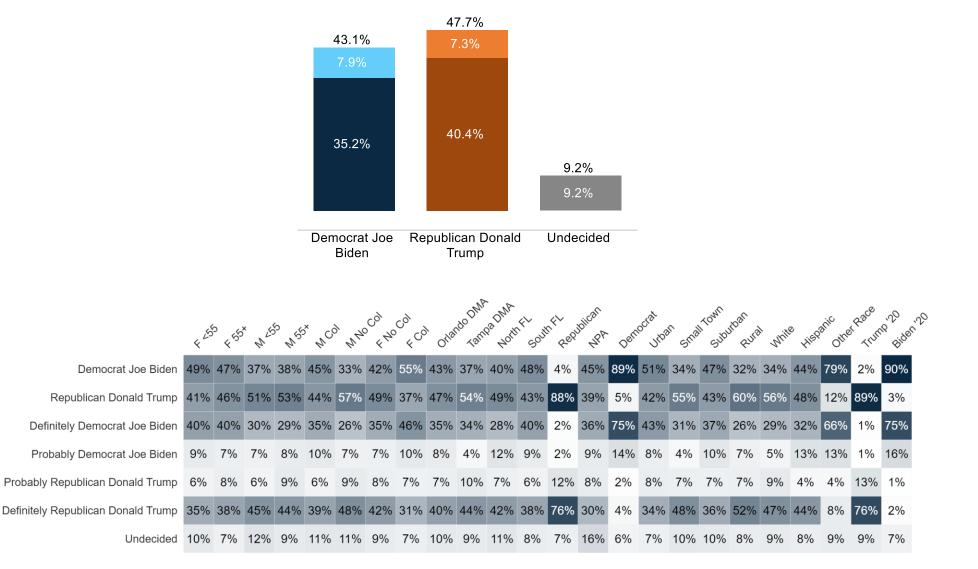


Top Priority





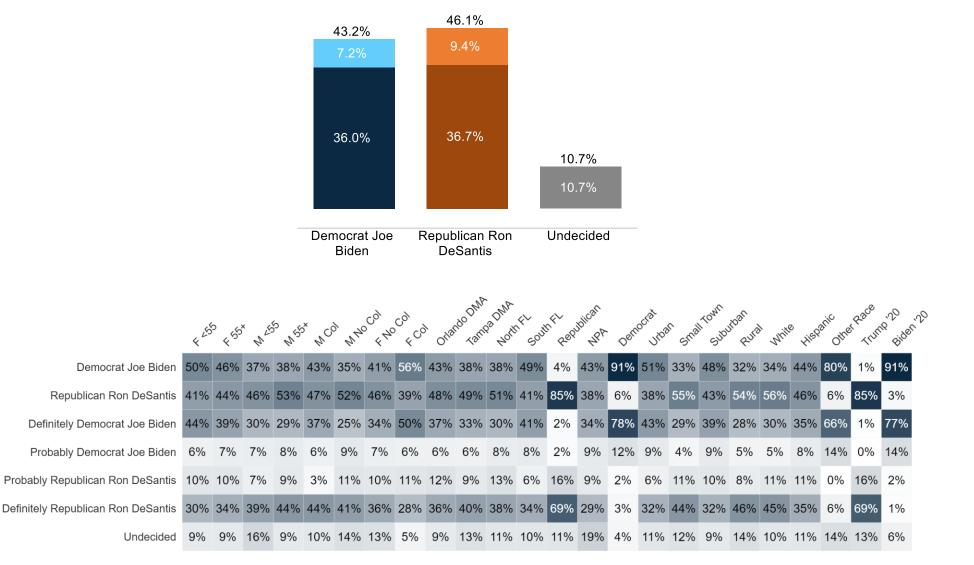
Biden v Trump



If the 2024 general election for President was held today, and you had to make a choice based on these options, who would you vote for?

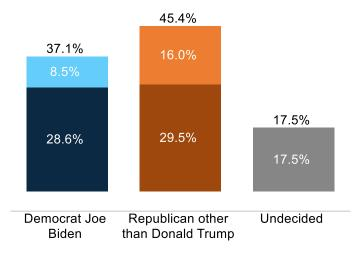


Biden v DeSantis





Biden v Non-Trump R

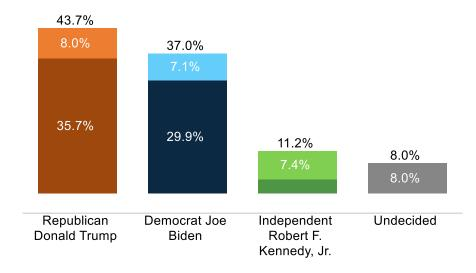


	4	بې د د د د د د د د د د د د د د د د د د د	N	50 M 15	DX NO	01 M M	2 CO 4 40		oriat	ndo DMP	Pa DMA North	nFL South	Red Per	Jblican NPA	Den	Urba	in smal	TOWN	uban Pura	A whit	e Hist	anic othe	Race	piden 29
Democrat Joe Biden	39%	42%	33%	32%	34%	32%	36%	47%	35%	36%	35%	41%	1%	34%	83%	41%	29%	42%	28%	30%	30%	78%	1%	80%
A Republican other than Donald Trump	44%	40%	49%	51%	52%	49%	44%	38%	47%	44%	49%	44%	74%	46%	11%	49%	57%	38%	45%	52%	50%	9%	75%	12%
Definitely Democrat Joe Biden	31%	32%	26%	24%	27%	24%	27%	37%	25%	29%	26%	32%	1%	23%	66%	32%	24%	32%	20%	22%	24%	61%	0%	62%
Probably Democrat Joe Biden	8%	10%	7%	8%	8%	8%	9%	10%	9%	7%	9%	9%	0%	12%	17%	9%	5%	10%	8%	8%	6%	16%	0%	18%
Probably a Republican other than Donald Trump	20%	11%	18%	17%	14%	19%	15%	15%	19%	19%	14%	13%	23%	20%	5%	18%	20%	12%	19%	17%	19%	6%	22%	9%
Definitely a Republican other than Donald Trump	24%	29%	32%	34%	37%	30%	29%	23%	28%	25%	35%	31%	51%	26%	6%	31%	37%	26%	26%	35%	31%	3%	53%	3%
Undecided	17%	18%	18%	17%	14%	19%	20%	15%	19%	20%	16%	16%	25%	20%	6%	10%	14%	20%	27%	18%	20%	13%	24%	7%

If the 2024 general election for President was held today, and you had to make a choice based on these options, who would you vote for?



Biden v Trump v Kennedy



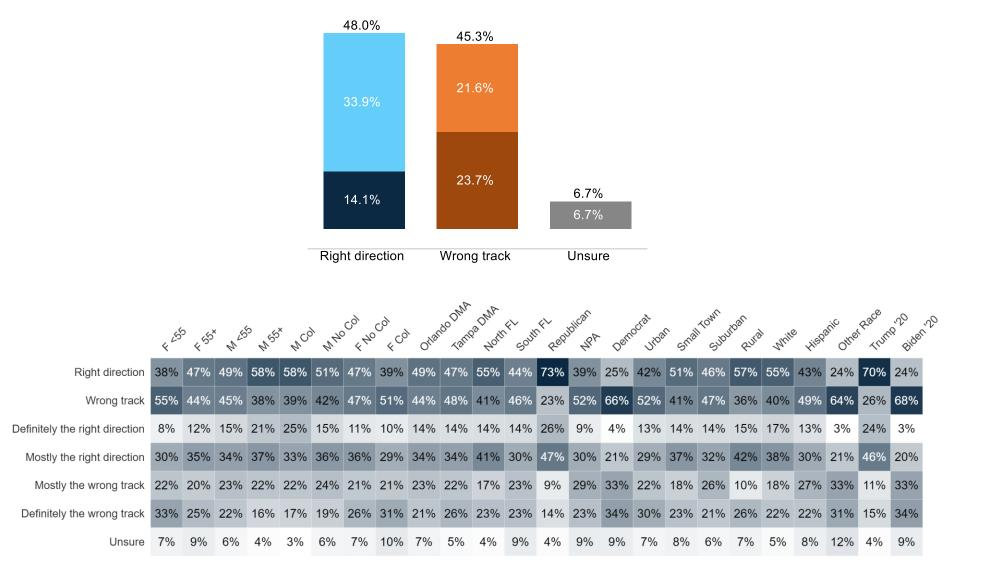
				,			(à	0		"OUN	OWN		$\langle \rangle$	lican		and and		LONL	Sal			š	23Ce	·2º .2º
	4 25	, , , , , , , , , , , , , , , , , , ,	N	S N S	× ~ ~ ~ ~ ~ ~ ~ ~ ~ ~ ~ ~ ~ ~ ~ ~ ~ ~ ~	N 14) ^{\$} ^{\$}	نې مې پې	oriat	no ram	20 401	n' sout	r. beb	JD. NPA	Derr	OU UKD2	in sma	Il SUDI	IL PINS	A WIT	e Hisp	all othe	TUN	hP Biden 20
Republican Donald Trump	34%	43%	48%	50%	43%	53%	46%	30%	44%	48%	45%	40%	83%	35%	3%	36%	52%	39%	55%	51%	45%	12%	83%	1%
Democrat Joe Biden	40%	42%	31%	34%	37%	30%	37%	46%	35%	34%	35%	41%	2%	37%	79%	39%	30%	43%	24%	31%	33%	72%	2%	79%
Independent Robert F. Kennedy, Jr.	19%	10%	10%	7%	10%	7%	11%	18%	11%	13%	10%	11%	7%	17%	12%	20%	8%	8%	17%	10%	14%	10%	7%	15%
Definitely Republican Donald Trump	26%	37%	38%	42%	33%	44%	39%	24%	36%	39%	36%	33%	71%	25%	1%	30%	43%	32%	45%	42%	39%	6%	69%	0%
Probably Republican Donald Trump	8%	6%	10%	8%	10%	9%	8%	6%	8%	8%	9%	8%	12%	10%	2%	6%	9%	8%	10%	9%	6%	5%	14%	1%
Definitely Democrat Joe Biden	30%	36%	25%	27%	29%	24%	30%	37%	27%	28%	28%	34%	1%	27%	67%	33%	26%	33%	21%	24%	28%	62%	0%	65%
Probably Democrat Joe Biden	10%	6%	6%	7%	8%	6%	7%	8%	8%	6%	7%	7%	2%	10%	12%	6%	5%	10%	4%	7%	6%	10%	1%	14%
Definitely Independent Robert F. Kennedy, Jr.	7%	3%	3%	3%	4%	3%	3%	6%	4%	3%	6%	3%	2%	6%	4%	5%	3%	3%	7%	4%	2%	5%	2%	4%
Probably Independent Robert F. Kennedy, Jr.	13%	7%	6%	4%	7%	4%	8%	11%	7%	9%	4%	8%	5%	11%	8%	15%	5%	5%	10%	6%	12%	5%	4%	10%
Undecided	7%	6%	11%	9%	10%	10%	6%	7%	10%	6%	10%	8%	8%	11%	6%	5%	9%	10%	4%	8%	8%	7%	9%	5%

A. M.



~

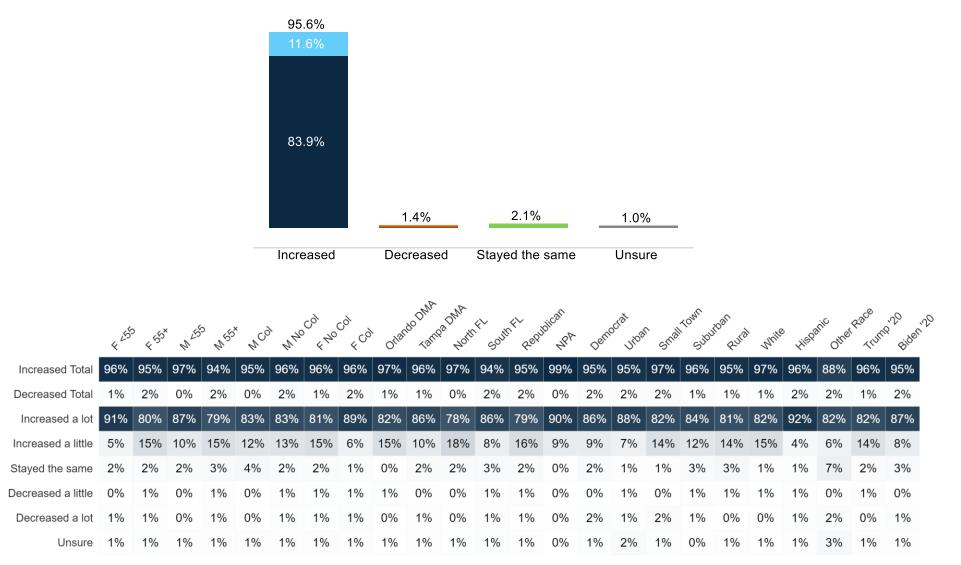
Economy Direction



Generally speaking, do you think the economy in Florida is headed in the right direction or off on the wrong track?



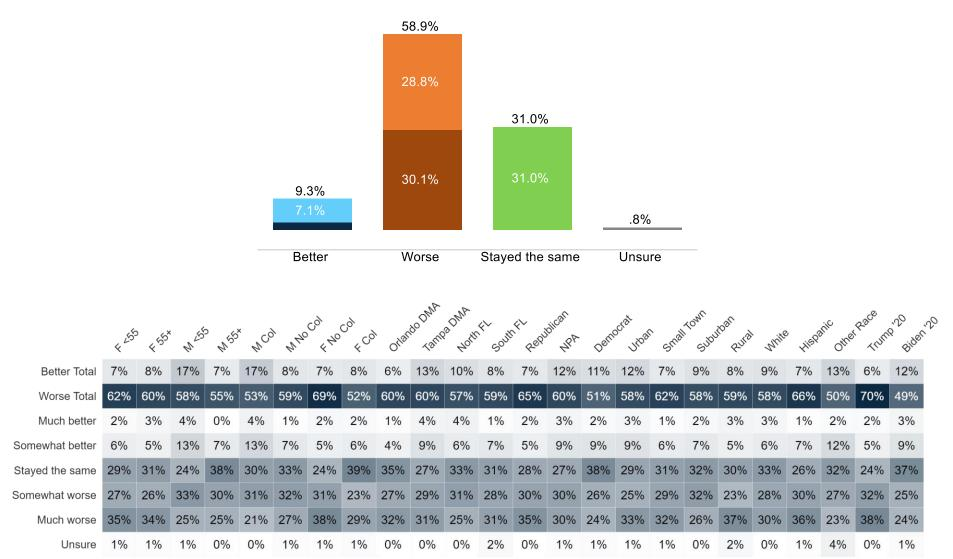
Cost of Living



Generally speaking, do you think the cost of living in Florida has increased, decreased, or stayed the same over the past two years?



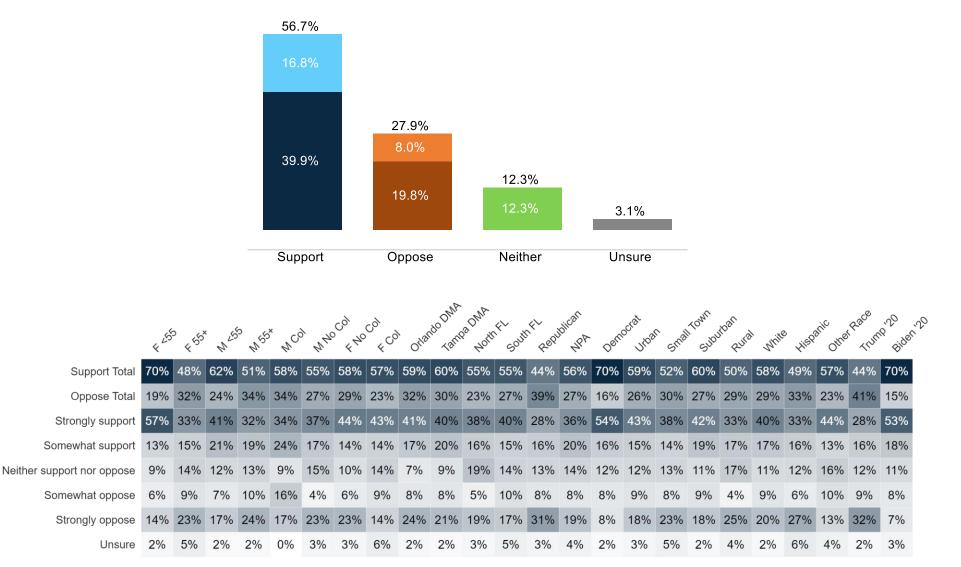
Personal Finances



Compared to one year ago, have your personal finances gotten better, worse, or stayed the same?



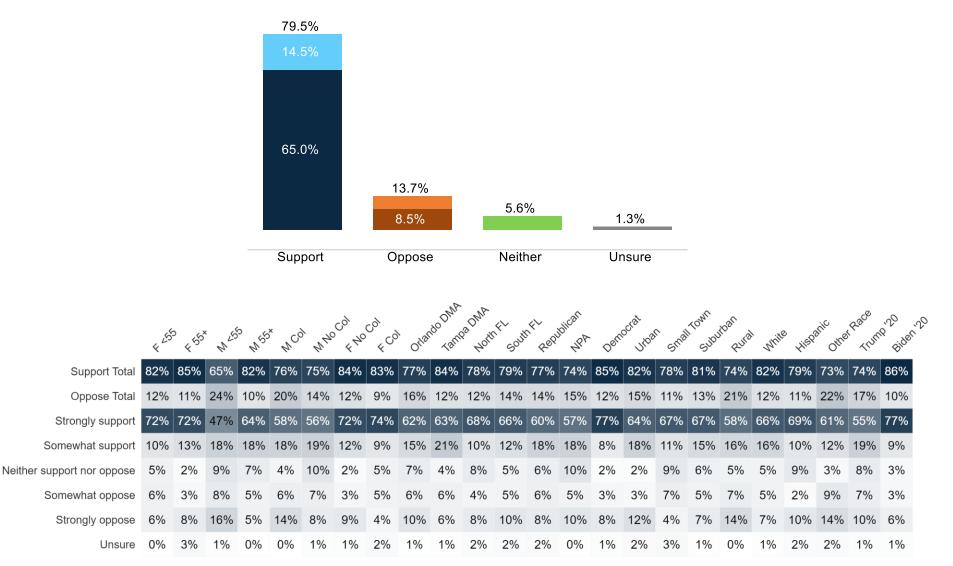
Recreational Marijuana Legalization



The Florida Supreme Court recently listened to arguments about the legalization of adult personal use of marijuana in the state. Do you support or oppose the legalization of recreational marijuana use for adults in Florida?

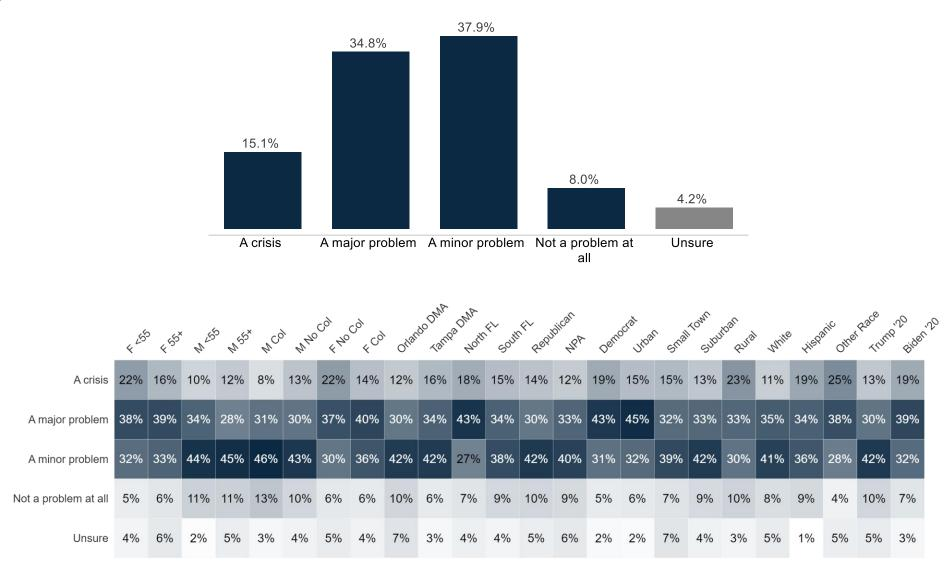


Three-Day Firearm Law





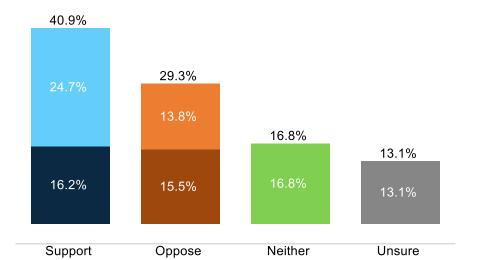
Homelessness Problem



Would you say homelessness in your local areas is a crisis, a major problem, a minor problem, or not a problem at all?



Expanding Parole

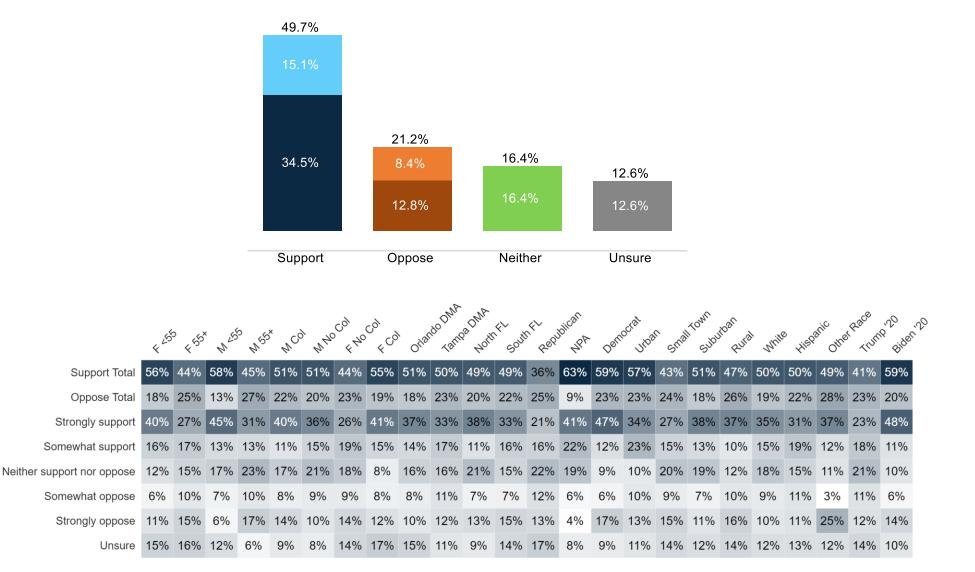


	4 ²⁵	^م ب	N	0 N 50	× n ^{Cc}	N NNC	COI F NO	ن م ب	Orlan	do DMA	a DMA North	FL SOUTH	AP Repl	olican NPA	Derni	urbar	in small	TOWN	iban Rura	. whit	s Hisp	unic other	Race Trum	Piden
Support Total	44%	37%	50%	35%	50%	37%	36%	46%	38%	42%	44%	40%	25%	39%	60%	41%	35%	43%	42%	38%	34%	60%	24%	59%
Oppose Total	17%	33%	21%	43%	26%	37%	34%	16%	31%	32%	26%	28%	43%	25%	17%	37%	35%	23%	28%	33%	23%	25%	45%	16%
Strongly support	19%	15%	18%	13%	15%	15%	15%	20%	17%	16%	17%	15%	8%	16%	26%	17%	13%	16%	19%	13%	12%	33%	8%	26%
Somewhat support	25%	22%	32%	22%	34%	22%	21%	26%	21%	25%	27%	25%	17%	23%	34%	24%	22%	27%	23%	25%	22%	28%	17%	33%
Neither support nor oppose	24%	13%	18%	14%	14%	16%	14%	22%	17%	15%	19%	17%	17%	20%	13%	9%	16%	21%	17%	16%	26%	11%	17%	15%
Somewhat oppose	9%	14%	11%	19%	12%	18%	16%	7%	17%	15%	14%	11%	21%	7%	9%	18%	16%	11%	12%	16%	11%	10%	20%	8%
Strongly oppose	8%	19%	10%	24%	14%	19%	18%	9%	14%	17%	12%	17%	22%	18%	8%	19%	19%	12%	17%	17%	12%	14%	25%	7%
Unsure	15%	17%	11%	8%	10%	9%	15%	16%	14%	11%	11%	15%	14%	17%	9%	13%	14%	13%	13%	14%	17%	5%	14%	11%

The state of Florida eliminated parole for most inmates in 1983. Some organizations are expressing interest in expanding parole opportunities for Florida inmates. Do you support or oppose expanding parole opportunities for Florida inmates?



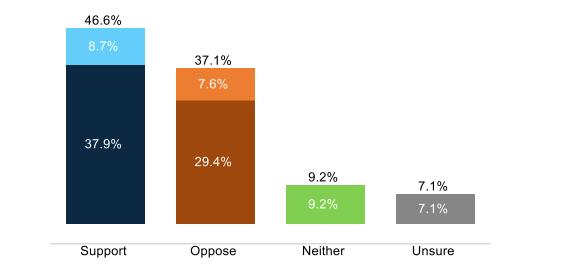
Eliminate Private Prisons



Privately owned and operated prisons began operating nearly 30 years ago in Florida. After a damning audit showed failures in oversight of the private prisons, the state's Department of Corrections has taken over the oversight of seven private prisons. Knowing this, do you support or oppose the elimination of privately owned and operated prisons in Florida?



Disband Pro-Palestine Groups

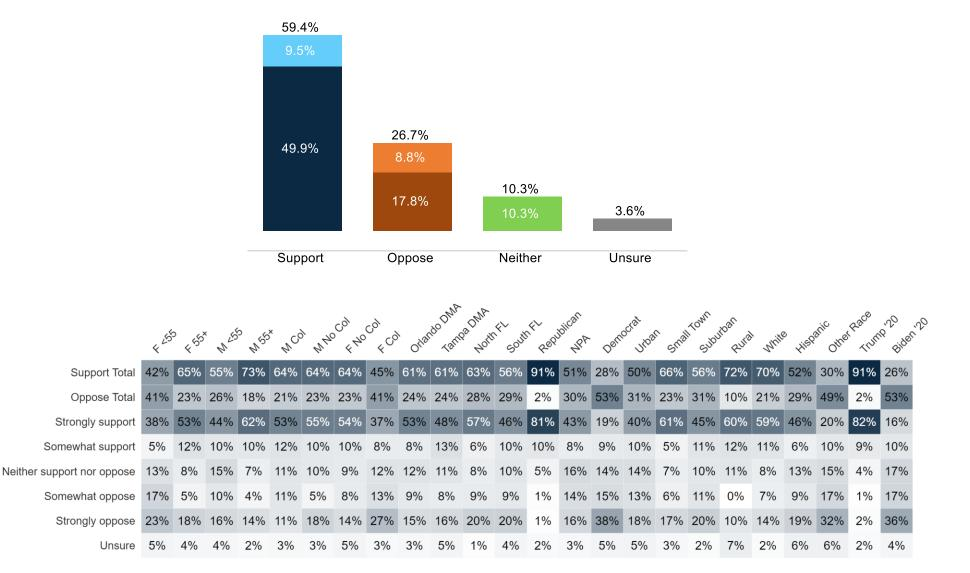


	4 ²⁵⁵	َ م	· 125	0 N 10	× nco	1 1 1 1 1 1 1 1 1 1 1 1 1 1 1 1 1 1 1	C01 + 40	دي م	Orlan	do DMA	Pa DMA North	South South	41- Peol	Jolican NPA	Dem	urbat	in small	TOWN	iban Rura	, white	e Hispi	anic other	Race	Pider
Support Total	35%	46%	46%	59%	55%	52%	48%	33%	48%	47%	49%	45%	82%	35%	12%	43%	53%	42%	55%	55%	46%	13%	79%	12%
Oppose Total	50%	32%	42%	27%	36%	31%	33%	49%	36%	36%	34%	40%	4%	45%	70%	41%	29%	42%	27%	30%	40%	62%	8%	69%
Strongly support	28%	39%	34%	50%	45%	41%	42%	24%	39%	37%	41%	37%	72%	25%	6%	34%	46%	35%	41%	45%	38%	7%	69%	6%
Somewhat support	8%	7%	12%	10%	11%	11%	6%	9%	9%	9%	9%	8%	10%	11%	6%	10%	7%	8%	14%	10%	8%	6%	10%	6%
Neither support nor oppose	7%	11%	7%	11%	6%	11%	10%	9%	7%	9%	14%	9%	5%	15%	12%	10%	9%	9%	10%	9%	9%	13%	6%	12%
Somewhat oppose	8%	8%	6%	8%	7%	7%	7%	9%	4%	9%	10%	7%	1%	14%	10%	9%	5%	9%	5%	7%	10%	7%	4%	12%
Strongly oppose	42%	24%	35%	19%	29%	24%	26%	40%	31%	27%	24%	33%	3%	31%	60%	32%	25%	33%	22%	22%	30%	55%	5%	57%
Unsure	7%	11%	6%	3%	3%	5%	9%	9%	10%	8%	3%	7%	8%	5%	6%	6%	9%	7%	8%	6%	4%	12%	7%	7%

Governor Ron DeSantis recently directed state universities to disband campus groups with ties to the national Students for Justice in Palestine organization, marking the first punishments handed down to colleges here amid the Israel-Hamas war. Do you support or oppose Governor DeSantis' decision to disband campus groups with ties to the national Students for Justice in Palestine organization?



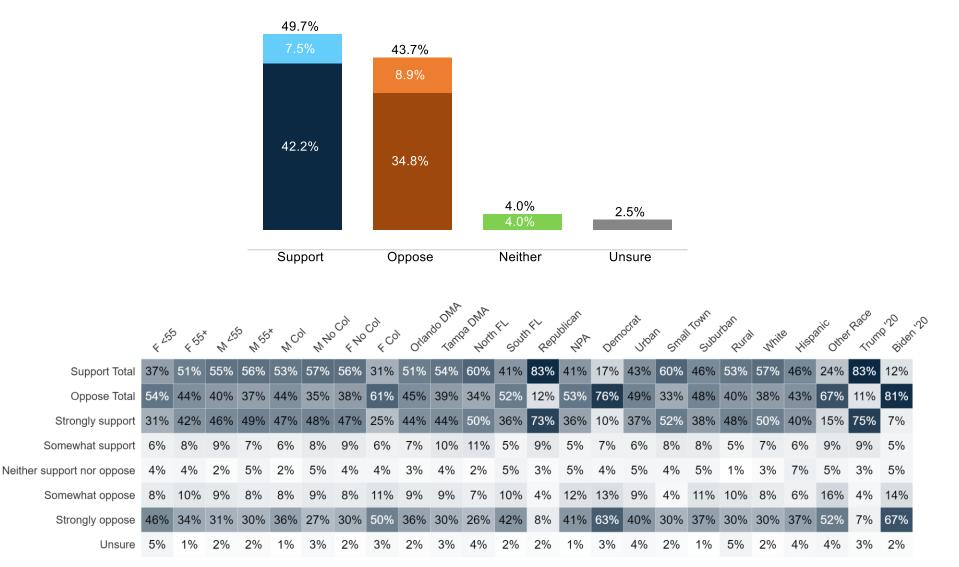
Confederate Statues



Legislation recently filed in the State House would protect historic monuments and memorials, including some for soldiers tho se who fought for the Confederate States of America, against the federal government, and would give the state a wide variety of enforcement powers against local officials who subverted the legislative will. Do you support or oppose a law that would protect historic monuments and memorials, including some for soldiers those who fought for the Confederate States of America?



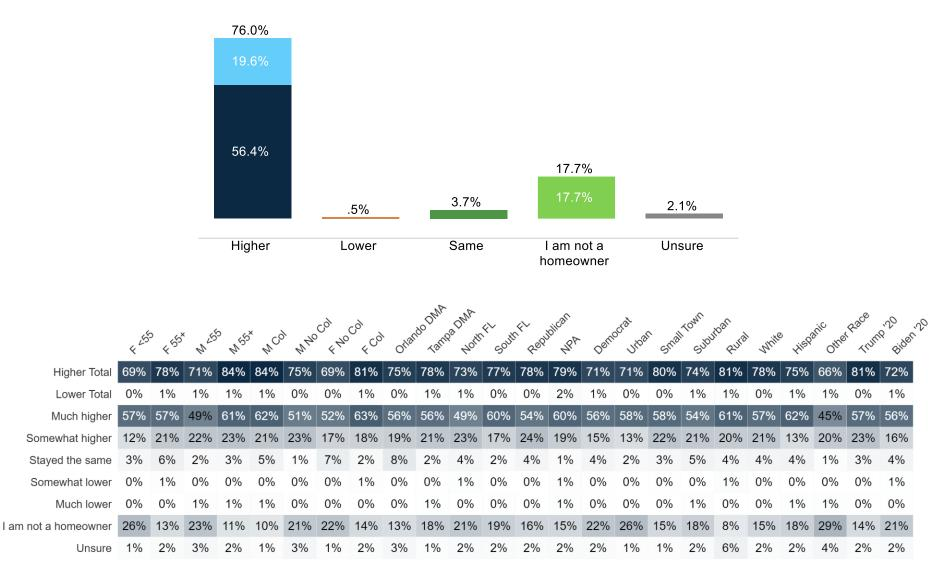
Banning Explicit Children's Books



Earlier this year, a law was passed in Florida that banned certain types of children's books deemed sexually explicit from schools in the state. Do you support or oppose the law that bans children's books that are deemed sexually explicit from schools in the state?



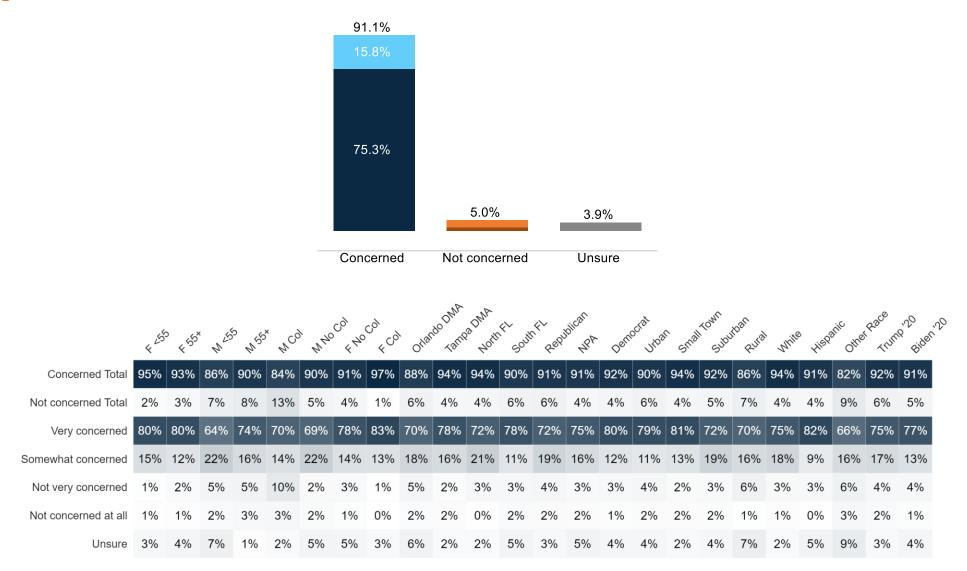
Homeowner's Insurance Rates



Have your homeowner's insurance rates gotten higher, lower, or stayed the same over the past few years? If you are not a homeowner, choose so.



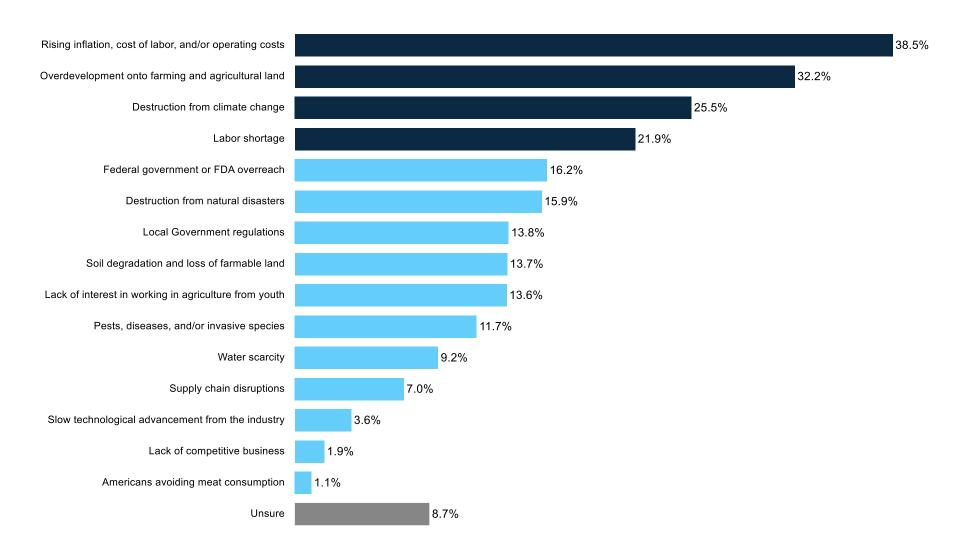
Insurance Rates Concern



For many, homeowner's insurance rates have skyrocketed in Florida, and many companies are leaving the state entirely. How concerned are you with the current homeowner's insurance rates in Florida?.



Agriculture Industry Concern



Florida is known for is known for its agriculture industry, and the industry fuels our state's economy. Which of the following do you believe are the greatest threats to the industry? Select up to three options.



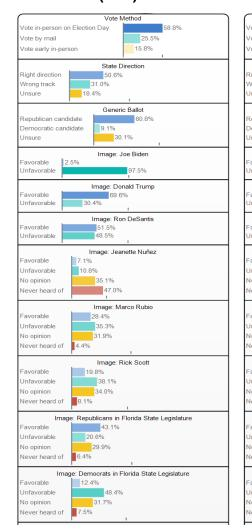
Agriculture Industry Concern

	4 LE	6 6 6	× 14	0 N 55	× NCC	1 1 1 1 1 1 1 1 1 1 1 1 1 1 1 1 1 1 1	C01		N	tdo DMP	Pa DMA North	FL South	nth a	Jolican NPA	Den	urba		TOMA	upan	A Whit	e Hisp	anic	Race Trun	, <u>1</u> 0
				and the second second																				
Rising inflation, cost of labor, and/or operating costs	39%	39%	43%	33%	34%	40%	46%	31%	42%	39%	50%	31%	46%	37%	29%	32%	41%	36%	51%	42%	31%	34%	48%	29%
Overdevelopment onto farming and agricultural land	33%	32%	29%	35%	32%	31%	32%	33%	34%	34%	32%	30%	33%	43%	25%	29%	34%	31%	37%	36%	25%	24%	34%	28%
Destruction from climate change	33%	25%	24%	21%	26%	20%	24%	34%	22%	29%	23%	27%	10%	27%	45%	31%	25%	26%	15%	22%	29%	34%	8%	45%
Labor shortage	23%	20%	21%	23%	26%	21%	17%	28%	24%	17%	21%	24%	13%	23%	32%	21%	19%	25%	17%	18%	30%	30%	13%	32%
Federal government or FDA overreach	15%	12%	20%	20%	14%	23%	14%	11%	19%	16%	22%	12%	25%	15%	5%	10%	17%	15%	27%	18%	14%	7%	27%	4%
Destruction from natural disasters	16%	15%	15%	17%	19%	15%	16%	15%	17%	12%	17%	18%	15%	12%	18%	19%	16%	17%	9%	15%	16%	18%	15%	16%
Local Government regulations	12%	12%	15%	17%	16%	16%	14%	9%	16%	11%	18%	12%	14%	17%	12%	14%	16%	14%	10%	15%	15%	10%	16%	11%
Soil degradation and loss of farmable land	17%	13%	13%	12%	13%	13%	15%	14%	15%	12%	18%	12%	13%	14%	14%	15%	16%	12%	13%	14%	10%	15%	12%	16%
Lack of interest in working in agriculture from youth	9%	16%	14%	16%	13%	16%	14%	12%	12%	12%	18%	14%	14%	13%	13%	12%	14%	11%	23%	13%	17%	15%	14%	12%
Pests, diseases, and/or invasive species	12%	9%	13%	14%	12%	15%	9%	12%	13%	13%	12%	10%	13%	13%	10%	11%	13%	11%	11%	11%	13%	8%	14%	10%
Water scarcity	9%	12%	6%	9%	6%	9%	8%	14%	11%	12%	7%	8%	9%	8%	10%	9%	8%	9%	10%	10%	6%	6%	9%	10%
Supply chain disruptions	5%	8%	10%	5%	8%	6%	8%	6%	7%	6%	10%	7%	9%	6%	6%	5%	8%	7%	7%	7%	7%	8%	9%	5%
Slow technological advancement from the industry	1%	3%	5%	5%	10%	2%	3%	2%	2%	6%	4%	3%	2%	2%	6%	2%	2%	5%	6%	3%	5%	4%	3%	5%
Lack of competitive business	1%	1%	3%	2%	0%	4%	2%	1%	5%	1%	2%	1%	1%	1%	3%	1%	2%	2%	1%	2%	2%	3%	1%	3%
Americans avoiding meat consumption	0%	2%	1%	1%	2%	1%	1%	1%	1%	0%	3%	1%	1%	1%	1%	1%	0%	1%	4%	1%	1%	2%	1%	1%
Unsure	11%	11%	7%	4%	5%	5%	10%	12%	6%	12%	2%	11%	10%	6%	9%	10%	8%	8%	8%	7%	10%	14%	9%	9%

Florida is known for is known for its agriculture industry, and the industry fuels our state's economy. Which of the following do you believe are the greatest threats to the industry? Select up to three options.



Low Information Voters (14%)



Anti Trump/GOP (7%)

Vote Method /ote in-person on Election Day 36.2% /ote by mail 33.7% 30.1% /ote early in-person State Direction Right direction 83 7% 10.4% Vrong track nsure 5.9% Generic Ballot Republican candidate 58 7% Democratic candidate 17.1% 24.3% Jnsure Image: Joe Bider 10.3% avorable Jnfavorable 89.7% Image: Donald Trump avorable 13 3% Jnfavorable 86.7% Image: Ron DeSantis avorable 89 7% Jnfavorable Image: Jeanette Nuñez 16 7% avorable Jnfavorable 5 2% lo opinion 37.3% Vever heard of 40.9% Image: Marco Rubio avorable 66 6% 23.7% Jnfavorable lo opinion 9.6% vever heard of 0% Image: Rick Scott avorable 53.0% Jnfavorable 33.5% 8.6% lo opinion 4.8% Never heard of Image: Republicans in Florida State Legislature avorable 57.2% Jnfavorable 13.0% 25.3% No opinion 4 5% Never heard of Image: Democrats in Florida State Legislature avorable 31.4% Infavorable 32.4% 30.3% No opinion Vever heard of 5.9%

GOP Base (36%)

Vote by mail

Right direction

Wrong track

Unsure

Unsure

Favorable

Eavorable

Favorable

Favorable

Unfavorable

Never heard of

No opinion

Favorable

Unfavorable

Never heard of

No opinion

Favorable

Unfavorable

No opinion

Favorable

No opinion

Favorable

Unfavorable

Never heard of

No opinion

Unfavorable

Never heard of

Never heard of

Unfavorable

Unfavorable

Unfavorable

Vote early in-person

Republican candidate

Democratic candidate

4%

6.4%

8.9%

6.2%

4.8%

6 1%

2.1%

5.6%

5.8%

5.8%

6.7%

2.3%

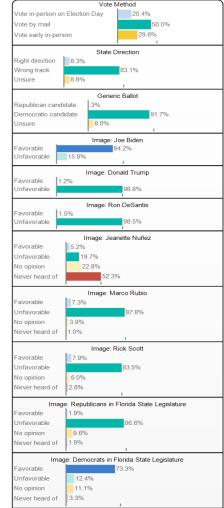
3%

6.6%

3.9%

Vote Method Vote in-person on Election Day 48.6% 20.1% Vote by mail 31.3% Vote early in-person State Direction 89 5% Right direction 8.3% Wrong track Unsure 8.6% Generic Ballot 98.1% Republican candidate Democratic candidate 1.9% Unsure Image: Joe Bider Favorable 99.6% Unfavorable 15.8% Image: Donald Trump 93.6% Eavorable 1 2% Unfavorable Image: Ron DeSantis 95 7% Favorable 1 5% Unfavorable Image: Jeanette Nuñez 27 1% 5 2% Favorable Unfavorable 23.3% No opinion 40.7% Never heard of Image: Marco Rubio avorable 7 3% Unfavorable No opinion 3.9% Never heard of 1.0% Image: Rick Scot 0.6% Favorable 7.9% Unfavorable 21.2% 6.0% No opinion 2.6% Never heard of Image: Republicans in Florida State Legislature 1.9% 90.0% avorable Unfavorable 9.6% No opinion 1 9% Never heard of Image: Democrats in Florida State Legislature Favorable 81 6% Unfavorable No opinion

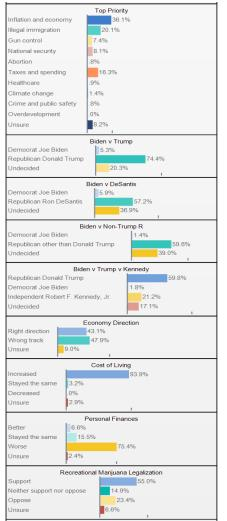
Dem Base (43%)



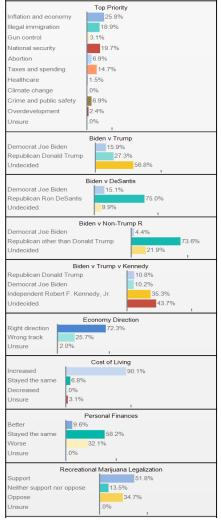
Latent class analysis was used to determine if there are groups of respondents that emerge in the survey. The segments/groups created are examined in terms of difference in demographics and question responses and named based on the dominating characteristics within the group.

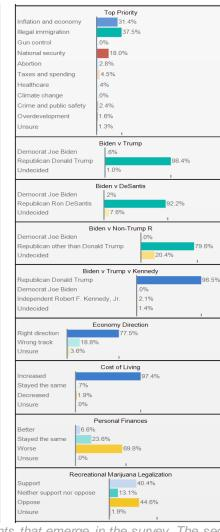


Low Information Voters (14%)



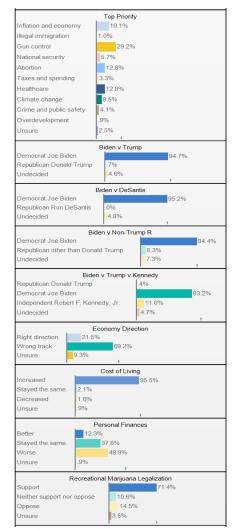
Anti Trump/GOP (7%)





GOP Base (36%)

Dem Base (43%)



Latent class analysis was used to determine if there are groups of respondents that emerge in the survey. The segments/groups created are examined in terms of difference in demographics and question responses and named based on the dominating characteristics within the group.



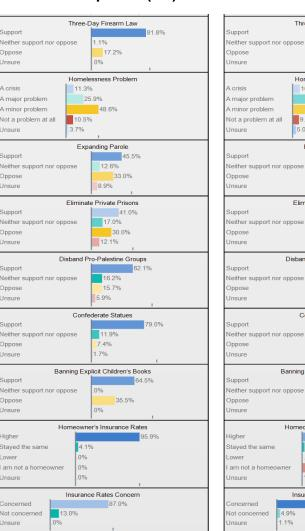
(14%) Three-Day Firearm Law Support 55 8% Neither support nor oppose 14.9% Oppose 25.7% 3.6% Unsure Homelessness Problem A crisis 19.8% A major problem 35.8% A minor problem 29.9% Not a problem at all 8 6% Unsure 5.8% Expanding Parole Support Neither support nor oppose 20.1% 27.4% Oppose Unsure 23.1% Eliminate Private Prisons Support 46.2% Neither support nor oppose 16.0% 17.2% Oppose Unsure 20.5% Disband Pro-Palestine Groups Support 38.8% Neither support nor oppose 17.2% Oppose 22.2% Unsure 21.8% Confederate Statues Support 65 0% 13.7% Neither support nor oppose 11.4% Oppose Unsure 9.9% Banning Explicit Children's Books Support 59 2% 12 9% Neither support nor oppose 17.5% Oppose Unsure 10.4% Homeowner's Insurance Rates Higher 67.0% Stayed the same .1% Lower 0% I am not a homeowner 26.1% 5.8% Unsure Insurance Rates Concern Concerned 84.5% Not concerned 1%

14.4%

Unsure

Low Information Voters

Anti Trump/GOP (7%)



GOP Base (36%)

Three-Day Firearm Law

6 5%

7%

10.7%

9.7%

5.0%

30.5%

Homelessness Problem

44.1%

Expanding Parole

21.0%

17.0%

13.6%

23.7%

25.0%

13.7%

Eliminate Private Prisons

Disband Pro-Palestine Groups

2 1%

4.0%

3.1%

Confederate Statues

4%

0%

1.7%

Banning Explicit Children's Books

1 2%

5.8%

1.2%

Homeowner's Insurance Rates

Insurance Rates Concern

94 0%

3.8%

13.0%

5%

4 9%

1.1%

48.4%

90.8%

97 99

91.8%

Q1 704

14.2%

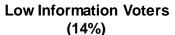
78 6%

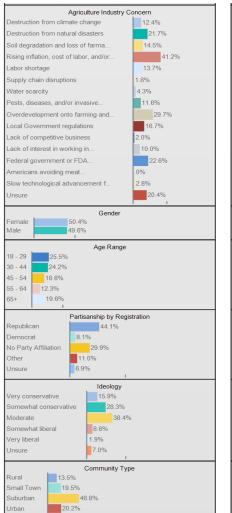
Three-Day Firearm Law Support 87 5% Neither support nor oppose 2 5% Oppose 8.7% 1.2% Jnsure Homelessness Problem A crisis 17.7% A major problem 39.4% A minor problem 33.8% Not a problem at all 6 1% 3.0% Jnsure Expanding Parole Support 50 2% Neither support nor oppose 16.2% Oppose 13.6% Jnsure 10.1% Eliminate Private Prisons Support Neither support nor oppose 10.5% Oppose 18.1% Jnsure 9.2% Disband Pro-Palestine Groups Support 10.5% Neither support nor oppose 11.4% Oppose 72.4% Jnsure 5.7% Confederate Statues 22.9% Support Neither support nor oppose 17.1% Oppose 56.6% Insure Banning Explicit Children's Books Support 9.7% 4.1% Neither support nor oppose 84.7% Oppose Jnsure 1.5% Homeowner's Insurance Rates Higher 71 1% Staved the same 4.4% .8% ower 21.7% am not a homeowner 2.1% Jnsure Insurance Rates Concern Concerned 91.5% Not concerned 5 0% Insure

Dem Base (43%)

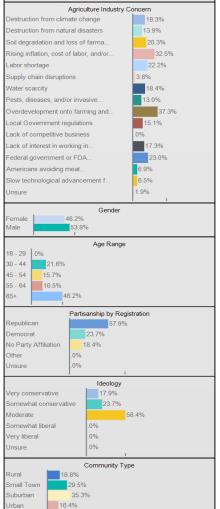
Latent class analysis was used to determine if there are groups of respondents that emerge in the survey. The segments/groups created are examined in terms of difference in demographics and question responses and named based on the dominating characteristics within the group.







Anti Trump/GOP (7%)



GOP Base (36%)

Agriculture Industry Concern

Gender

Age Range

Partisanship by Registration

Ideology

7 1%

.7%

.9%

1.3%

Community Type

35.0%

83 1%

4.1%

10.3%

11.1%

8.6%

.7%

1.6%

1.7%

6.4%

Destruction from climate change

Destruction from natural disasters

Soil degradation and loss of farma.

Rising inflation, cost of labor, and/or

Pests, diseases, and/or invasive.

Local Government regulations

Lack of competitive business

Lack of interest in working in.

Federal government or FDA

Americans avoiding meat.

Overdevelopment onto farming and.

Slow technological advancement f.

14.7%

16.8%

23.0%

49.8%

42 7%

1.0%

1.8%

0%

14 1%

50.2%

Labor shortage

Water scarcity

Unsure

Female

18 - 29 2.7%

Male

30 - 44

45 - 54

55 - 64

Republicar

Democrat

Other

Unsure

Moderate

Very liberal

Unsure

Rural

Urban

Small Town

Suburban

No Party Affiliation

Very conservative

Somewhat liberal

Somewhat conservative

16.1%

14.8%

29.5%

39.6%

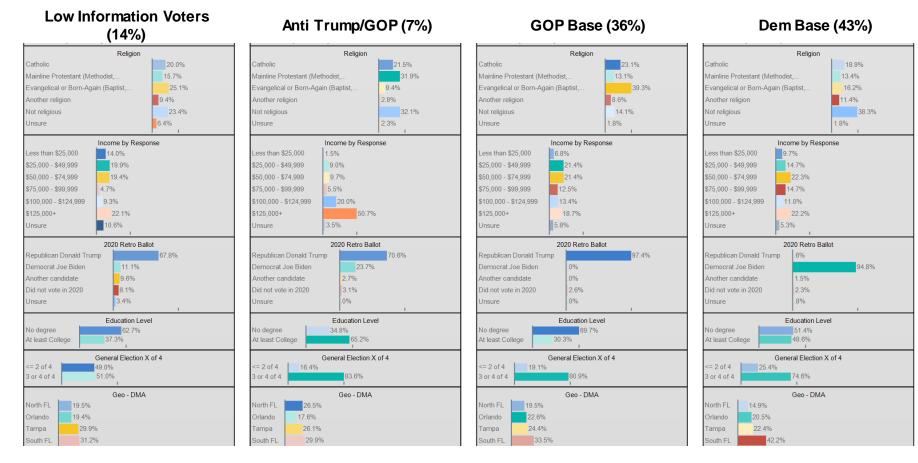
Supply chain disruptions

Agriculture Industry Concern estruction from climate change 48.6% 13.2% 16.5% estruction from natural disasters oil degradation and loss of farma 15.1% Rising inflation, cost of labor, and/or 28.7% 12.0% 32.7% abor shortage 5.9% Supply chain disruptions Water scarcity 9.9% 9.7% 13.9% Pests, diseases, and/or invasive. 36.9% Overdevelopment onto farming and.. 28.3% 16.8% 10.1% ocal Government regulations 3.2% ack of competitive business 16.1% ack of interest in working in 12.2% 28.6% 2.9% ederal government or EDA .0% Americans avoiding meat 5 1% Slow technological advancement f. 7.8% Gender 61.4% emale /lale 38.6% Age Range 8 - 29 11.6% 0 - 44 20.8% 12.8% 45 - 54 19,9% 55 - 64 34.8% Partisanship by Registration Republican 2.5%)emocra No Party Affiliation 21 1% Other 6% Jnsure Ideology /erv conservative 1.9% Somewhat conservative 8.8% Moderate 35.4% Somewhat liberal 25.2% /ery liberal 2.2% Community Type Rural 9.3% Small Town 17.5% Suburban 51.9% Jrban 21.2%

Dem Base (43%)

Latent class analysis was used to determine if there are groups of respondents that emerge in the survey. The segments/groups created are examined in terms of difference in demographics and question responses and named based on the dominating characteristics within the group.

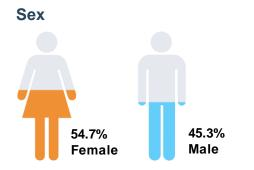




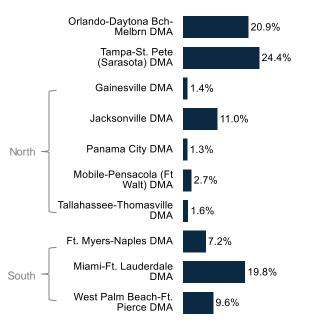
Latent class analysis was used to determine if there are groups of respondents that emerge in the survey. The segments/groups created are examined in terms of difference in demographics and question responses and named based on the dominating characteristics within the group.



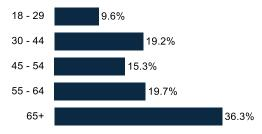
Demographics



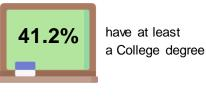
Geo - DMA





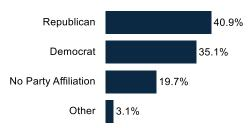


Education



57.7% have no college degree

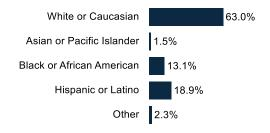
Partisanship



Household Income

<\$25k	(3) (5) 8.7%
\$25k-\$50k	666 (17.4%
\$50k-\$75k	888 (20.7%)
\$75k-\$100k	§§ (11.9%
\$100k-\$125k	§§ (12.2%
\$125k+	§§§§§€ 22.9%

Race/Ethnicity



Community Type

