



# Survey of Likely 2026 General Election Voters National

March 3 – 5, 2025 | n=1500 | ±2.51%



- Nearly half (47%) of voters approve of Donald Trump's job performance, a slight dip from February as a majority of swing voters previously approved of his job performance, but now stand at 43% approve, 52% disapprove. The intensity of the political realignment from November appears to be coming back to earth as Trump's approval was previously 42% among Black men and now stands at 30%, and 27% have a favorable opinion of him (down from 40% last month).
- **Trump's image** (47% fav, 52% unfav) remains strong despite a slight drop in net favorability since February, where his image was the strongest since Cygnal started the National Voter Trend survey (NVT). Trump's image and job approval are continually bolstered by the fact that **voters support the actions his administration** has taken recently.
- Very consistent with the past few surveys, only 40% of voters have a favorable image of Democrats in Washington compared to 54% who hold an unfavorable view of the caucuses led by Chuck Schumer and Hakeem Jeffries. Joe Biden's image remains consistent at 40% fav, 55% unfav.
- Favorability of congressional Republicans has slipped, now standing at 44% favorable, 52% unfavorable (compared to 47% favorable, 48% unfavorable in February). Their image decreased among those getting news from social media, non-college men, and young voters.
- 45% believe the **U.S. is headed in the right direction**, showing the second straight month with the highest level of optimism in the country we've seen since the NVT began.
  - Similarly, 42% believe things in the U.S. are getting better vs 53% who say they are getting worse.
  - In contrast, just 27% believe things in the world are getting better compared to nearly two-thirds (64%) who believe things in the world are getting worse. Republicans are the most optimistic group, but still stand at 42% better, 46% worse.



- The previous **GOP lead** (R+1) on the 2026 **generic congressional ballot** has **fallen to a Democratic lead** (+1). Non-college men and swing voters drove the shift to a Democrat.
- Continued attacks of Elon Musk in the media and among Congressional Democrats is having more of a negative impact (42 fav, 53 unfav) as his image continues to fall more net negative (43 fav, 50 unfav in February). Swing voters have soured since last month (-14 net fav).
- **NATO** (55 fav, 28 unfav) is favorable outside of Republicans (37 fav, 46 unfav), and the **U.N.** (53 fav, 35 unfav) has a slightly worse image, again driven by Republicans (31 fav, 55 unfav).
- The **U.S.** (71 fav, 26 unfav) is beloved despite Democrats (52 fav, 45 unfav) barely having a net favorable image of their own country.
  - Russia (11 fav, 79 unfav), Iran (7 fav, 75 unfav), and China (13 fav, 75 unfav), are each unfavorable to at least three-quarters of voters.
- Among all the issues Trump has handled thus far, his handling of illegal immigration stands out as the most approved, while his handling of inflation and the cost of living are most disapproved.
- Views on Trump's executive order to require all federal agencies to be directly accountable to the President mixed (42% support, 46% oppose). Independents stand at 2:1 oppose to support.
- Support for Trump's executive order to **reinstate Title 42** is more supported (48% support, 34% oppose) with Independents and swing voters supporting overall.
- Nearly a majority also support President Trump's initiative to engage in direct negotiations with Russian President Vladimir Putin to seek a resolution to the ongoing war in Ukraine (48% support, 40% oppose). Swing voters support this action (45% support, 33% oppose).



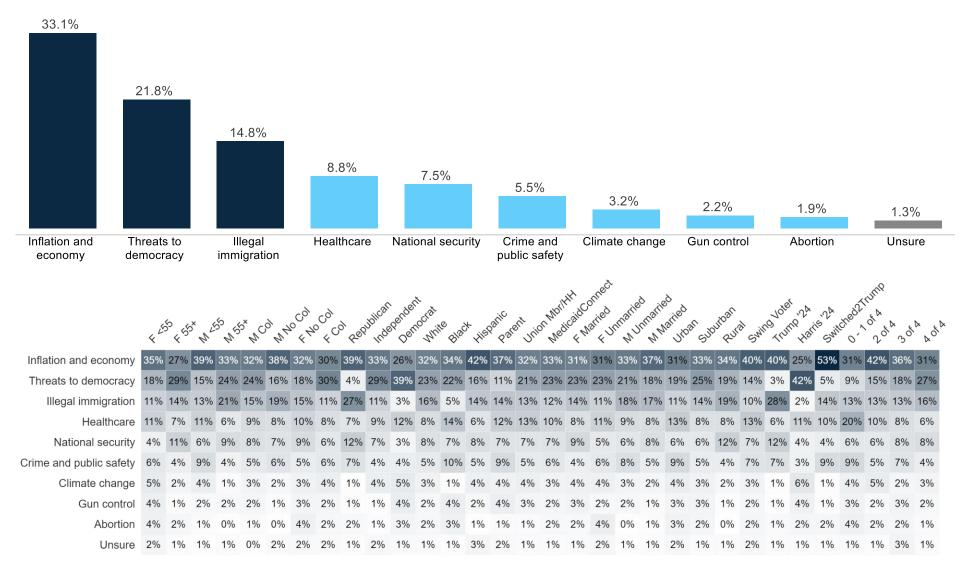
- Similarly, 48% support President Trump's executive order emphasizing the protection of Second Amendment rights (34% oppose). Both Independents and swing voters support overall.
- Trump's executive order to withdraw the United States from and cessation of funding to specific United Nations organizations is more contested (43% support, 44% oppose) as Independents as swing voters oppose this issue compared to the other actions taken.
- When deciding who to support for Congress, a majority of voters believe a candidate's stance on other issues aside from Medicaid cuts are the most important factor in their support.
   34% believe Medicaid cuts are the most important factor, including 44% of Black voters.
  - Black (17%) and Hispanic (15%) voters are most likely to receive health coverage from Medicaid compared to 5% of white voters. Medicaid recipients are also the least likely to have a strong voting history.
  - **70%** of voters claim to have a personal, family, or friend **connection** to **Medicaid** services.
- Opinions are mixed on the effectiveness of international non-government organizations in addressing global challenges 39% effective, 43% ineffective).
- Nearly 6-in-10 voters believe that over the next five years, personal economic opportunities are strongest inside the U.S. vs abroad.
  - Voters tend to associate the U.S. with military superpower (66%), economic opportunity (59%), and global leadership (51%).
  - Two thirds also believe the **U.S. is the world's leading superpower over China** (21%).
  - Voters believe the U.S. should either play a leading role (43%) or supporting role (38%) in promoting democracy worldwide.



- As Trump has moved quickly to fulfill his campaign promises on these issues, those concerned most with illegal immigration and the border have fallen (-3) yet again shifting their top priority back to the economy (+2). Consistent with the past few months, concern with threats to democracy (22%, +5) is again at an all-time high.
- A majority (51%) of voters are confident their **local schools are teaching values** they agree with, though Republicans feel the opposite at only 38% confidence.
- Segmentation analysis identified three groups via machine learning: GOP Base (37%), Dem Base (43%), and Ticked-Off, Young, Diverse, Working-Class [TOYDWC] (20%).
  - As we saw in February, the *TOYDWC* voters aren't nearly as ticked-off as last year, but they are instead are much more hopeful about the direction of the country with Trump in the White House (57% Right Direction) – and subsequently moving more towards Trump by the day. 56% have a favorable opinion of him and 60% approve of the job he's doing. They are also more favorable of Elon Musk than the general public.
  - These voters identify as slightly more Republican (45%) than Democratic (36%).
    Young: Two-thirds are under the age of 45. Diverse: Nearly half are non-white (25% Black, 18% Hispanic). Working-Class: They have the highest rates of employment (93%) but earn the least with over half making less than \$75,000 annually and are the least likely to hold a degree (33%).



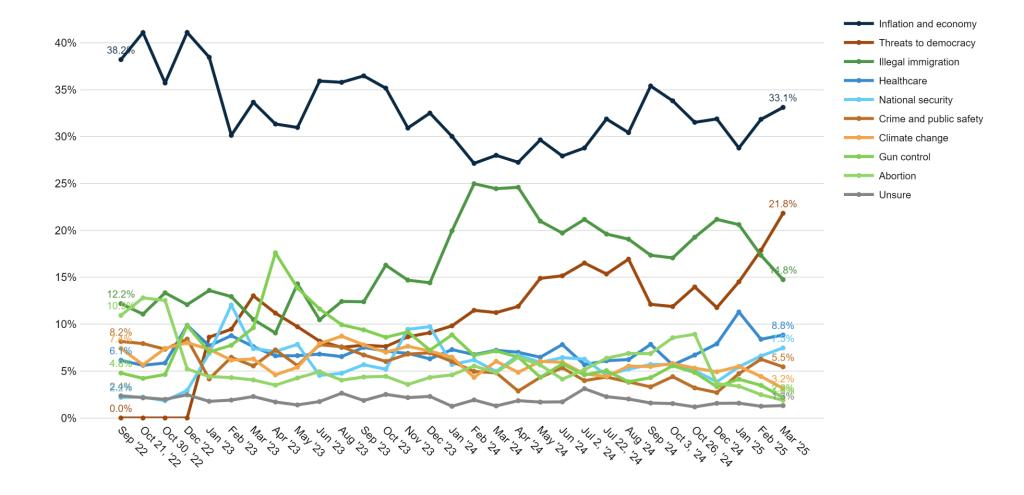
# **Top Priority**



Which one of the following issues do you believe should be the top priority for Congress?



# **Trend: Top Priority**



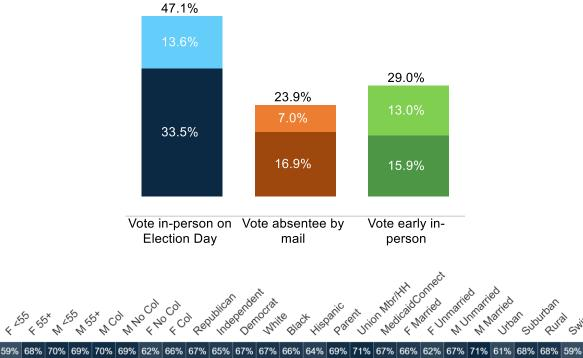


### **Percent Change: Top Priority (Feb '25 to Mar '25)**

										2	. et						Ň	*		5	\$				Ś			~	IUMP		
	4	<sup>به ر</sup> ،	× N	10° 10° 10°	5× 10	3 W 4	° 4 <sup>0</sup>	ن مي مي	Per	ublica.	pender Derr	Nhit	e Blac	HISP	anic	ant Unif	or Mor	arried FUR	Imarris MU	nmarie MM	arrieu	in Sup	urban Rura	al Swift	Not Think	nP Harr	15 Swith	ched?	01 A 1	A sol	× , A
Inflation and economy	1%	0%	-1%	4%	2%	2%	-1%	3%	3%	-3%	1%	1%	-4%	5%	-1%	1%	-1%	3%	-4%	6%					3%	-1%	6%	1%	0%	-2%	2%
Threats to democracy	1%	6%	3%	6%	2%	7%	6%	0%	2%	9%	4%	4%	7%	-1%	-3%	9%	3%	3%	8%	2%	-2%	6%	5%	4%	2%	6%	3%	5%	6%	5%	3%
Illegal immigration	2%	-6%	-3%	-4%	-2%	-5%	-2%	-1%	-6%	-1%	0%	-4%	-2%	3%	-1%	-4%	-1%	-3%	0%	-6%	-1%	-2%	-6%	-1%	-6%	0%	-2%	3%	-1%	-1%	-4%
Healthcare	-1%	0%	3%	0%	0%	4%	0%	-1%	1%	-1%	1%	0%	2%	-2%	3%	1%	1%	-2%	1%	2%	6%	-1%	-2%	-1%	1%	0%	2%	5%	0%	-4%	0%
National security	-1%	3%	-1%	2%	4%	-3%	2%	0%	1%	0%	1%	0%	3%	1%	2%	-1%	2%	1%	0%	1%	-1%	0%	4%	2%	1%	1%	-7%	-2%	-4%	-1%	3%
Crime and public safety	-3%	-2%	4%	-2%	2%	0%	-4%	0%	-1%	-1%	-1%	0%	2%	-5%	2%	-1%	-3%	-1%	4%	-1%	-1%	-1%	0%	-1%	-1%	-1%	-6%	-2%	-3%	3%	-1%
Climate change	1%	-1%	-3%	-3%	-4%	-2%	0%	0%	0%	1%	-4%	-1%	-4%	-1%	-2%	-2%	0%	0%	-4%	-3%	-2%	-1%	-1%	-1%	0%	-2%	1%	-2%	3%	-1%	-2%
Gun control	0%	-2%	-3%	-1%	-2%	-2%	-1%	-1%	-1%	-3%	-1%	-2%	0%	-3%	0%	-1%	0%	-1%	-3%	-1%	-2%	-1%	-1%	-2%	0%	-2%	1%	-5%	-1%	0%	-1%
Abortion	-3%	1%	1%	-1%	0%	-1%	-2%	0%	1%	-2%	-1%	0%	-3%	0%	-2%	-2%	0%	-1%	-1%	0%	0%	0%	-2%	0%	0%	-2%	2%	-3%	1%	-2%	-1%
Unsure	1%	0%	0%	0%	-1%	0%	1%	0%	0%	1%	0%	0%	-1%	3%	1%	0%	0%	1%	-1%	0%	1%	0%	0%	0%	0%	0%	0%	0%	-1%	3%	0%



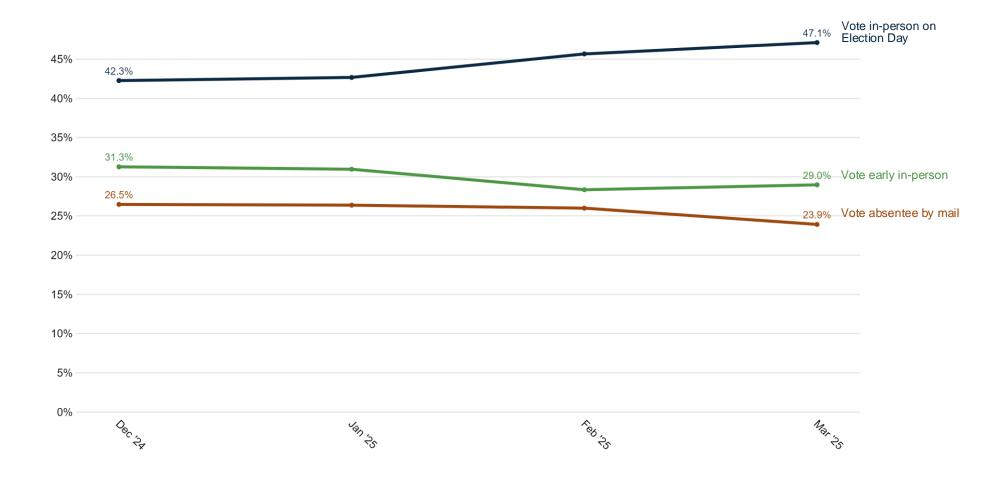
### **Vote Method**



	ج ج 59%	<sub>ک</sub> ې در	× N	10° 10°	ox NO	0/1/	° cd	رم م	<sup>3</sup> 46	ublicar Inde	pende	nt Nri	ILE BIS	ot His	Partic	ant Unit	in Mor	hit F M	onnect	hmarile MN	of artis	arried	angun	Jurban Rur	al Swit	NOT THE	NR Har	15 SM	iched?	or A 201	` <sup>ک</sup> رم	A CA
Definitely vote	59%	68%	70%	69%	70%	69%	62%	66%	67%	65%	67%	67%	66%	64%	69%	71%	67%	66%	62%	67%	71%	61%	68%	68%	59%	66%	68%	62%	57%	62%	66%	70%
Probably vote	41%	32%	30%	31%	30%	31%	38%	34%	33%	35%	33%	33%	34%	36%	31%	29%	33%	34%	38%	33%	29%	39%	32%	32%	41%	34%	32%	38%	43%	38%	34%	30%
Vote in-person on Election Day	49%	42%	54%	44%	43%	54%	46%	45%	51%	50%	41%	48%	47%	43%	53%	45%	47%	46%	45%	44%	52%	46%	43%	55%	49%	53%	40%	45%	45%	53%	53%	45%
Vote absentee by mail	23%	29%	16%	26%	24%	19%	28%	25%	15%	24%	33%	24%	21%	27%	19%	26%	24%	24%	29%	25%	19%	22%	27%	19%	26%	14%	33%	26%	28%	22%	16%	25%
Vote early in-person	28%	28%	30%	30%	33%	27%	26%	31%	33%	26%	26%	28%	32%	30%	27%	29%	28%	30%	26%	31%	28%	31%	30%	26%	25%	33%	27%	29%	27%	25%	31%	30%
Definitely vote in-person on Election Day	33%	30%	41%	31%	33%	39%	30%	32%	39%	35%	27%	34%	32%	31%	41%	31%	33%	32%	30%	30%	40%	31%	32%	39%	31%	39%	27%	32%	29%	36%	40%	33%
Probably vote in-person on Election Day	16%	13%	13%	13%	10%	15%	16%	12%	13%	16%	13%	14%	15%	12%	12%	13%	14%	14%	15%	14%	12%	16%	12%	16%	18%	14%	13%	13%	16%	18%	13%	12%
Definitely vote absentee by mail	14%	22%	11%	19%	18%	13%	19%	17%	10%	17%	25%	17%	14%	18%	13%	20%	17%	17%	20%	19%	14%	15%	20%	13%	16%	9%	25%	14%	15%	15%	7%	20%
Probably vote absentee by mail	9%	7%	5%	7%	6%	5%	9%	7%	6%	7%	9%	7%	6%	10%	7%	6%	7%	7%	9%	6%	6%	7%	7%	6%	11%	5%	8%	12%	14%	7%	9%	5%
Definitely vote early in-person	12%	16%	17%	18%	19%	16%	13%	16%	19%	13%	15%	16%	20%	15%	15%	19%	17%	16%	12%	18%	18%	15%	17%	16%	13%	18%	15%	17%	13%	11%	18%	18%
Probably vote early in-person	16%	12%	12%	11%	13%	10%	13%	15%	15%	13%	11%	12%	12%	15%	12%	10%	12%	13%	14%	13%	11%	17%	13%	11%	12%	14%	12%	12%	13%	14%	13%	13%



### **Trend: Vote Method**



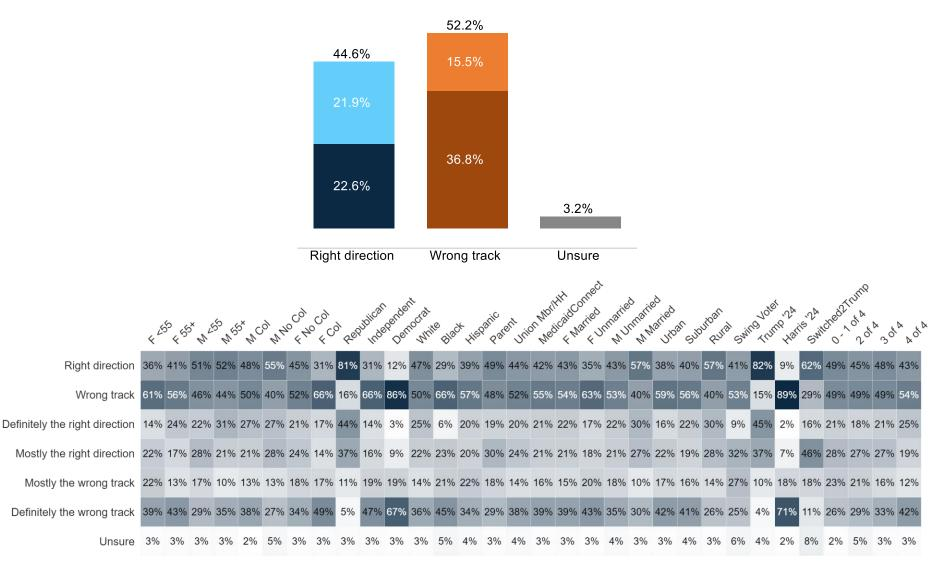


### Percent Change: Vote Method (Feb '25 to Mar '25)

											S 26	ant a						1HH	i.	e <sup>o</sup> ;	(e <sup>0</sup> )		~			et a		Ń	Trum	5	
	4 <sup>2</sup>		is A	55 1	<sup>jox</sup> c	o'N'	\$ \$ CO.	، مى مى	00	ublice Inde	Der Der	nocro	IE BIS	this'	Paric	ont Unit	SU NO	arried FU	nnar	ed arti	larries Urb	angulo	urban Pur	alswi	NO NO	in Har	ins wi	icheo,		× ~ ~ ~ ~ ~ ~ ~ ~ ~ ~ ~ ~ ~ ~ ~ ~ ~ ~ ~	ACIA
Definitely vote																					-4%	1%	6%	1%	3%	-1%	10%	8%	2%	1%	0%
Probably vote	3%	0%	-3%	-4%	-4%	-4%	2%	-1%	-3%	-2%	2%	-1%	-1%	1%	-4%	-1%	1%	0%	0%	-7%	4%	-1%	-6%	-1%	-3%	1%	-10%	-8%	-2%	-1%	0%
Vote in-person on Election Day	-1%	4%	0%	2%	2%	1%	-4%	9%	-1%	7%	2%	3%	-2%	-11%	-1%	-3%	2%	2%	-5%	5%	3%	0%	3%	2%	0%	2%	-5%	-3%	-3%	-1%	4%
Vote absentee by mail	0%	-1%	-5%	-3%	-7%	-1%	4%	-6%	-2%	-4%	-1%	-4%	1%	9%	1%	-5%	0%	0%	-4%	-4%	-7%	-1%	0%	1%	-2%	-2%	-13%	7%	-2%	-3%	-4%
Vote early in-person	1%	-3%	5%	1%	5%	0%	-1%	-2%	4%	-3%	0%	1%	1%	2%	1%	8%	-2%	-2%	9%	-1%	4%	1%	-3%	-3%	2%	-1%	18%	-4%	5%	4%	0%
Definitely vote in-person on Election Day	-2%	2%	3%	2%	5%	0%	-5%	7%	0%	5%	0%	2%	-3%	-7%	0%	-4%	-1%	1%	-7%	8%	0%	0%	4%	0%	1%	0%	2%	-1%	0%	3%	1%
Probably vote in-person on Election Day	1%	2%	-2%	0%	-3%	1%	2%	2%	-2%	2%	2%	1%	1%	-4%	-2%	1%	3%	1%	2%	-3%	3%	0%	0%	2%	-2%	3%	-7%	-2%	-3%	-4%	2%
Definitely vote absentee by mail	0%	0%	-3%	-2%	-5%	-1%	4%	-5%	-2%	-1%	-1%	-2%	1%	4%	1%	-3%	0%	0%	-1%	-3%	-3%	-1%	0%	0%	-2%	0%	-5%	7%	0%	-3%	-3%
Probably vote absentee by mail	0%	-1%	-2%	-1%	-2%	-1%	1%	-1%	0%	-3%	0%	-1%	0%	5%	0%	-1%	0%	0%	-3%	0%	-3%	0%	0%	1%	0%	-2%	-8%	0%	-2%	0%	-1%
Definitely vote early in-person	0%	-1%	4%	4%	4%	4%	0%	-1%	5%	-2%	0%	2%	3%	3%	2%	8%	0%	-1%	7%	2%	0%	2%	2%	1%	4%	-1%	14%	1%	3%	1%	2%
Probably vote early in-person	1%	-2%	1%	-4%	1%	-4%	0%	-1%	-1%	-1%	0%	-1%	-2%	-1%	-2%	0%	-2%	-1%	1%	-3%	5%	-1%	-5%	-4%	-1%	0%	4%	-6%	2%	3%	-1%

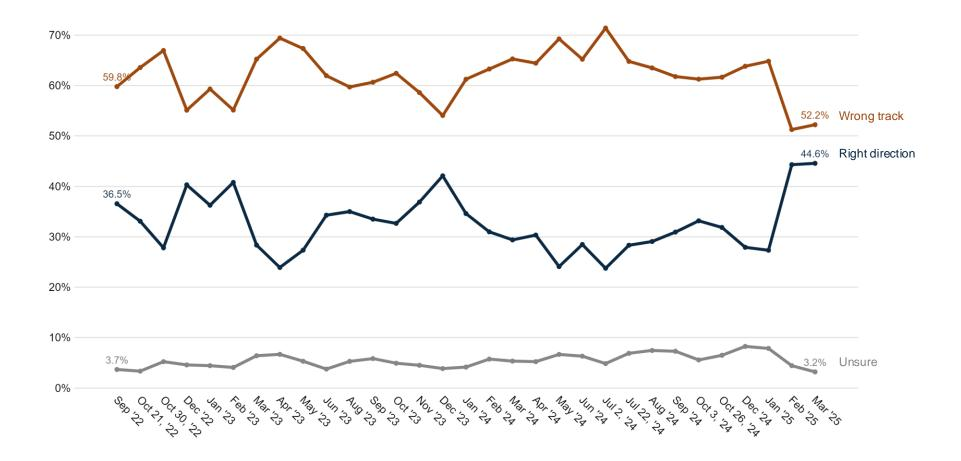


# **US Direction**





### **Trend: US Direction**



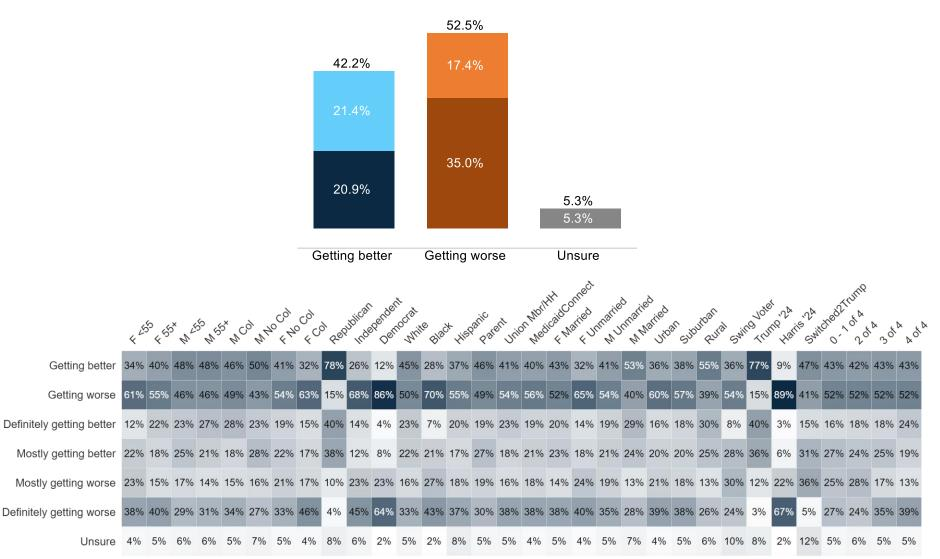


### Percent Change: US Direction (Feb '25 to Mar '25)

										5		4					Ň	1×1×	. 0	<u>, 6</u>	<sub>е</sub> д ,					\$		ć	(rump		
	4 LE	\$? \$?	× ~ ~	is Nr	<sup>bx</sup> c	0, 1 <sup>1</sup>	000 44	° <00	3 4er	ublication inde	Dende	Nhi	le Blac	St His	Panic	ant Unit	IN HOL	arried	nnarth	ninght N	larrieo Urbs	angun	urban Run	al Swit	NOTE THE	nP Har	15 SWI	ichedi	Trump of A 201	له <sub>م</sub> رم	ACTA
Right direction																															1%
Wrong track	1%	3%	-1%	1%	-5%	4%	-1%	5%	-4%	8%	3%	1%	5%	-5%	-3%	2%	1%	2%	6%	-4%	2%	3%	-4%	4%	-3%	3%	8%	1%	6%	0%	0%
Definitely the right direction	0%	-1%	-3%	0%	5%	-6%	0%	-1%	0%	-1%	-2%	-1%	-6%	3%	-5%	-6%	-1%	1%	-4%	0%	-3%	0%	-1%	-4%	-1%	-1%	-5%	1%	-4%	-2%	0%
Mostly the right direction	1%	0%	5%	-2%	2%	1%	5%	-5%	5%	-6%	1%	0%	3%	2%	9%	3%	0%	1%	-2%	4%	4%	-3%	6%	1%	4%	0%	-3%	2%	0%	3%	0%
Mostly the wrong track	5%	-2%	-3%	-2%	-5%	0%	0%	4%	0%	-4%	2%	-1%	0%	3%	-1%	-1%	2%	1%	1%	-4%	2%	-1%	-1%	1%	-1%	-1%	4%	-1%	-2%	2%	-1%
Definitely the wrong track	-4%	4%	2%	3%	0%	5%	-1%	1%	-4%	12%	1%	2%	5%	-7%	-3%	3%	-1%	1%	5%	0%	0%	4%	-3%	3%	-2%	4%	4%	2%	7%	-2%	0%
Unsure	-2%	-2%	-1%	0%	-2%	1%	-4%	1%	-1%	-1%	-2%	-1%	-1%	-1%	-1%	1%	0%	-4%	0%	-1%	-2%	-1%	-1%	-1%	0%	-2%	-1%	-4%	-1%	-1%	-1%



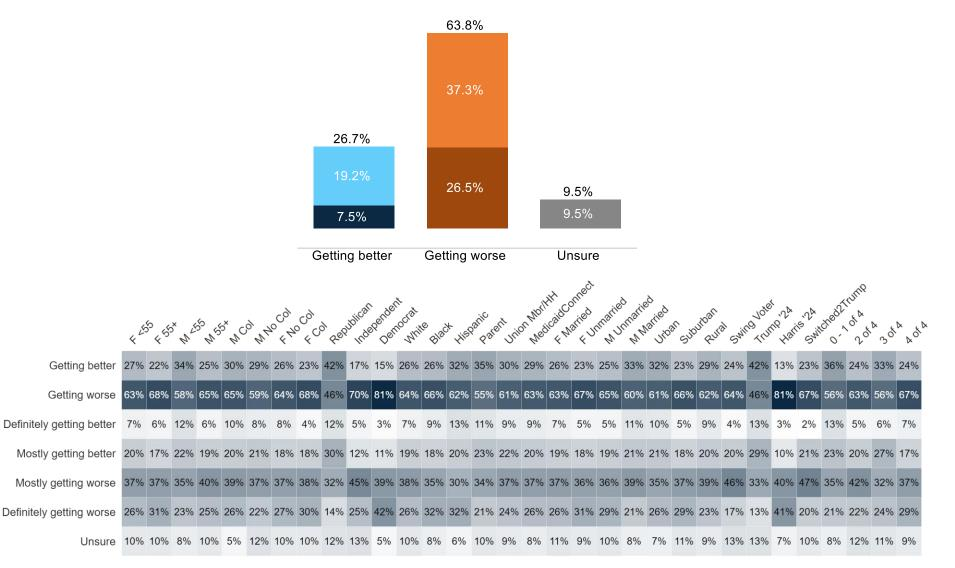
## **U.S. Better or Worse**





Generally speaking, would you say things in the United States are getting better or getting worse?

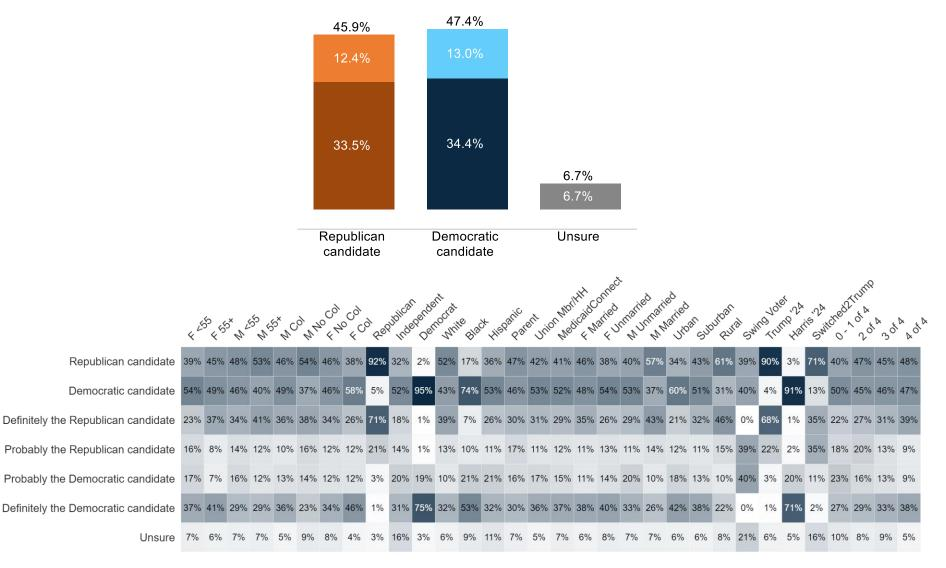
# **World Direction**





Generally speaking, would you say things in the world are getting better or getting worse?

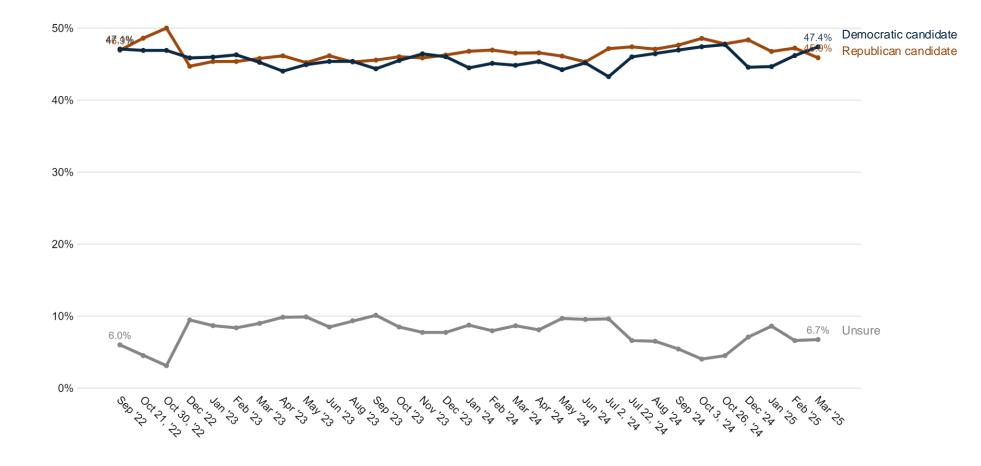
# **Generic Ballot**



If the November 2026 general election was held today, and you had to make a choice, would you vote for the Republican or Democratic candidate for U.S. Congress?

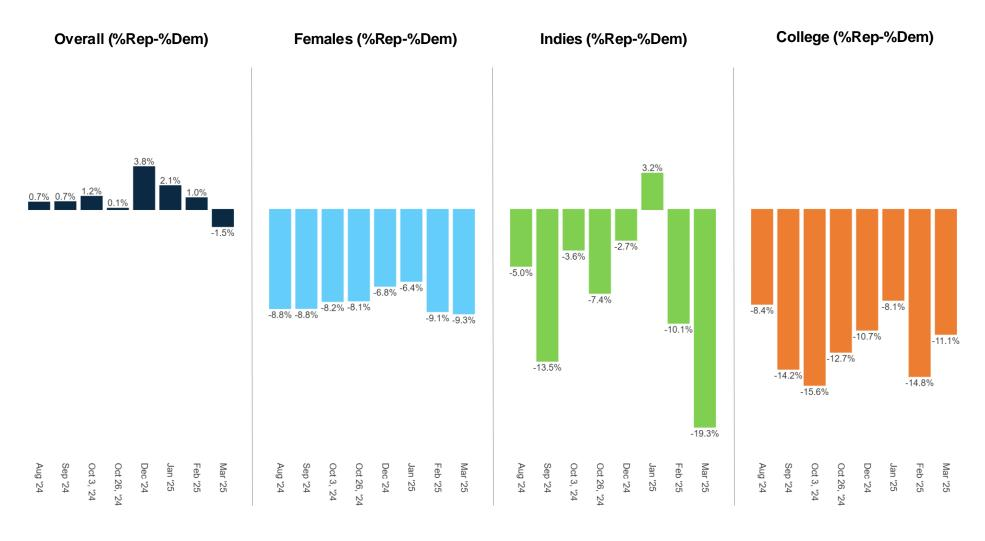


#### **Trend: Generic Ballot**





## **Generic Ballot Movement**



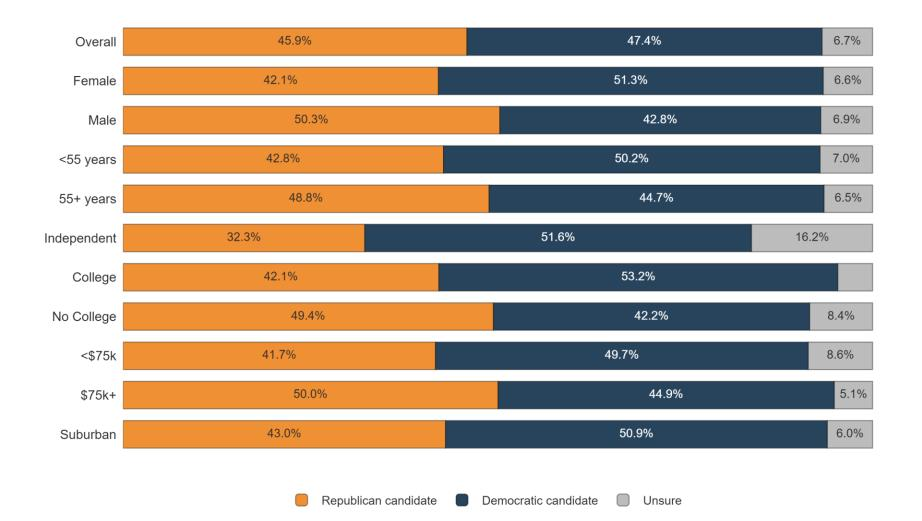
CYGNAL

#### Percent Change: Generic Ballot (Feb '25 to Mar '25)

										ò	<u>م</u>	n <sup>t</sup> .						HHY		<u>م</u>	60 ×		•			5' n		.ú	Trump	?	
	4 <sup>L</sup>	<sub>ک</sub> ې کې	A C C C	in the second	<sup>6×</sup> <sup>N</sup> C	0,11	° < №	، م رم	o Rel	publice Inde	sperior sperior	nocrat	ILE BIA	it His	Partic	ant Unit	Dr MO	arrieo	nnari	nnan N	arrie	an <sub>Sulb</sub>	utbarr	al Swit	10 TUN	np 22	ins Shi	iched.	Trum of A 201	`~~~~~~~~~~~~~~~~~~~~~~~~~~~~~~~~~~~~~	AOIA
Republican candidate																															1%
Democratic candidate	-2%	1%	1%	4%	-3%	7%	-1%	1%	1%	6%	0%	2%	0%	-2%	0%	7%	2%	-3%	9%	-1%	-1%	3%	-1%	6%	2%	-1%	3%	2%	8%	0%	-1%
Definitely the Republican candidate	1%	0%	3%	-2%	8%	-6%	3%	-1%	-1%	3%	-1%	1%	0%	2%	-2%	0%	-3%	4%	-2%	2%	-2%	1%	2%	0%	0%	-1%	16%	4%	-6%	-2%	3%
Probably the Republican candidate	1%	-2%	-5%	-1%	-3%	-3%	-3%	2%	-1%	-7%	0%	-2%	-1%	-7%	1%	-5%	1%	-2%	-7%	-1%	1%	-3%	-3%	-6%	-3%	0%	-20%	-5%	0%	-2%	-2%
Probably the Democratic candidate	3%	0%	2%	4%	-1%	6%	-1%	4%	2%	2%	3%	2%	2%	7%	3%	9%	2%	1%	6%	1%	6%	2%	-1%	6%	2%	1%	5%	0%	2%	5%	2%
Definitely the Democratic candidate	-5%	1%	-1%	0%	-3%	1%	-1%	-3%	-1%	4%	-3%	0%	-2%	-9%	-3%	-1%	0%	-3%	3%	-2%	-7%	1%	-1%	0%	0%	-2%	-2%	3%	5%	-5%	-2%
Unsure	0%	0%	1%	-1%	-2%	2%	2%	-1%	1%	-3%	1%	-1%	1%	8%	1%	-3%	0%	0%	0%	0%	2%	-2%	2%	0%	1%	1%	1%	-2%	-1%	4%	0%



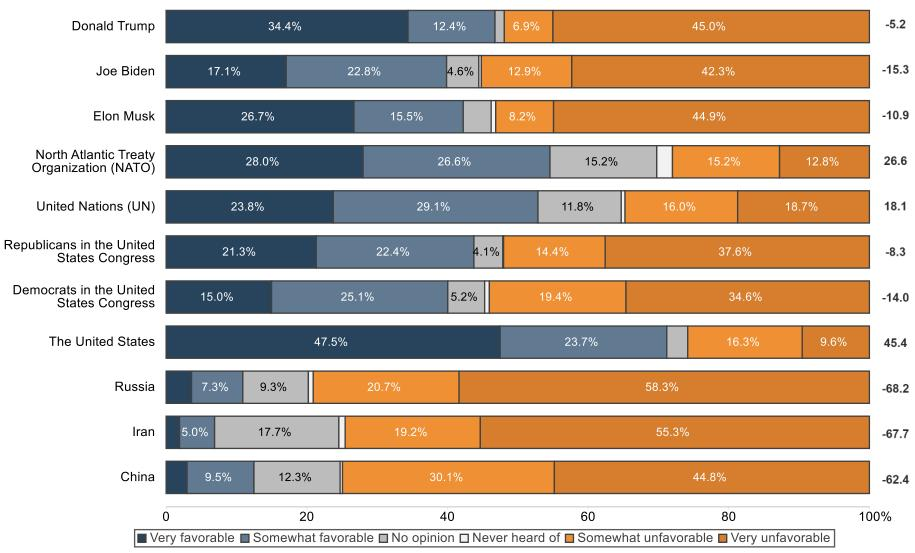
### **Generic Ballot by Key Voter Groups**





# **Image Tests**







# Image Tests Heatmap - Favorable

															Fa	avo																
	4 <sup>L</sup>	بې رې	N <sup>o</sup> x	10 N	iox c	0° 1	°°°°	ہ کی کی	3 2) Per	ublication inde	pende	nocrat	ILE BIS	St His	Paric	ant Unit	or Mor	Inthe And	onnec arried	innarity MAD	so ani	arried	angun	urban Ruf	alswit	NO NOT	er 24	1.2 A	ched?	ot A 20t	ک م	ACA
Donald Trump	38%	46%	52%	52%	49%	56%	47%	36%	89%	31%	8%	51%	22%	43%	51%	42%	43%	47%	37%	46%	56%	41%							43%	50%	47%	47%
Joe Biden	43%	44%	36%	35%	41%	31%	40%	49%	8%	39%	77%	35%	69%	45%	39%	45%	44%	41%	47%	41%	32%	52%	41%	27%	35%	6%	76%	18%	38%	41%	42%	40%
Elon Musk	30%	43%	49%	48%	48%	50%	39%	34%	80%	26%	10%	46%	20%	36%	47%	43%	39%	41%	32%	41%	54%	37%	38%	54%	35%	79%	6%	58%	41%	43%	41%	43%
North Atlantic Treaty Organization (NATO)	49%	60%	53%	57%	66%	45%	44%	66%	37%	61%	72%	56%	53%	47%	52%	57%	57%	53%	55%	56%	55%	58%	57%	46%	49%	34%	77%	34%	43%	44%	52%	61%
United Nations (UN)	53%	57%	54%	48%	56%	46%	48%	64%	31%	58%	75%	52%	63%	47%	54%	59%	58%	56%	53%	55%	48%	59%	54%	46%	50%	29%	78%	26%	50%	52%	52%	54%
Republicans in the United States Congress	36%	45%	46%	49%	43%	52%	45%	35%	84%	29%	7%	48%	21%	37%	48%	41%	41%	46%	35%	39%	53%	35%	40%	58%	39%	83%	5%	66%	43%	47%	37%	44%
Democrats in the United States Congress	44%	46%	36%	34%	39%	31%	42%	48%	9%	39%	77%	37%	63%	44%	39%	45%	44%	42%	48%	39%	32%	53%	41%	28%	32%	8%	73%	15%	37%	43%	45%	39%
The United States	62%	71%	75%	77%	75%	78%	70%	63%	92%	64%	52%	73%	66%	67%	77%	65%	69%	69%	65%	72%	79%	69%	67%	80%	71%	91%	51%	78%	70%	71%	74%	71%
Russia	11%	6%	20%	7%	13%	14%	10%	7%	17%	8%	7%	9%	19%	17%	17%	14%	13%	8%	10%	17%	11%	16%	9%	11%	12%	15%	6%	23%	23%	12%	13%	7%
Iran	9%	3%	14%	2%	8%	8%	7%	4%	7%	6%	8%	6%	13%	8%	12%	10%	9%	4%	8%	12%	6%	12%	6%	4%	9%	6%	7%	10%	18%	6%	7%	4%
China	17%	6%	22%	6%	14%	13%	13%	10%	8%	14%	17%	9%	33%	18%	21%	18%	16%	10%	13%	19%	10%	21%	11%	9%	15%	8%	17%	14%	27%	14%	14%	9%

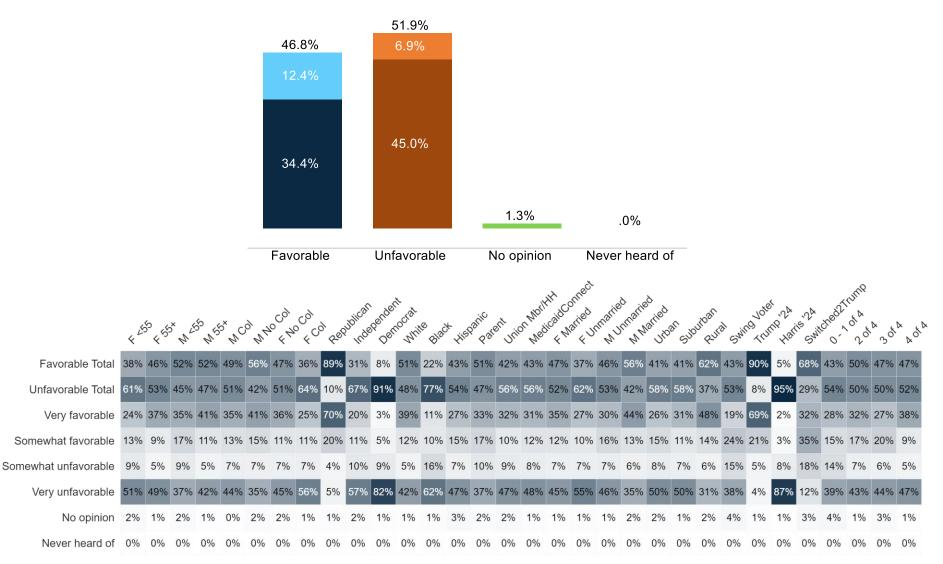


# Image Tests Heatmap - Unfavorable

															Un																	
	4 <sup>25</sup>	بې بې	N <sup>o</sup>	55 10	ix c	0°14	000 000	°<0'	o Rei	ublica hole	Der Der	nocrat	ite Bla	St His	Paric Par	ant Univ	or Mor	Inthe And	onnec arried	nmarin MU	ad articles	ed led	angun	urban Rur	alswi	NON	er 24	115 SW	iched?	Trump of A	<sup>™</sup> Sot	ACA
Donald Trump	61%	53%	45%	47%	51%	42%	51%	64%	10%	67%	91%	48%	77%	54%	47%	56%	56%	52%	62%	53%	42%	58%	58%	37%	53%	8%	95%	29%	54%	50%	50%	52%
Joe Biden	50%	52%	58%	62%	57%	62%	54%	47%	89%	55%	18%	61%	23%	47%	55%	51%	51%	55%	47%	53%	64%	41%	54%	69%	57%	90%	18%	74%	51%	52%	53%	58%
Elon Musk	63%	54%	46%	48%	51%	44%	54%	64%	14%	69%	88%	50%	71%	58%	47%	52%	57%	53%	64%	53%	43%	59%	58%	40%	56%	15%	91%	38%	53%	50%	54%	54%
North Atlantic Treaty Organization (NATO)	20%	24%	35%	35%	28%	41%	26%	18%	46%	22%	10%	29%	15%	30%	27%	31%	27%	25%	19%	31%	37%	23%	26%	36%	26%	47%	9%	42%	32%	23%	28%	29%
United Nations (UN)	24%	30%	38%	48%	41%	46%	30%	24%	55%	33%	13%	37%	17%	36%	32%	32%	31%	27%	27%	37%	47%	29%	34%	41%	32%	57%	13%	60%	31%	26%	30%	39%
Republicans in the United States Congress	57%	53%	48%	49%	55%	43%	48%	63%	14%	64%	89%	49%	66%	54%	47%	57%	56%	51%	59%	54%	45%	60%	57%	37%	52%	13%	91%	29%	48%	48%	59%	53%
Democrats in the United States Congress	46%	51%	59%	62%	58%	62%	50%	48%	86%	51%	20%	59%	22%	50%	52%	50%	51%	52%	45%	55%	64%	40%	54%	65%	55%	85%	22%	78%	49%	47%	52%	58%
The United States	34%	26%	22%	20%	24%	18%	26%	35%	7%	30%	45%	25%	26%	31%	21%	31%	29%	28%	31%	24%	20%	27%	30%	18%	23%	7%	45%	19%	25%	25%	24%	26%
Russia	70%	87%	73%	86%	83%	77%	72%	87%	72%	82%	85%	83%	61%	68%	71%	78%	77%	81%	76%	74%	83%	74%	82%	78%	73%	73%	87%	61%	58%	71%	76%	87%
Iran	57%	82%	70%	89%	85%	76%	65%	76%	81%	72%	69%	80%	54%	64%	67%	73%	71%	72%	68%	70%	86%	64%	76%	79%	69%	80%	71%	71%	54%	67%	67%	83%
China	58%	85%	69%	86%	81%	76%	66%	80%	81%	75%	68%	81%	45%	64%	63%	72%	70%	75%	68%	69%	84%	65%	77%	78%	67%	80%	71%	66%	50%	67%	68%	85%



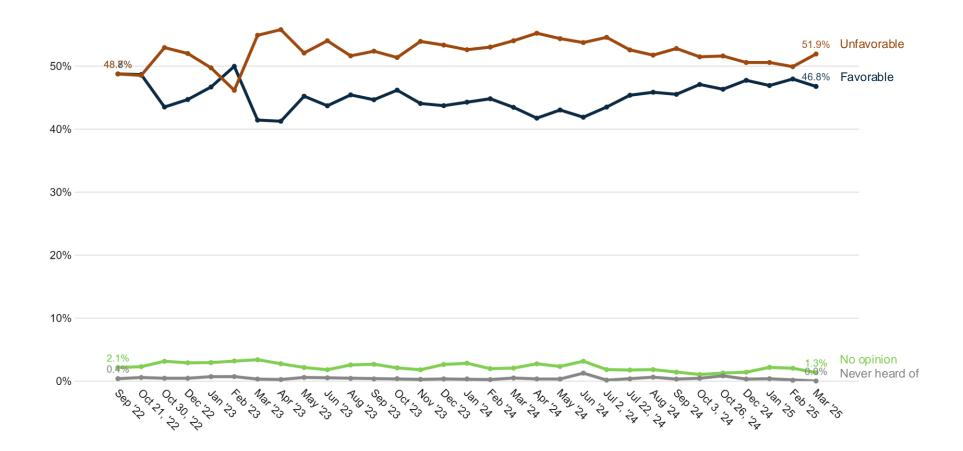
# Image: Donald Trump





Do you have a favorable or unfavorable opinion of Donald Trump?

### **Trend: Donald Trump Image**



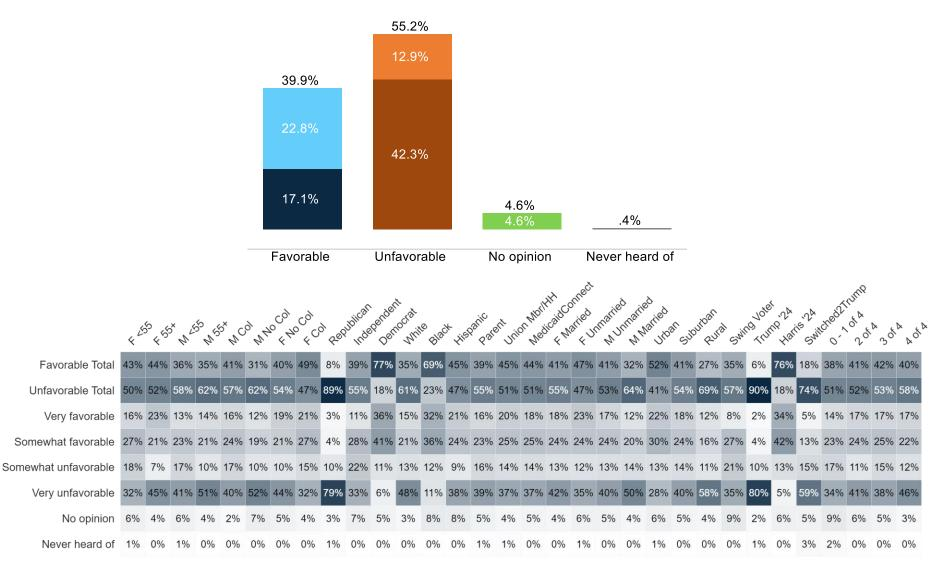


### Percent Change: Donald Trump Image (Feb '25 to Mar '25)

										<u>م</u>		<u>,</u> **						Hr,		, <i>6</i>	<u>ک</u>		•		**	5			TUMP		
	4	<sup>6</sup> 66	DX A	10° 10°	px c	,0, 1 <sup>1</sup>	0 <sup>6</sup> <sup>4</sup> <sup>4</sup>	ري ک ج	2 Per	ublice Inde	penor	Nhi	le Blac	Hist Hist	Paric	ant Unit	or HND	arrieu	nnart.	nmal.	arrieu	an Gul	utball	al Swit	NOT THIS	np Har	15 Swit	cheor,	01 <sup>0</sup> 20	A SO	AOIA
	-2%					-8%	2%	-5%	3%	-11%	-1%	0%	-5%	-5%	0%	-9%	-2%	0%	-3%	0%	0%	-4%	3%	-5%	-1%	-2%	-13%	-5%	-6%	-1%	1%
Unfavorable Total	3%	1%	1%	3%	-7%	10%	0%	4%	-3%	12%	2%	1%	9%	4%	1%	8%	2%	1%	5%	-1%	1%	5%	-4%	6%	1%	3%	16%	12%	7%	-2%	-1%
Very favorable	-4%	2%	-3%	-3%	5%	-10%	4%	-6%	-2%	-2%	-2%	0%	-5%	-4%	-4%	-3%	-2%	1%	-8%	0%	-1%	-3%	1%	-6%	-3%	-2%	-4%	0%	-6%	-8%	0%
Somewhat favorable	1%	-2%	3%	1%	2%	2%	-2%	2%	5%	-9%	1%	0%	0%	-1%	4%	-5%	0%	-1%	5%	0%	2%	-1%	3%	1%	3%	0%	-9%	-5%	0%	7%	1%
Somewhat unfavorable	1%	2%	2%	0%	-1%	2%	0%	3%	1%	2%	2%	0%	5%	1%	4%	4%	2%	1%	-1%	2%	1%	2%	0%	2%	1%	1%	7%	3%	0%	-1%	2%
Very unfavorable	2%	-1%	-1%	3%	-6%	8%	0%	1%	-3%	11%	0%	0%	4%	3%	-3%	4%	0%	1%	6%	-2%	0%	3%	-3%	4%	-1%	2%	9%	9%	8%	-1%	-3%
No opinion	0%	-1%	-1%	-1%	0%	-2%	-1%	1%	0%	-2%	0%	0%	-5%	1%	-1%	0%	0%	-1%	-3%	1%	-1%	-1%	0%	-1%	0%	-1%	-3%	-7%	-1%	3%	0%
Never heard of	0%	0%	0%	0%	0%	0%	0%	0%	0%	0%	0%	0%	0%	0%	0%	0%	0%	0%	0%	0%	0%	0%	0%	0%	0%	0%	0%	0%	0%	0%	0%



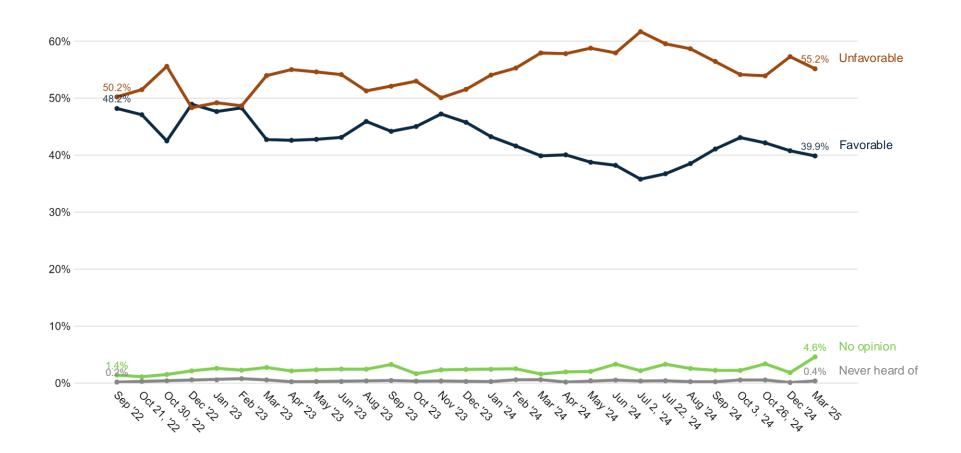
### Image: Joe Biden





Do you have a favorable or unfavorable opinion of Joe Biden?

#### **Trend: Joe Biden Image**



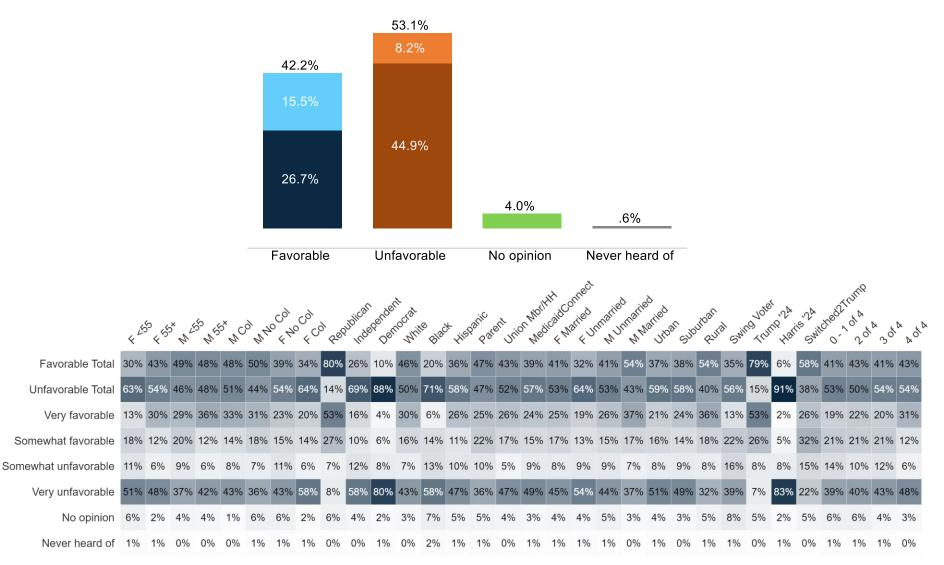


### Percent Change: Joe Biden Image (Dec '24 to Mar '25)

	4 LE	<sub>ب</sub> ې گوې	× ×		ox C	,0 1 H	0 60 <sup>0</sup>		a contraction	ublicar	pender	nocrat	le plat	× 11155	partic pare	ant	on Morth	arried	hmatrie	onnarite MNN	arried	angulo	utban .	al guilt	Notes		,2 <sup>A</sup>	, ot A	له م	A
Favorable Total			3%	-1%		0%			2%	6%		-2%		-2%				-3%		0%		-1%							14%	
Unfavorable Total	-3%	2%	-7%	-1%	-3%	-5%	-1%	1%	-4%	-10%	3%	0%	-7%	-6%	-3%	0%	-1%	-1%	-6%	-2%	-5%	-2%	1%	-4%	-4%	-1%	2%	-11%	-17%	2%
Very favorable	-5%	-4%	0%	-1%	-1%	0%	-5%	-4%	1%	-2%	-6%	-1%	-13%	-6%	-3%	-5%	-5%	-3%	-1%	-1%	-3%	-2%	-4%	-3%	0%	-4%	-10%	3%	5%	-4%
Somewhat favorable	4%	1%	2%	0%	2%	0%	3%	0%	1%	7%	-1%	-1%	15%	3%	1%	2%	4%	0%	3%	1%	3%	1%	1%	2%	1%	1%	2%	3%	9%	0%
Somewhat unfavorable	6%	0%	-1%	1%	0%	-1%	3%	2%	2%	0%	2%	2%	0%	-3%	1%	2%	3%	2%	-1%	1%	-1%	2%	2%	0%	4%	-1%	4%	-2%	0%	2%
Very unfavorable	-9%	2%	-6%	-2%	-3%	-4%	-4%	-1%	-6%	-10%	1%	-2%	-7%	-3%	-4%	-2%	-4%	-3%	-5%	-3%	-4%	-4%	0%	-4%	-7%	0%	-2%	-9%	-17%	0%
No opinion	3%	2%	4%	2%	1%	5%	3%	2%	1%	4%	3%	2%	6%	8%	4%	3%	2%	3%	3%	2%	5%	3%	1%	6%	1%	4%	5%	4%	3%	2%
Never heard of	0%	0%	1%	0%	0%	0%	0%	0%	1%	0%	0%	0%	0%	0%	1%	1%	0%	0%	0%	0%	1%	0%	0%	0%	1%	0%	2%	0%	0%	0%



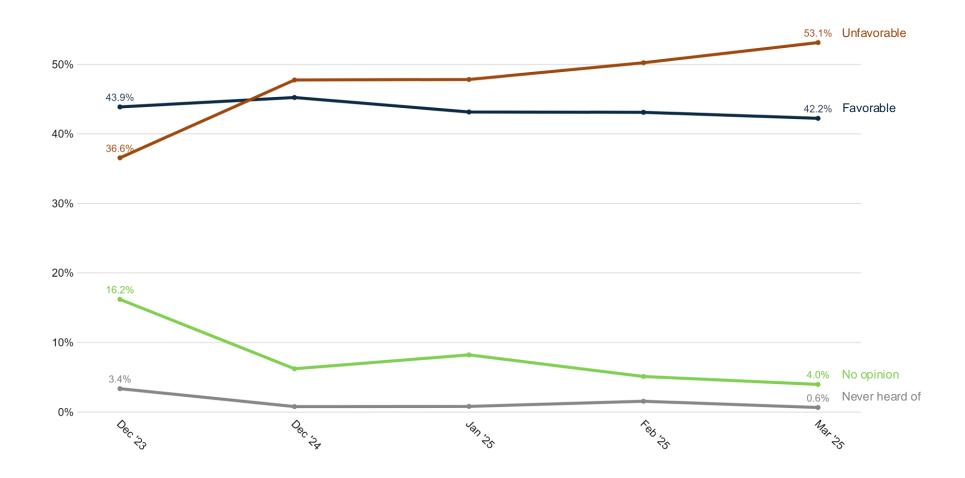
### Image: Elon Musk





Do you have a favorable or unfavorable opinion of Elon Musk?

### Trend: Elon Musk Image



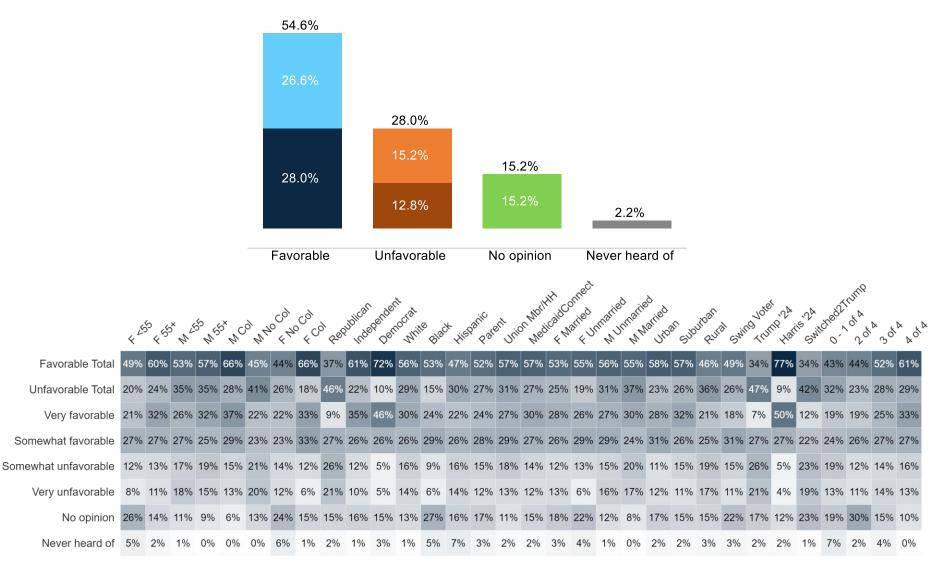


### Percent Change: Elon Musk Image (Feb '25 to Mar '25)

										~		ň.					al and	<sup>th</sup>		6	20 x				*6	\$ .		.0	TUMP		
	4	\$ <sup>5</sup>	ox N	100 M	6× ~ C	0 N	,0 4 40 CO1	ی ک ک	3 Per	ublico.	pende Der	Nhi	le Bla	His	Paric	ant Unit	OL HUD	arrieo	nnarti M	nman N	Jarrieu Urb	argur	utban Pur	al Swit	Not Vot	up Har	ins Swit	chedr.	01 <sup>№</sup> 20	م م	ACA
Favorable Total	0%	2%	-1%	-5%	7%	-12%	3%	-1%	2%	-9%	0%	0%	-6%	-2%	1%	-3%	0%	3%	-5%	-2%	-1%	-3%	3%	-6%	-1%	-2%	-5%	2%	-4%	-3%	0%
Unfavorable Total	5%	1%	0%	5%	-6%	11%	3%	2%	-1%	12%	1%	2%	14%	1%	-1%	5%	1%	4%	4%	2%	1%	6%	-1%	8%	2%	4%	10%	14%	2%	4%	1%
Very favorable	-4%	5%	0%	3%	8%	-5%	3%	-2%	3%	-1%	-1%	2%	-7%	5%	-1%	-1%	0%	2%	-3%	4%	-2%	-1%	6%	-2%	3%	-2%	-3%	-1%	-2%	-4%	3%
Somewhat favorable	4%	-3%	-1%	-7%	-1%	-7%	0%	0%	-1%	-7%	1%	-2%	1%	-7%	2%	-1%	0%	1%	-2%	-5%	1%	-2%	-3%	-4%	-3%	0%	-2%	3%	-2%	1%	-3%
Somewhat unfavorable	0%	0%	-1%	0%	-2%	1%	1%	-1%	0%	0%	0%	-1%	6%	1%	1%	-2%	-1%	1%	-2%	1%	-1%	1%	-1%	-1%	1%	-1%	-7%	3%	-6%	1%	1%
Very unfavorable	4%	1%	1%	5%	-4%	10%	2%	3%	-1%	12%	2%	3%	7%	0%	-2%	7%	2%	3%	6%	1%	2%	5%	0%	9%	2%	4%	17%	11%	8%	3%	0%
No opinion	-2%	-3%	1%	-1%	-1%	2%	-4%	-1%	0%	-2%	0%	-1%	-3%	2%	1%	-1%	-2%	-3%	1%	0%	1%	-2%	-1%	0%	-1%	-1%	-5%	-9%	1%	-1%	0%
Never heard of	-2%	0%	0%	0%	0%	0%	-2%	0%	-1%	-1%	0%	-1%	-5%	-1%	0%	-1%	0%	-4%	0%	0%	0%	-1%	-1%	-2%	0%	-1%	0%	-6%	0%	-1%	-1%



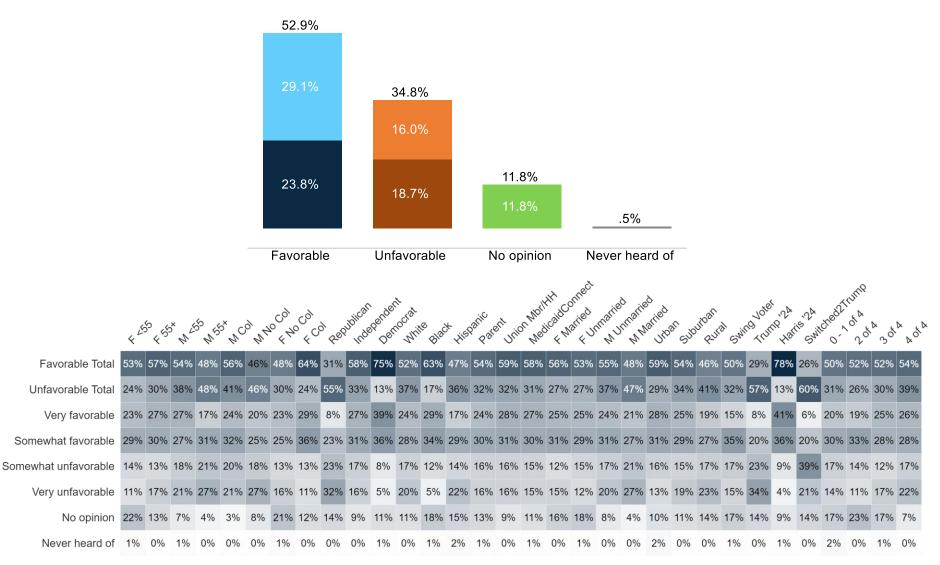
### Image: North Atlantic Treaty Organization (NATO)





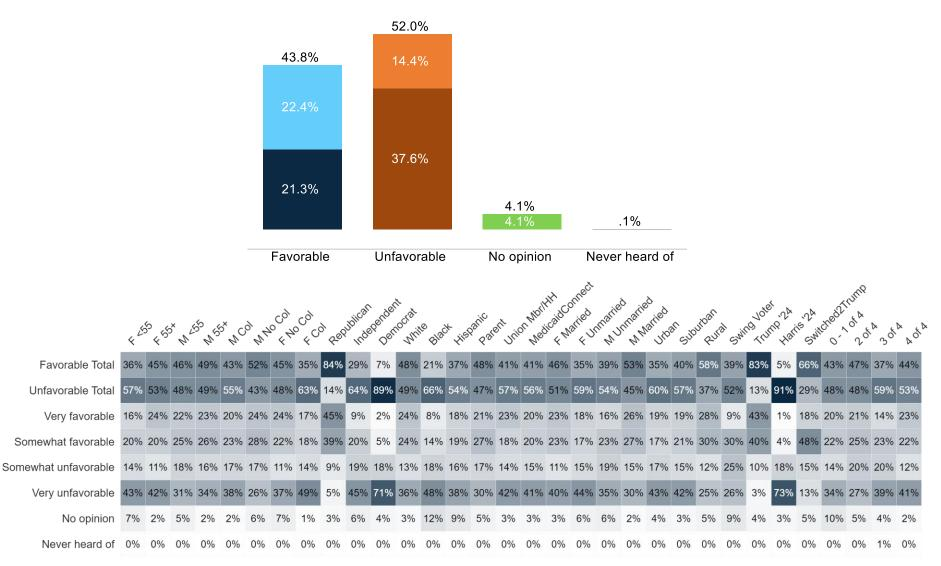


## Image: United Nations (UN)





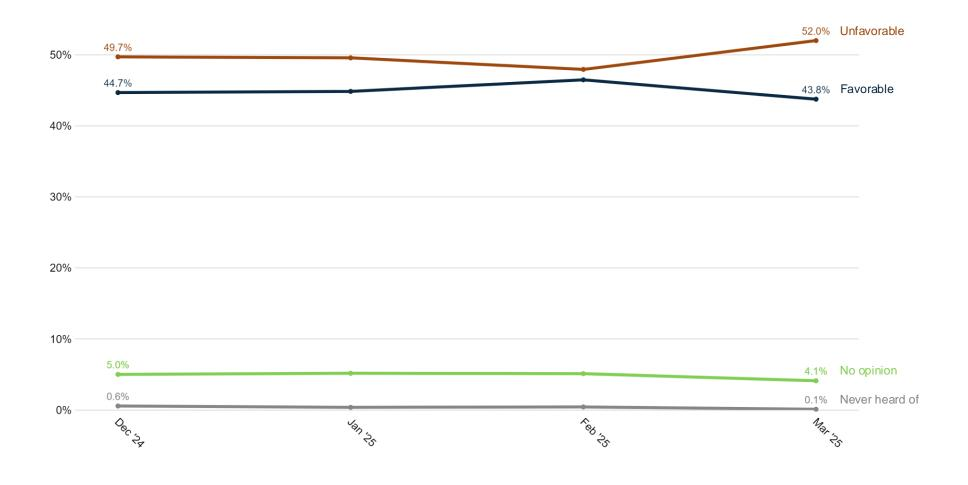
### Image: Republicans in the United States Congress







## **Trend: Republicans in the United States Congress Image**



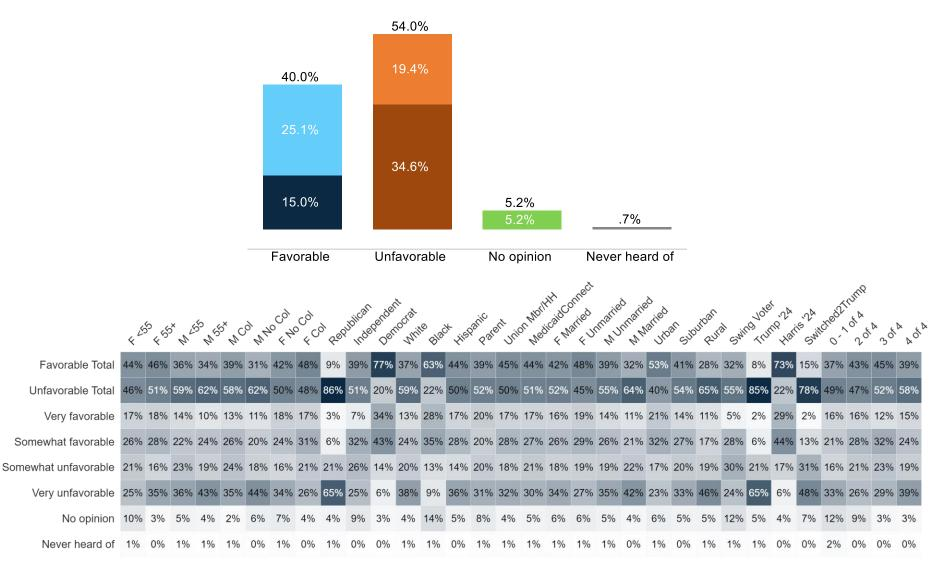


# **Percent Change: Republicans in the United States Congress Image (Feb '25 to Mar '25)**

										-		Ň.,					j.	HH.	.0	6	<sub>ک</sub> ې (				.0	\$.		~	TUMP		
	4	<sup>ب</sup> ې د بې	NX NY	100 M	р х х с	0 1 N	000 V	° <0°	2 Per	ublica.	Pende	Nhit	Blac	t His	Paric Pare	ant Unif	SUL HUD	arried FUS	nnarn.	nman.	ad uno	an Sulp	utban Put	al Swit	10 JUL	np Har	15 2A Swit	chedit	of A 2 of	<sup>™</sup> <sup>o</sup>	ACTA
Favorable Total		-1%			1%				-3%					-6%			-2%				-4%	-2%	-3%	-8%	-2%	-4%	1%	0%	-2%	-10%	-2%
Unfavorable Total	4%	3%	1%	8%	-2%	10%	1%	6%	2%	7%	4%	3%	9%	3%	1%	11%	3%	4%	5%	4%	6%	5%	1%	10%	3%	6%	11%	7%	5%	10%	3%
Very favorable	-2%	3%	2%	-2%	3%	-3%	3%	-2%	0%	1%	-1%	1%	-4%	3%	-1%	0%	2%	-1%	-3%	2%	0%	2%	-3%	-2%	1%	-1%	-5%	0%	-5%	-4%	3%
Somewhat favorable	-1%	-4%	-3%	-4%	-2%	-5%	-2%	-3%	-3%	-4%	-2%	-2%	-3%	-9%	1%	-6%	-3%	-1%	-3%	-4%	-4%	-4%	0%	-6%	-3%	-2%	5%	0%	4%	-6%	-5%
Somewhat unfavorable	0%	-1%	2%	4%	3%	3%	-1%	0%	3%	-1%	1%	0%	0%	7%	3%	4%	-1%	1%	5%	2%	6%	-1%	1%	5%	3%	0%	1%	-3%	4%	0%	1%
Very unfavorable	3%	5%	-1%	4%	-5%	7%	2%	6%	0%	8%	3%	3%	9%	-5%	-2%	7%	4%	3%	0%	2%	0%	6%	0%	5%	0%	6%	10%	10%	2%	10%	1%
No opinion	-1%	-2%	1%	-1%	0%	-1%	-1%	-2%	0%	-3%	0%	-1%	-1%	4%	-1%	-3%	-2%	-1%	1%	-1%	-1%	-2%	2%	-2%	0%	-1%	-10%	-4%	-3%	-1%	-1%
Never heard of	0%	-1%	-1%	0%	0%	-1%	-1%	0%	0%	-1%	0%	0%	-2%	0%	0%	-1%	0%	-1%	-1%	0%	-1%	0%	0%	-1%	0%	0%	-2%	-3%	0%	1%	0%



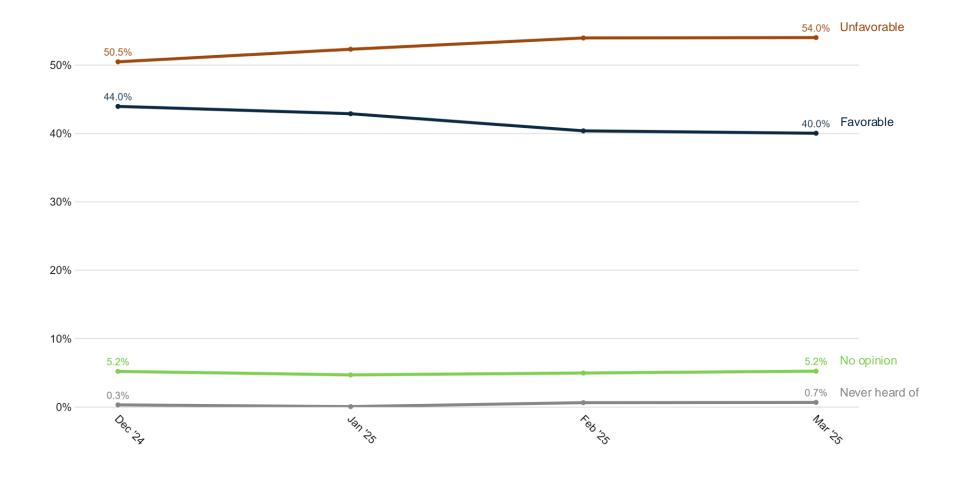
### **Image: Democrats in the United States Congress**







## **Trend: Democrats in the United States Congress Image**





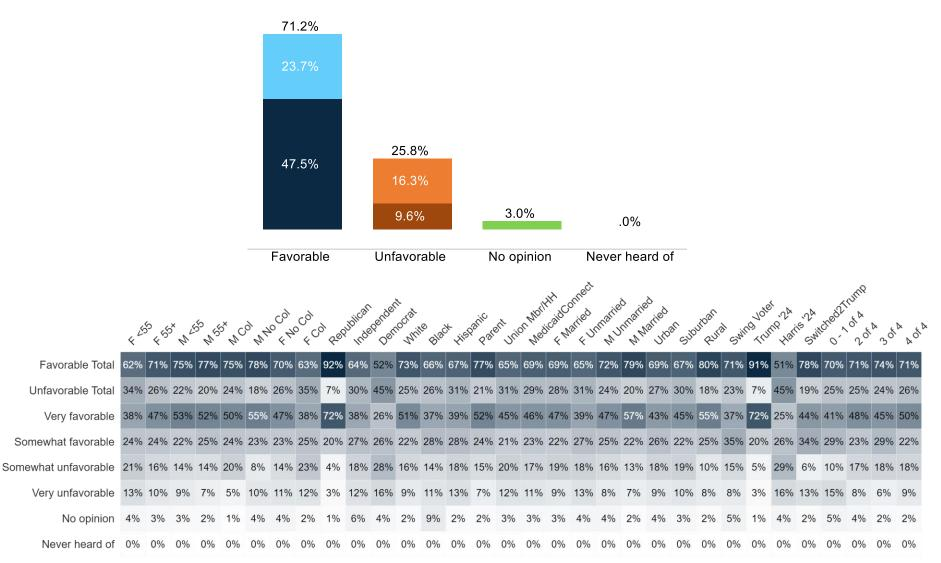
# **Percent Change: Democrats in the United States Congress** Image (Feb '25 to Mar '25)

												*					Ś	Hr.		۵.,	6					\$		~	TUMP		
	4	<sup>ب</sup> ې د بې	N N	10° N	ox N	0/1/	° < ~	رم م ب	Per	ublicat Inde	pende Der	NIN	le Blac	Hist	Paric Pare	ant Unit	on Mor	HHA Barried	nnarite M	nmatti	arried Urbs	angun	urban Pur	al Swit	NOTE TUT	.12A .12A	is 2ª Swit	chedi	01 <sup>№</sup> 20	` <sup>`</sup> ~~^^	AOIA
	-3%					1%	-2%				-5%							-1%			-1%	0%						-13%	10%	8%	-2%
Unfavorable Total	0%	1%	2%	-2%	1%	-2%	1%	0%	-2%	-6%	5%	-1%	0%	2%	-1%	1%	-2%	2%	0%	-1%	0%	0%	-1%	-3%	-1%	1%	12%	11%	-8%	-4%	1%
Very favorable	-2%	-1%	-2%	-2%	-3%	-2%	-4%	2%	1%	1%	-6%	0%	-11%	-5%	3%	-1%	-1%	-2%	-1%	-3%	-4%	-3%	2%	-1%	-1%	-4%	-6%	-4%	3%	-4%	-2%
Somewhat favorable	-1%	4%	-1%	4%	0%	3%	3%	-1%	1%	6%	1%	1%	5%	2%	-6%	4%	2%	1%	2%	1%	3%	3%	-2%	3%	0%	2%	1%	-8%	7%	13%	1%
Somewhat unfavorable	0%	0%	5%	1%	3%	2%	-1%	0%	1%	-1%	3%	1%	5%	-8%	3%	0%	0%	0%	6%	1%	4%	-1%	2%	-2%	3%	0%	2%	-3%	0%	-2%	3%
Very unfavorable	0%	1%	-3%	-4%	-2%	-4%	2%	-1%	-4%	-4%	2%	-1%	-5%	10%	-4%	1%	-2%	2%	-6%	-2%	-4%	1%	-3%	-1%	-4%	1%	10%	14%	-8%	-2%	-2%
No opinion	3%	-3%	2%	0%	1%	1%	0%	-1%	1%	0%	0%	-1%	6%	2%	3%	-3%	0%	-1%	0%	2%	0%	0%	0%	2%	1%	0%	-4%	3%	-2%	-4%	0%
Never heard of	0%	0%	0%	0%	1%	-1%	0%	0%	1%	-1%	0%	0%	0%	-1%	0%	-1%	0%	-1%	0%	0%	0%	0%	0%	-1%	0%	0%	-3%	-1%	0%	-1%	0%



2

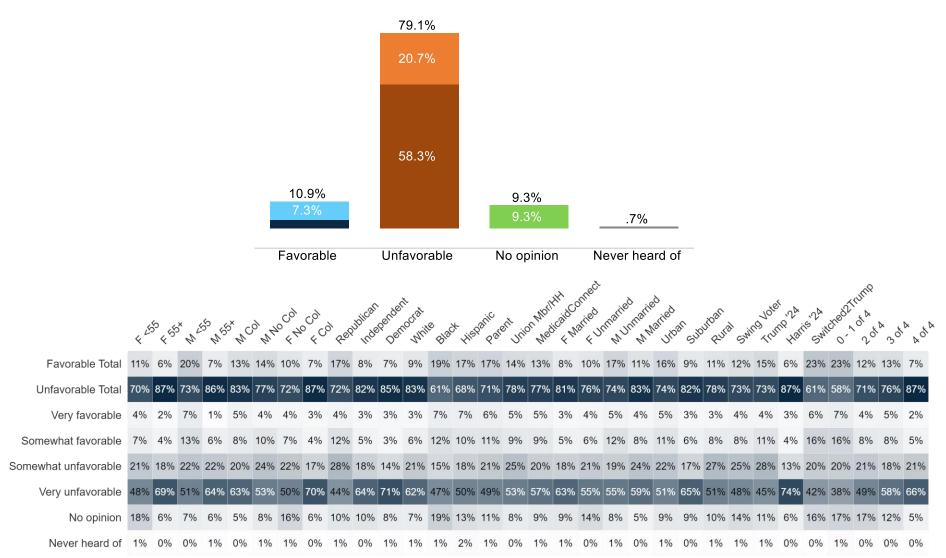
### **Image: The United States**





Do you have a favorable or unfavorable opinion of The United States?

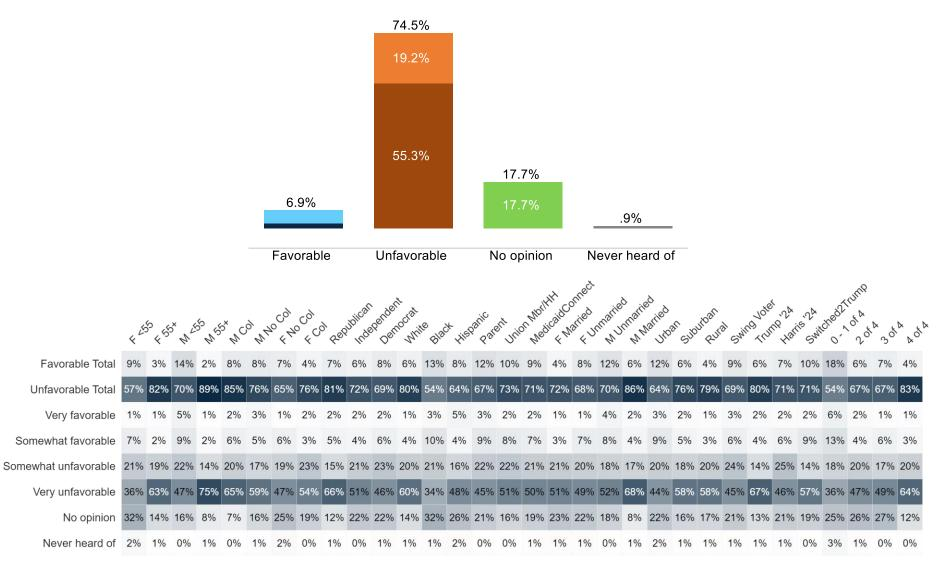
## Image: Russia





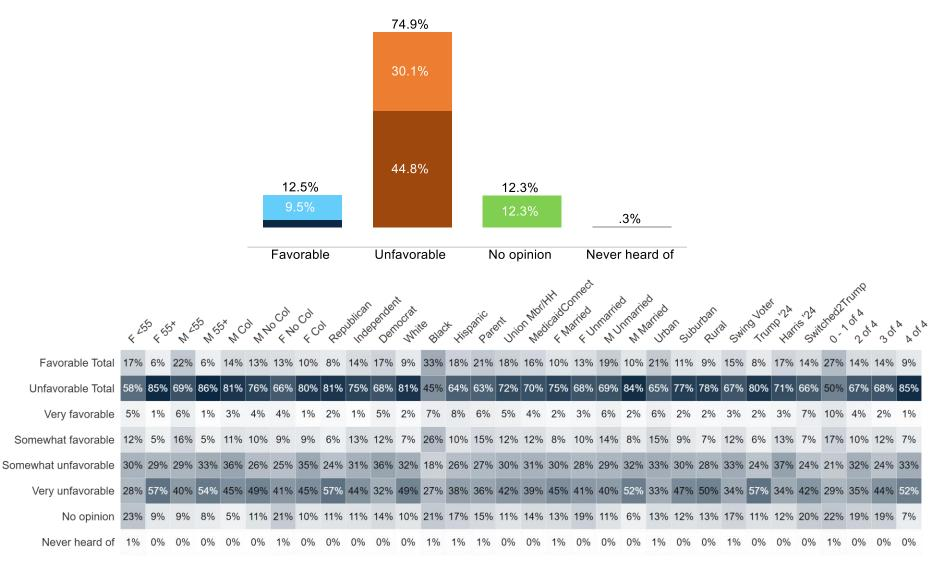
Do you have a favorable or unfavorable opinion of Russia?

## Image: Iran



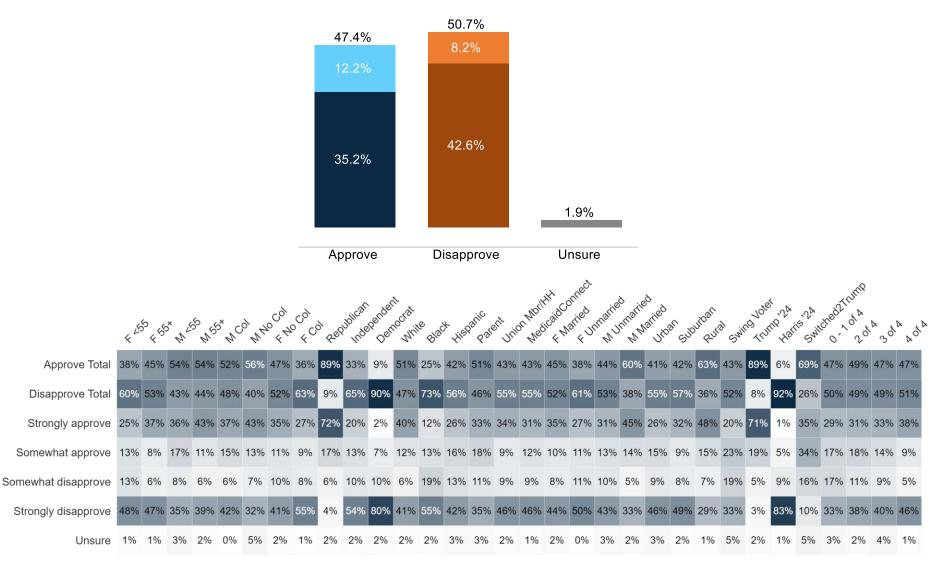


# Image: China





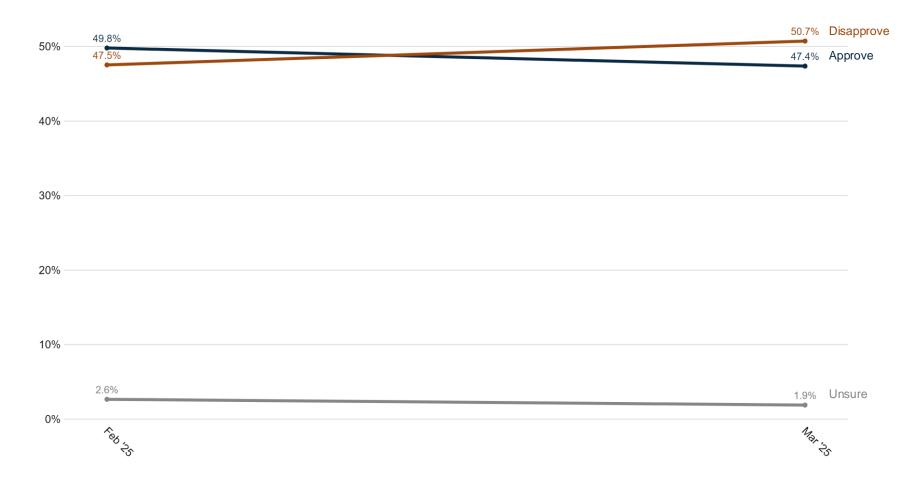
# Trump Job Approval





Do you approve or disapprove of the job Donald Trump is doing as President?

# Trend: Trump Job Approval



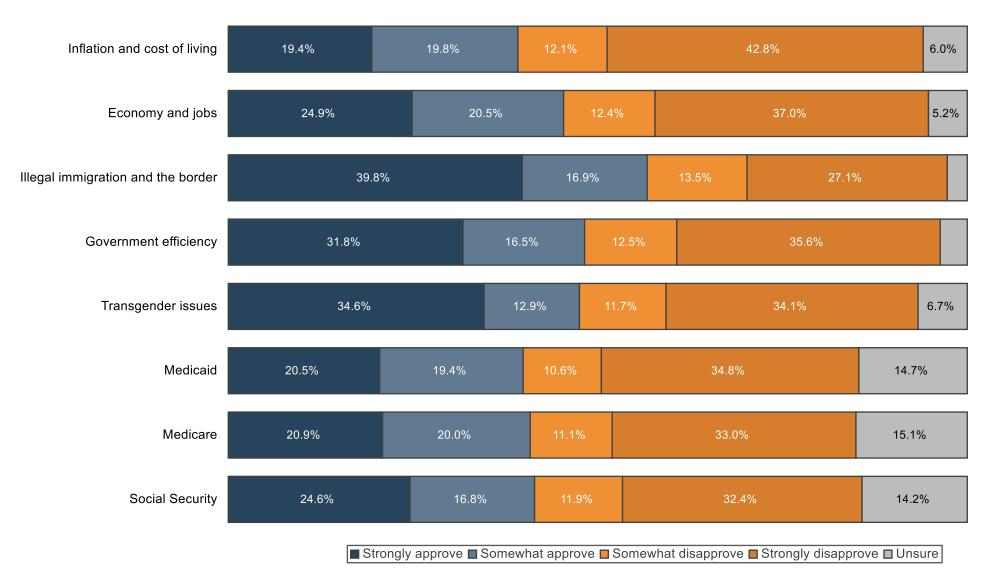


## Percent Change: Trump Job Approval (Feb '25 to Mar '25)

												×.					Ň	H1	.0	6	,δ				-0	\$.		<u>`</u>	ITUMP		
	4 LE	<sub>ک</sub> ې درې	× ~ ~	10° N	<sup>ox</sup> <sup>N</sup> C	0 1	° < ~	رم م	2) 4eg	ublication inde	pende Der	Nhi	le Blac	Hist	Paric Pare	ant Unit	or MOI	arried FU	nnarn NU	nman N	Jarrieo Urbs	an Sult	urban Rur	al Swit	NOR LIN	IN Har	ins Swit	chedil	, d ~ ( ) ~	م م	ACA
Approve Total	-2%	-3%	-1%	-5%	6%	-10%	0%	-5%	-1%	-9%	-1%	-3%	-2%	1%	0%	-9%	-5%	1%	-11%	2%	2%	-6%	1%	-7%	-4%	-1%	-12%	-5%	-7%	-3%	0%
Disapprove Total	4%	3%	1%	5%	-4%	9%	2%	4%	0%	12%	2%	4%	5%	-1%	0%	9%	4%	2%	11%	-2%	-1%	7%	0%	9%	3%	2%	12%	11%	6%	1%	1%
Strongly approve	-2%	-2%	0%	-4%	4%	-8%	2%	-6%	-2%	-4%	-2%	-2%	-1%	-3%	-4%	-1%	-5%	2%	-6%	0%	-1%	-2%	-3%	-4%	-5%	-1%	0%	6%	-7%	-2%	-2%
Somewhat approve	0%	-1%	-1%	0%	1%	-2%	-1%	1%	1%	-4%	1%	-1%	0%	4%	4%	-8%	1%	-1%	-5%	2%	3%	-4%	4%	-4%	0%	0%	-12%	-11%	0%	0%	1%
Somewhat disapprove	4%	3%	0%	0%	-1%	0%	2%	4%	2%	2%	1%	1%	2%	4%	2%	3%	5%	2%	3%	-3%	2%	2%	1%	6%	3%	0%	9%	6%	1%	0%	1%
Strongly disapprove	0%	0%	1%	6%	-3%	9%	-1%	0%	-2%	10%	1%	2%	3%	-5%	-2%	6%	0%	-1%	8%	0%	-3%	5%	-2%	3%	1%	2%	3%	5%	5%	1%	0%
Unsure	-2%	0%	0%	-1%	-2%	1%	-2%	0%	1%	-4%	-1%	0%	-3%	0%	0%	0%	0%	-2%	-1%	0%	-1%	-1%	-1%	-2%	1%	-1%	0%	-6%	1%	2%	-1%



## **Issues Approval**



Please select whether you approve or disapprove of how President Donald Trump is handling each of the following issues.



## **Issues Approval Heatmap - Approve**

															A	٩р																
	4 <sup>2</sup>	بې مې	A o	10 N 10	2× ~ ~	0,14	10 CO	° ¢°	3 P.e.	publication	apender	nt nocrat	le pla	<sup>34</sup> His	Paric	ant	on Mer	http://www.	onnect	Inarit	nmarin MM	arried Urb	angun	urban Ruf	al Swi	ng Vote	ar 24	is Swith	iched?	Trump of A	<sup>ک</sup> <sub>ک</sub> رم	ACIA
Inflation and cost of living	33%	34%	47%	44%	44%	47%	36%	31%	72%	27%	9%	42%	22%	41%	44%	36%	36%	37%	30%	38%	51%	35%	35%							38%	32%	40%
Economy and jobs	37%	41%	54%	51%	48%	57%	43%	35%	81%	33%	13%	48%	29%	43%	53%	42%	42%	42%	36%	46%	57%	43%	41%	56%	42%	81%	11%	61%	47%	48%	37%	45%
Illegal immigration and the border	45%	56%	62%	66%	60%	67%	55%	45%	89%	50%	23%	59%	44%	51%	58%	55%	54%	53%	48%	55%	69%	52%	52%	69%	60%	91%	23%	82%	57%	62%	54%	56%
Government efficiency	39%	46%	56%	53%	53%	56%	46%	39%	84%	37%	14%	51%	31%	46%	55%	46%	45%	47%	38%	50%	58%	43%	45%	58%	46%	85%	12%	63%	51%	48%	43%	49%
Transgender issues	41%	44%	53%	54%	52%	54%	46%	38%	77%	38%	20%	48%	41%	49%	55%	46%	46%	44%	42%	45%	59%	46%	43%	58%	49%	78%	17%	71%	48%	44%	48%	48%
Medicaid	34%	37%	44%	45%	43%	47%	41%	30%	69%	28%	14%	41%	28%	42%	44%	41%	39%	37%	34%	40%	48%	38%	36%	48%	32%	69%	12%	47%	49%	36%	35%	40%
Medicare	32%	39%	48%	46%	43%	50%	40%	31%	71%	27%	15%	43%	28%	41%	46%	41%	39%	37%	34%	41%	51%	41%	36%	50%	32%	70%	13%	47%	46%	39%	33%	41%
Social Security	34%	39%	46%	48%	45%	49%	42%	31%	72%	30%	13%	44%	26%	40%	47%	38%	39%	38%	36%	39%	52%	40%	37%	52%	34%	72%	12%	50%	46%	40%	35%	42%

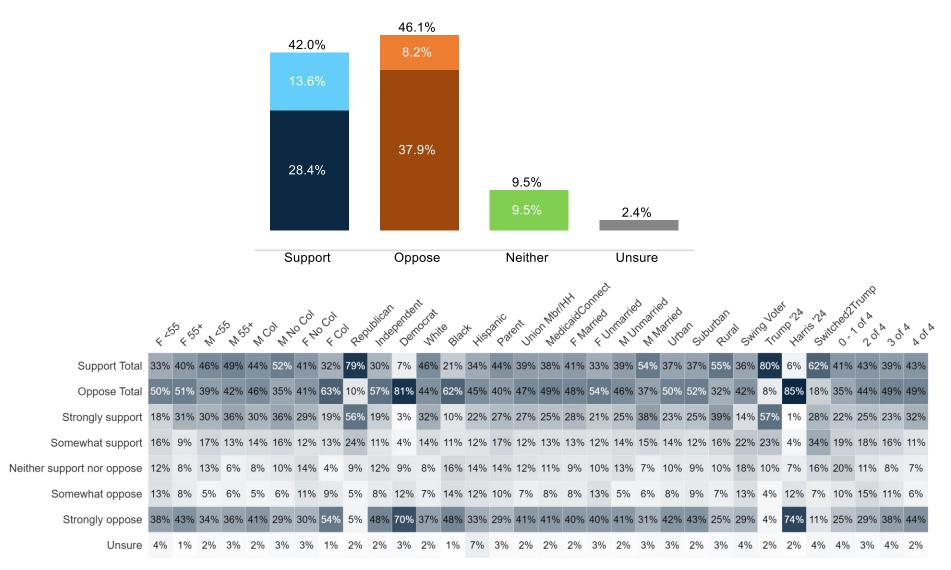


## **Issues Approval Heatmap - Disapprove**

															Di		pro															
	4 <sup>2</sup>	بې بې	ox M	10 N 10	is NC	0 N	° < <sup>4</sup>	ري م ک	o Per	ublication inde	pende	nocrat nocrat	e Bla	ot His	Partic Par	ent Unit	or Mer	hith cald	onnect	in M	ad north	anied Urb	arsur	Jurban Ruf	al Shi	ng Vot	ar 24	its Swi	iched?	Trump of A	× ~ ~ ~	A CTA
Inflation and cost of living	61%	58%	49%	50%	54%	46%	55%	64%	20%	66%	89%	52%	76%	54%	51%	60%	59%	57%	61%	58%	44%	60%	59%	43%	57%	19%	90%	40%	50%	53%	60%	56%
Economy and jobs	57%	53%	43%	44%	49%	38%	50%	60%	12%	60%	85%	46%	69%	53%	43%	52%	53%	51%	58%	50%	39%	52%	55%	37%	48%	12%	87%	29%	48%	46%	49%	51%
Illegal immigration and the border	51%	42%	37%	31%	39%	30%	41%	53%	9%	47%	73%	38%	51%	47%	38%	42%	43%	44%	48%	42%	29%	44%	46%	28%	36%	8%	74%	17%	39%	36%	41%	42%
Government efficiency	56%	51%	42%	42%	46%	39%	48%	59%	12%	58%	82%	45%	67%	48%	41%	52%	51%	49%	58%	48%	38%	53%	52%	37%	47%	11%	85%	28%	42%	46%	52%	49%
Transgender issues	52%	50%	41%	38%	44%	35%	46%	58%	17%	53%	74%	46%	52%	41%	38%	48%	48%	51%	51%	45%	36%	45%	52%	35%	40%	15%	78%	18%	40%	47%	44%	47%
Medicaid	55%	45%	42%	39%	45%	36%	44%	56%	12%	57%	78%	42%	66%	47%	43%	48%	50%	46%	53%	45%	37%	51%	49%	35%	45%	11%	80%	27%	41%	44%	43%	47%
Medicare	55%	43%	40%	38%	44%	34%	43%	55%	12%	54%	75%	41%	65%	47%	42%	49%	49%	45%	52%	45%	35%	48%	48%	33%	44%	12%	76%	29%	43%	41%	44%	45%
Social Security	53%	43%	44%	38%	43%	38%	43%	52%	10%	54%	78%	40%	68%	51%	41%	51%	50%	44%	51%	50%	35%	50%	48%	33%	44%	11%	78%	30%	40%	43%	46%	45%



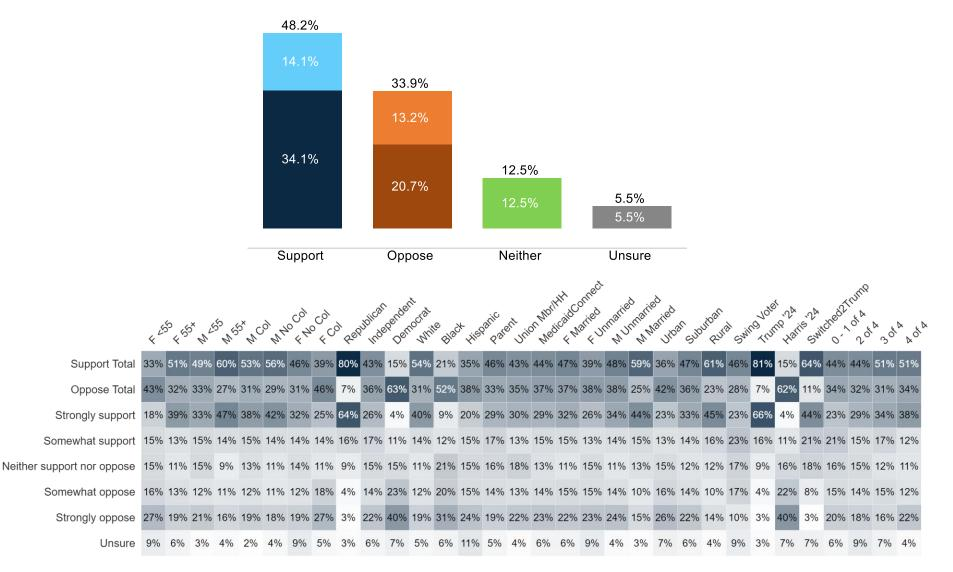
### **Federal Agencies Accountable EO**



Do you support or oppose President Donald Trump's executive order requiring all federal agencies, including previously independent ones, to be directly accountable to the President?



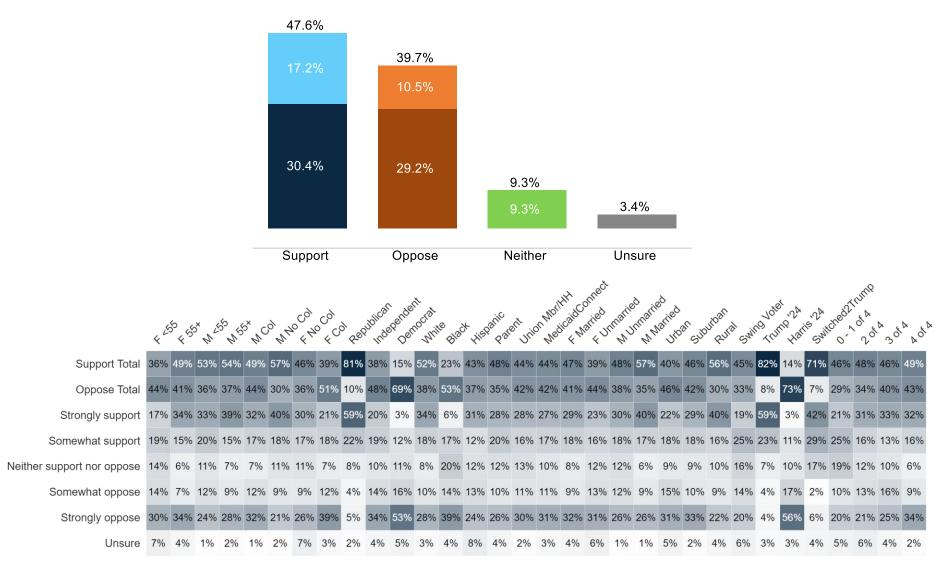
# Title 42 EO



Do you support or oppose the Trump administration's plan to reinstate the Title 42 policy, allowing the expulsion of migrants at the U.S. border on public health grounds?

CYGNAL

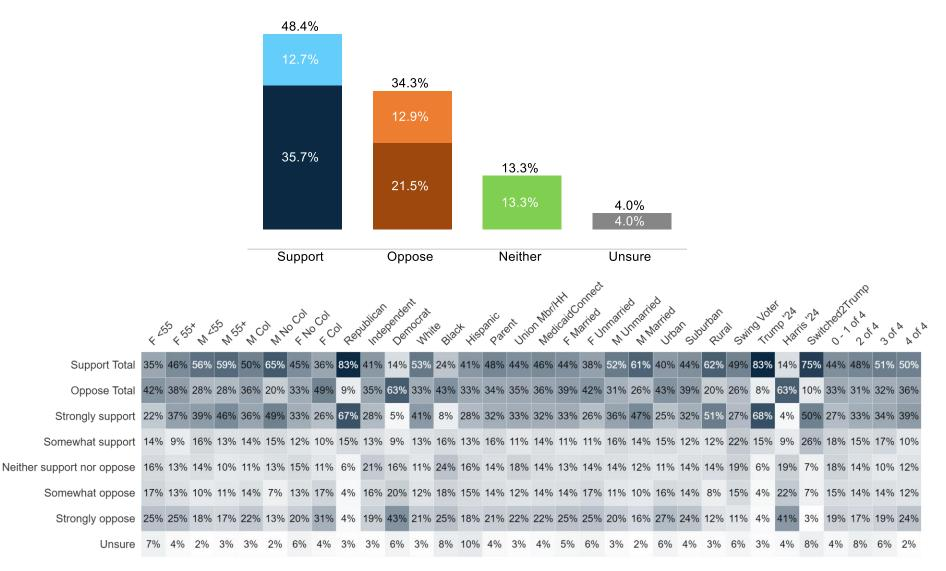
# **Putin Negotiations**



Do you support or oppose President Trump's initiative to engage in direct negotiations with Russian President Vladimir Putin to seek a resolution to the ongoing war in Ukraine?



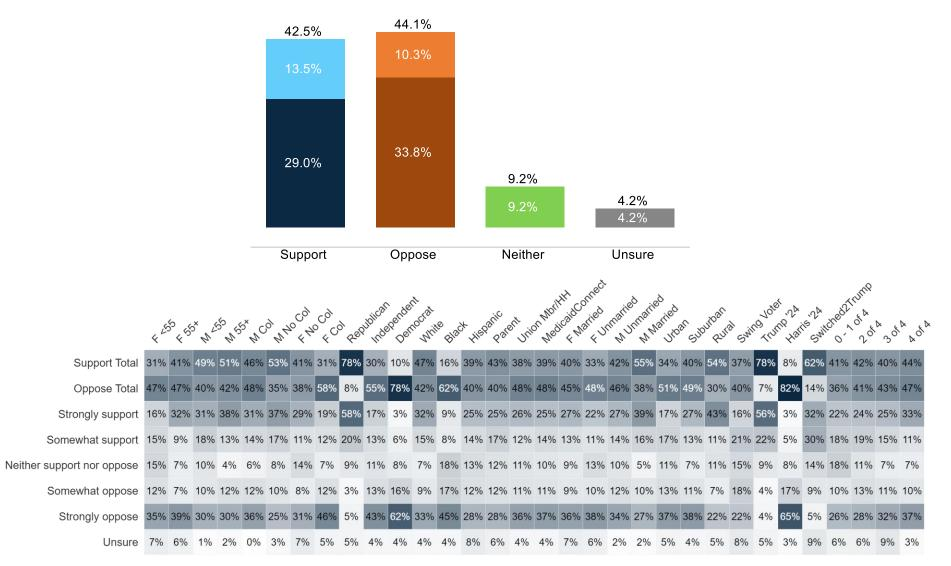
# Second Amendment EO



Do you support or oppose President Trump's executive order emphasizing the protection of Second Amendment rights, aiming to prevent infringements on the right to bear arms?



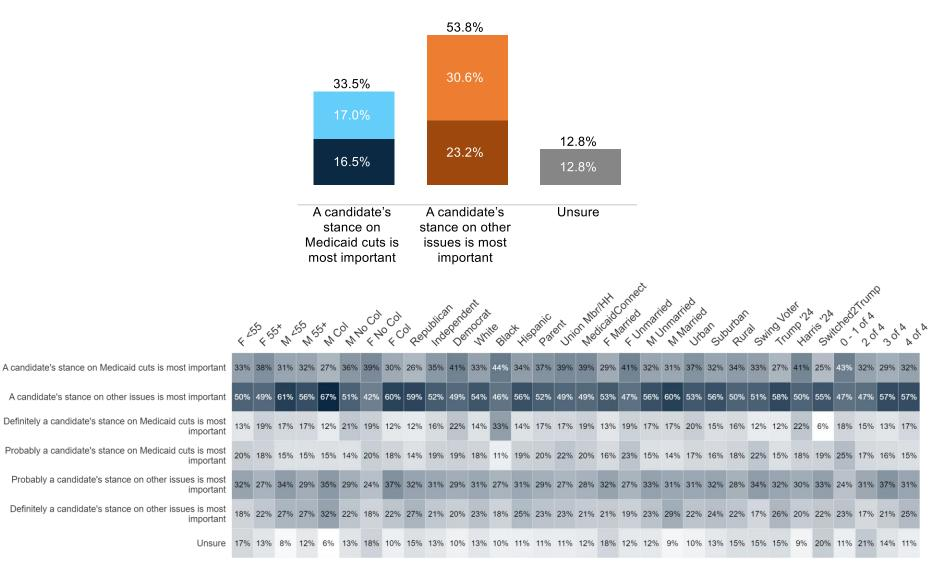
# **UN Funding EO**



Do you support or oppose President Trump's executive order to withdraw the United States from and cessation of funding to specific United Nations organizations, citing actions contrary to U.S. interests and values?



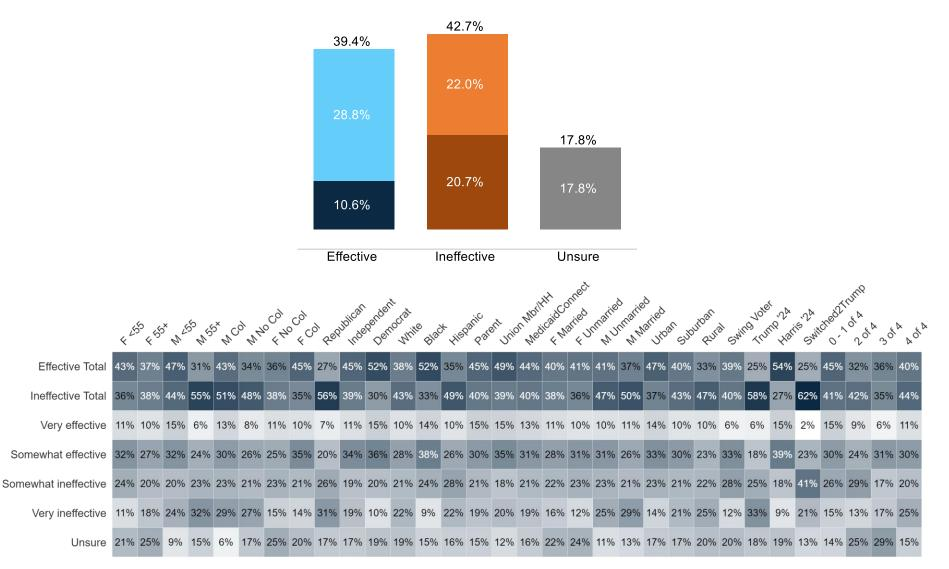
### **Medicaid vs Other Issues**



When deciding who to support for Congress, is a candidate's stance on Medicaid cuts the most important factor in your support, or is a candidate's stance on other issues most important?



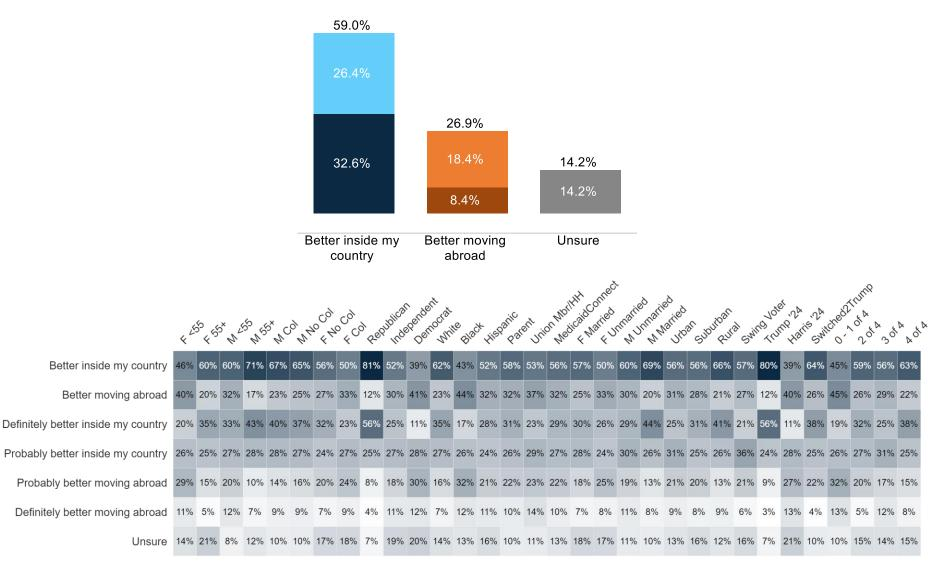
# **NGO Effectiveness**



How effective or ineffective are international non-government organizations in addressing global challenges?



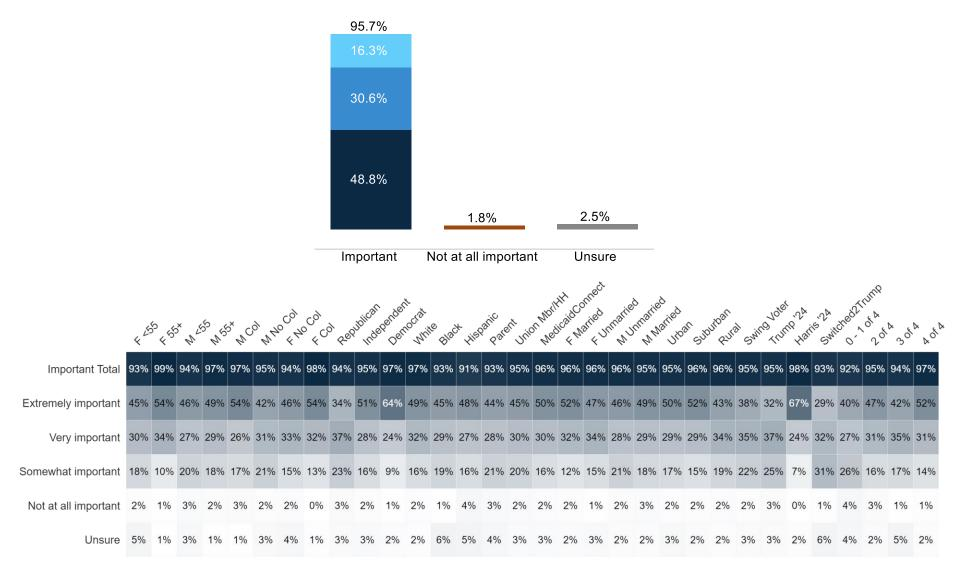
# **Economic Opportunities**



Over the next five years, do you think your personal economic opportunities are strongest inside the U.S., or do you think you would have better economic opportunities by moving abroad?



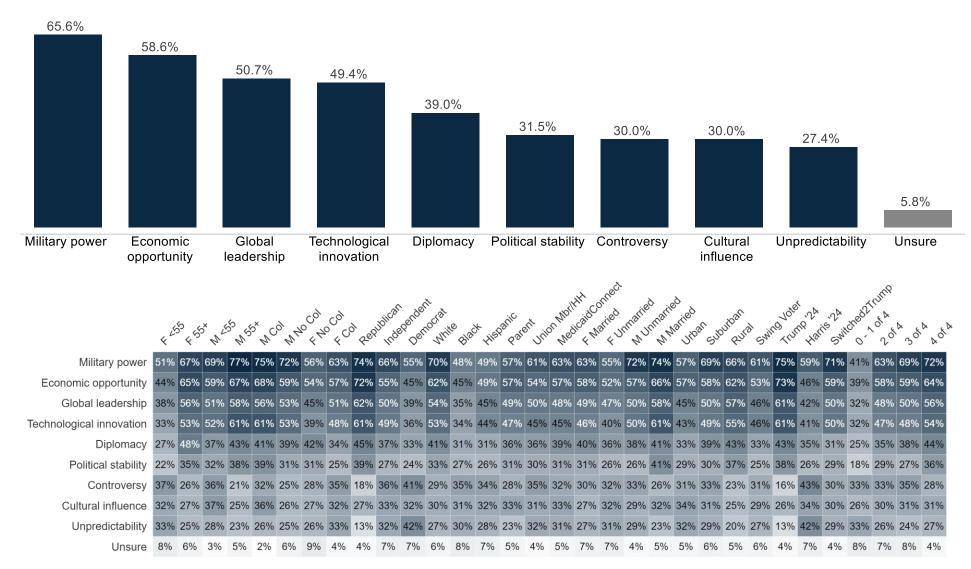
### **International Importance**





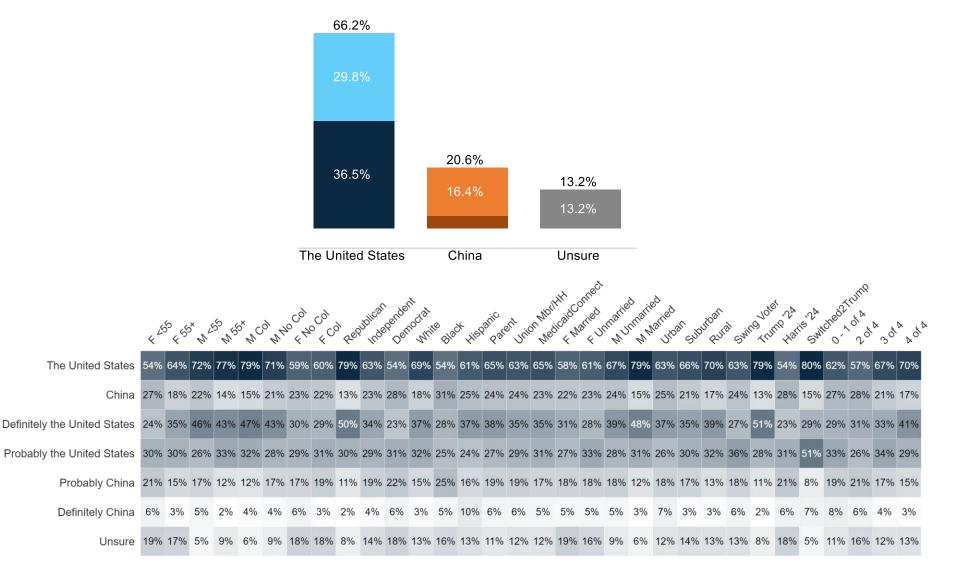


## **U.S.** Qualities



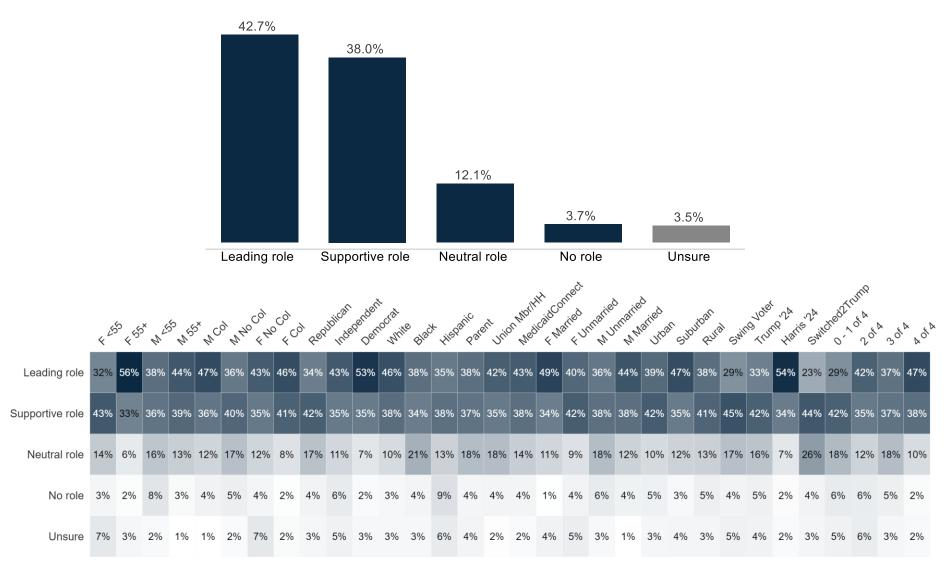


# **Global Superpower**





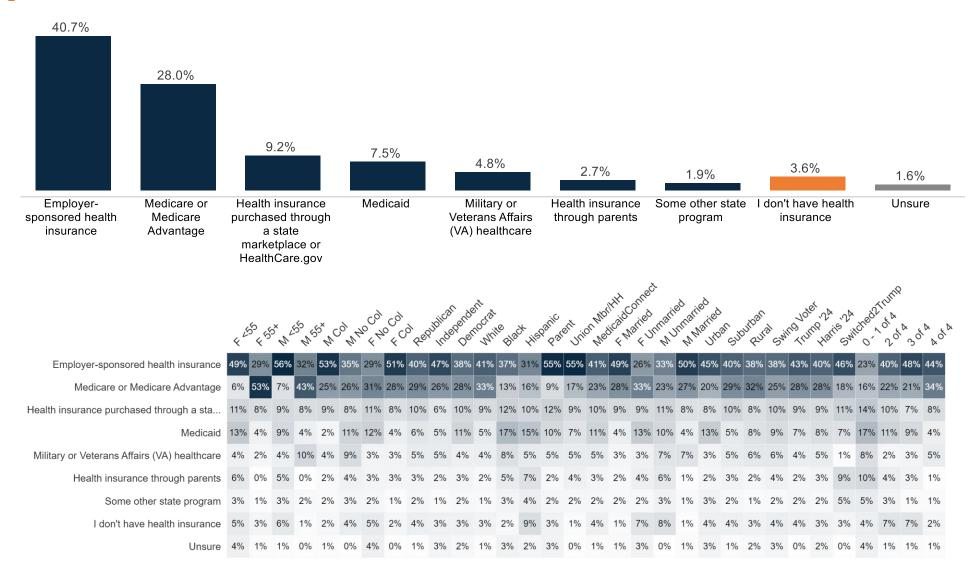
## International Importance



What role should the United States play in promoting democracy worldwide?

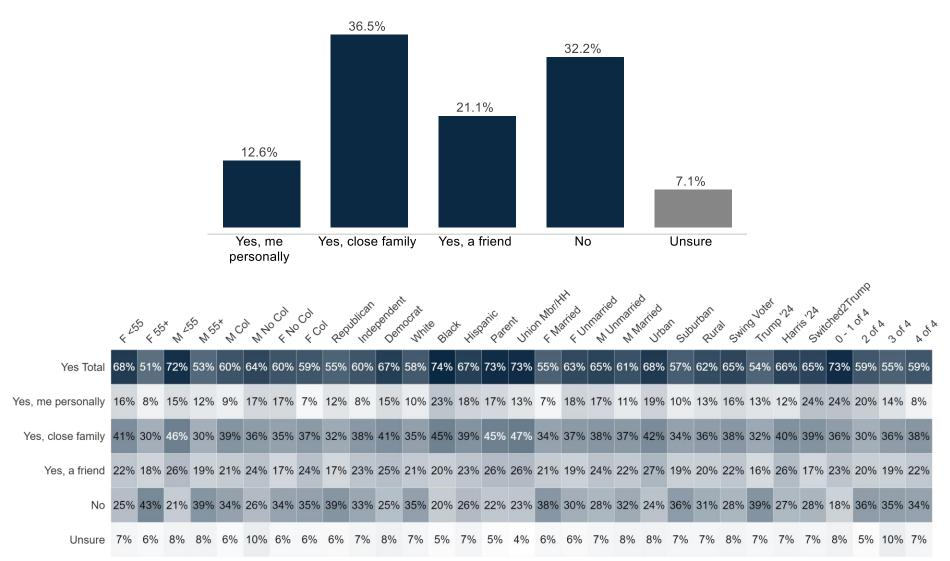


### **Health Insurance Source**





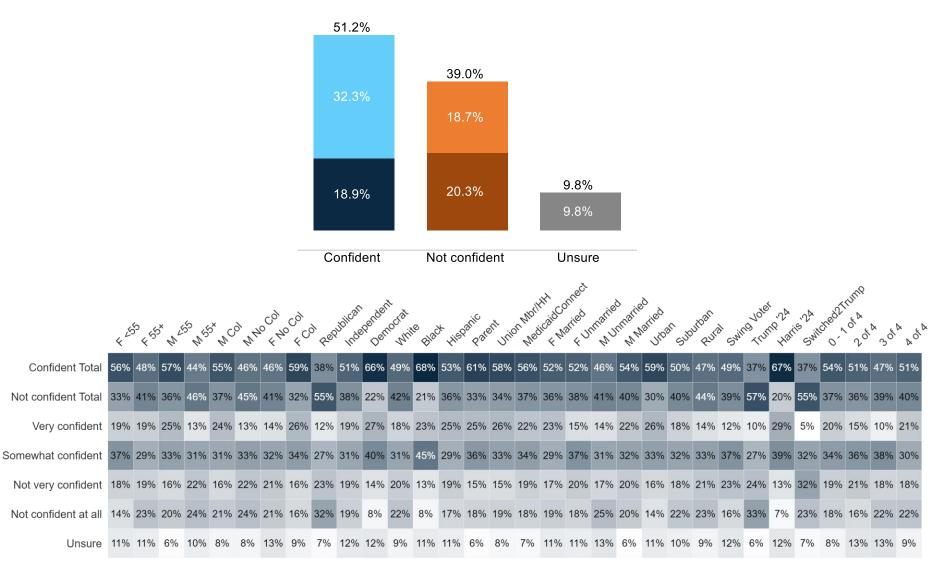
# **Connection to Medicaid**



Do you know someone who receives medical coverage or healthcare support through the federal Medicaid program? Select all that apply.



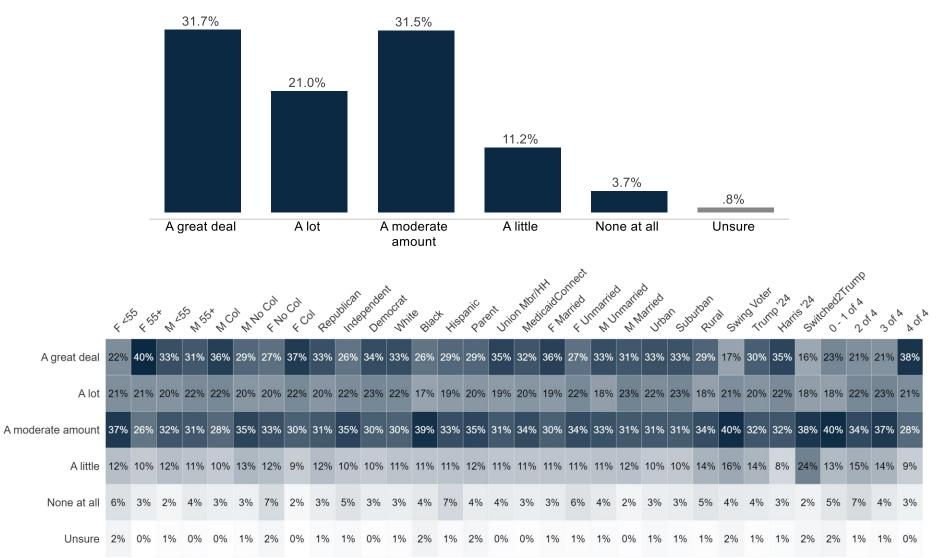
### **Local School Values**



How confident are you that your local school is teaching values you agree with rather than ones you disagree with?



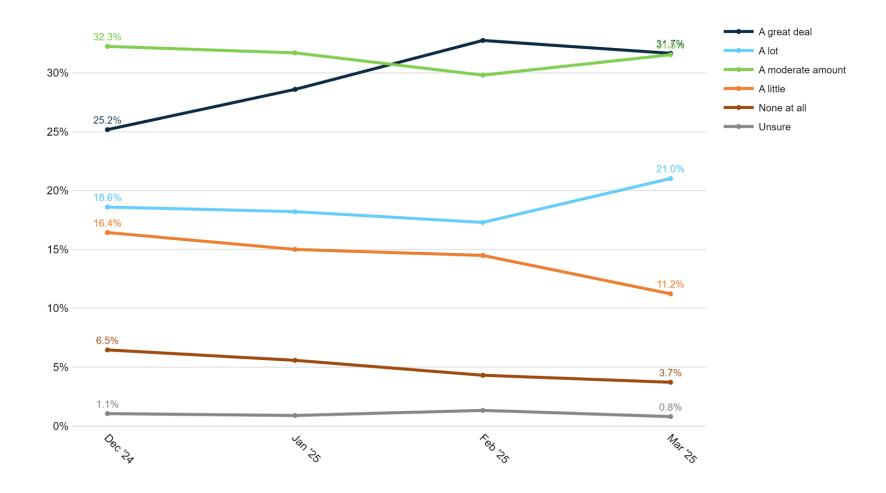
# **News Attention**







### **Trend: News Attention**



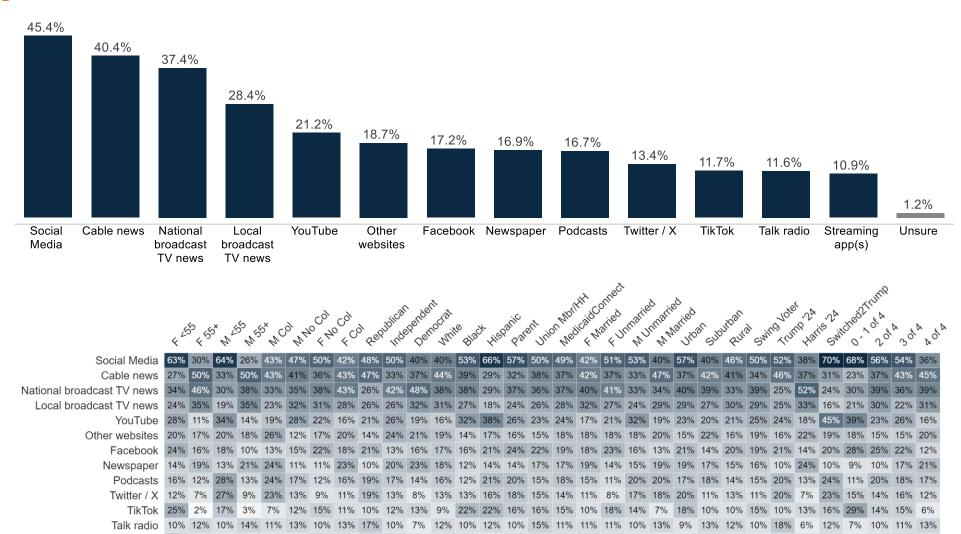


### **Percent Change: News Attention (Feb '25 to Mar '25)**

	4	ب ک ر ر ر ر ر ر ر ر ر ر ر ر ر ر ر ر ر ر	A CX	60 K	ox N	0 N	° CO1	رم م ک	3 Rec	ublican Inde	pender	it octat	e Blac	y His	panic par	ant Unit	on Mori	arried FU	nmartie MU	d ninarie	arried Urbs	angun	urban Pure	al Swill	Note	NP Harr	SA SWIT	ched2	of A 2 of	ر م	A
A great deal																				-1%									0%		
A lot	8%	4%	0%	2%	3%	0%	6%	6%	2%	5%	5%	4%	6%	-1%	2%	3%	0%	11%	0%	2%	6%	4%	1%	4%	2%	6%	3%	5%	5%	3%	3%
A moderate amount	3%	1%	1%	2%	-1%	3%	2%	3%	4%	-1%	1%	1%	2%	3%	1%	1%	2%	4%	1%	1%	0%	1%	4%	1%	3%	1%	-4%	2%	-2%	1%	2%
A little	-7%	-4%	-3%	1%	0%	-2%	-8%	-3%	-2%	-7%	-2%	-2%	-7%	-5%	-4%	-4%	-3%	-8%	-1%	-1%	-4%	-3%	-3%	-4%	-1%	-5%	4%	-6%	-5%	0%	-3%
None at all	2%	-2%	-2%	-1%	-1%	-2%	2%	-2%	-2%	0%	1%	-1%	2%	2%	0%	0%	0%	0%	-1%	-2%	0%	-1%	-1%	-2%	-2%	0%	-3%	-3%	2%	1%	-1%
Unsure	0%	-1%	0%	0%	0%	-1%	-1%	0%	0%	0%	-2%	0%	-3%	1%	1%	0%	0%	-2%	-1%	0%	0%	-1%	0%	-1%	0%	-1%	-1%	-2%	0%	1%	-1%



### **News Sources**



12% 11% 7% 13% 12% 12% 13% 11% 10% 9%

1%

1% 1%

1% 1%

What are your primary sources for news? Select up to three options.

11% 11% 12% 9%

2%

2% 1%

1% 1%

1%

Streaming app(s)

Unsure

16%

1%

9%

1%



12% 13% 11%

0% 1%

9%

1% 1%

11% 10% 12% 10% 12%

10% 11%

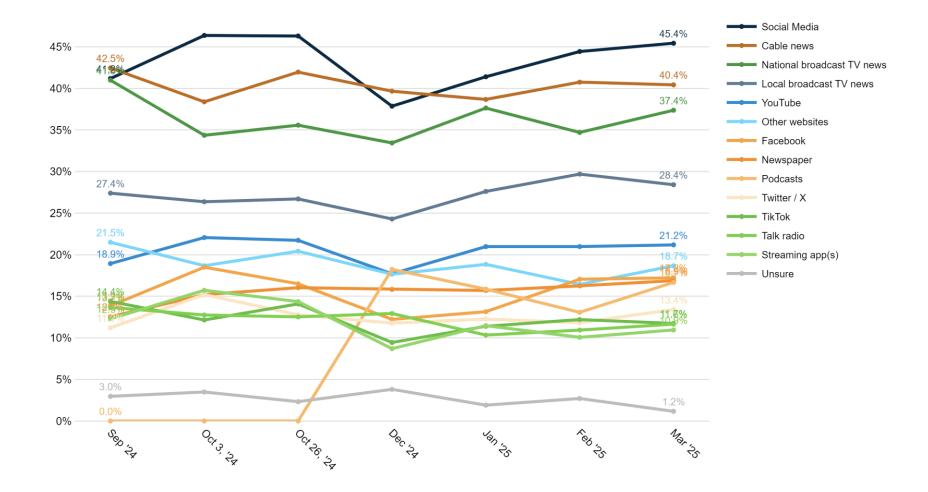
2% 1% 1% 1%

2%

1% 0% 1%

1%

### **Trend: News Sources**



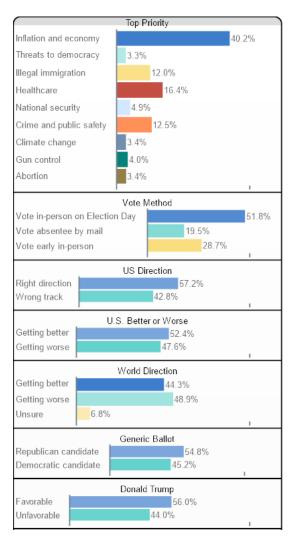


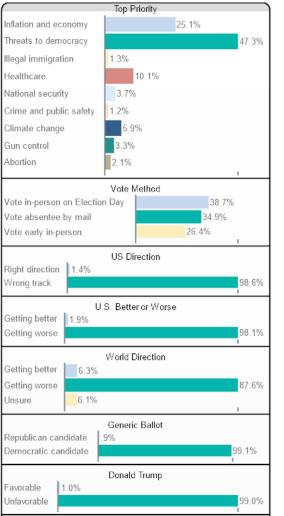
### Percent Change: News Sources (Feb '25 to Mar '25)

										a l	5	× .					all a	××,	jer	S je	ò ,		•		xé				Inub		
	4 LE	به م	X N	50 M 50	ox vo	0 N	° < ~	ی می م	3 Red	ublican Inde	penor	IOCION NI	le Blac	HIS	Paric Pare	ant Unif	on Morth	arried FUT	Inarrier NU	nman N	arried Urba	an Sub	utball	al Switt	Notes	np Harr	15 Swith	cheor,	UMP OF A	A BOL	ANTA
Social Media	4%	3%	-2%	-2%	5%	-8%	4%	3%	2%	5%	-3%		-10%			-1%	6%	1%	-2%	-2%	9%	an an	4%	1%	2%	-2%	9%	9%	2%	1%	-2%
Cable news	-4%	0%	5%	-2%	-2%	4%	-3%	0%	-1%	1%	0%	1%	2%	-3%	-1%	0%	-4%	1%	-2%	3%	3%	-1%	-2%	2%	0%	0%	14%	-1%	2%	7%	-1%
National broadcast TV news	4%	1%	3%	2%	-2%	8%	2%	2%	2%	7%	1%	3%	6%	2%	7%	3%	0%	5%	5%	2%	6%	2%	2%	4%	2%	4%	-4%	7%	3%	-4%	3%
Local broadcast TV news	2%	-6%	-1%	0%	-4%	3%	-2%	-2%	-3%	-9%	4%	-1%	5%	-5%	1%	2%	-1%	-3%	1%	-1%	-1%	-2%	0%	-1%	-4%	3%	-11%	4%	-2%	-5%	-1%
YouTube	4%	0%	-2%	-2%	-2%	-2%	3%	1%	0%	4%	-3%	-1%	-3%	4%	2%	-3%	4%	-1%	0%	-3%	-6%	1%	3%	-1%	1%	-2%	9%	4%	-2%	1%	-1%
Other websites	3%	2%	1%	3%	4%	0%	5%	0%	0%	4%	5%	1%	4%	4%	1%	0%	4%	1%	4%	0%	0%	4%	1%	2%	0%	5%	3%	10%	2%	-7%	2%
Facebook	-2%	4%	-3%	2%	2%	-3%	-1%	4%	3%	0%	-2%	2%	-12%	-1%	-1%	2%	2%	0%	-1%	-1%	1%	-1%	2%	0%	3%	-3%	-2%	-3%	1%	5%	0%
Newspaper	2%	0%	-1%	1%	1%	-1%	0%	2%	-1%	1%	2%	1%	2%	-1%	-2%	0%	2%	0%	1%	0%	2%	-1%	2%	1%	-1%	2%	-7%	0%	-1%	9%	0%
Podcasts	0%	3%	8%	3%	7%	4%	3%	0%	5%	0%	4%	4%	2%	6%	2%	0%	1%	2%	5%	6%	6%	5%	0%	3%	5%	3%	8%	3%	8%	1%	3%
Twitter / X	1%	3%	2%	1%	6%	-3%	1%	3%	3%	-1%	1%	2%	1%	-5%	-1%	1%	3%	0%	-2%	4%	7%	-2%	5%	-2%	2%	1%	2%	2%	1%	5%	1%
TikTok	1%	-3%	2%	-1%	0%	1%	-1%	-2%	0%	3%	-3%	-1%	2%	-5%	-3%	2%	-1%	-1%	3%	-1%	3%	-1%	-1%	2%	0%	-1%	-3%	6%	-1%	-2%	-2%
Talk radio	2%	1%	1%	-1%	-1%	1%	0%	2%	3%	-3%	0%	0%	3%	0%	-1%	3%	-1%	3%	1%	0%	-1%	0%	4%	1%	3%	-1%	3%	1%	-1%	0%	2%
Streaming app(s)	3%	1%	-3%	1%	-1%	-1%	2%	3%	2%	3%	-1%	2%	-3%	-3%	0%	-1%	2%	1%	0%	-1%	0%	2%	0%	-1%	2%	0%	-3%	-4%	1%	3%	2%
Unsure	-3%	-1%	-1%	-1%	-1%	-2%	-2%	-1%	-2%	-1%	-1%	-2%	-1%	0%	-2%	-2%	-1%	-3%	-1%	-1%	-1%	-2%	-2%	-2%	-2%	-1%	0%	-5%	-1%	-2%	-1%

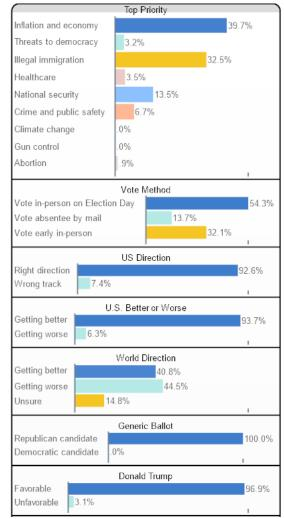


## **TOYDWC (20%)**



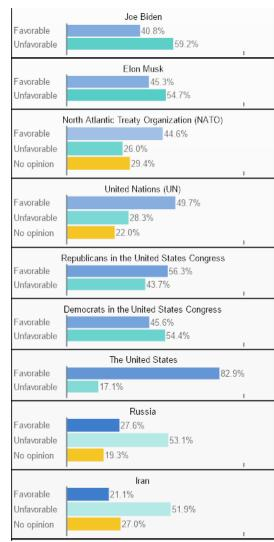


Dem Base (43%)



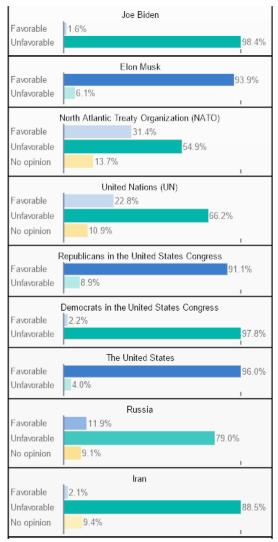


### **TOYDWC (20%)**



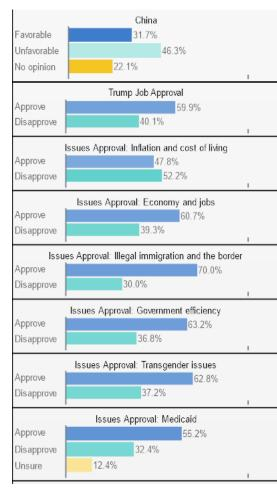
#### Joe Biden 78.8% Favorable Unfavorable 21.2% Elon Musk Favorable 2.4% Unfavorable 97.6% North Atlantic Treaty Organization (NATO) Favorable 82.3% Unfavorable 6.9% No opinion 10.8% United Nations (UN) Favorable 81.0% Unfavorable 10.9% No opinion 8.1% Republicans in the United States Congress Favorable 1.5% Unfavorable 98.5% Democrats in the United States Congress avorable 76.2% 23.8% Unfavorable The United States avorable 48.6% Unfavorable 51.4% Russia 2.4% Favorable Unfavorable 92.6% 5.0% No opinion Iran 4.5% Favorable Unfavorable 74.7% 20.8% No opinion

**Dem Base (43%)** 

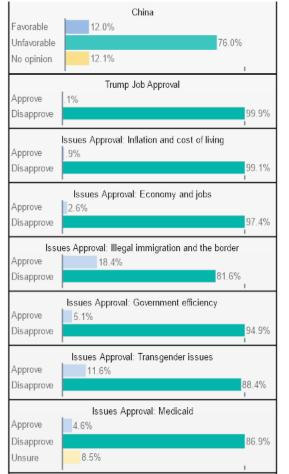


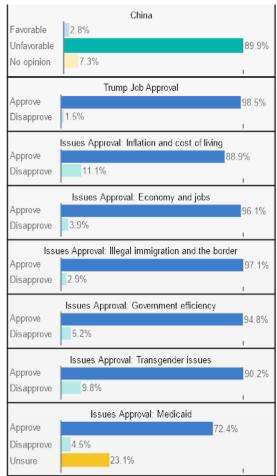


### **TOYDWC (20%)**



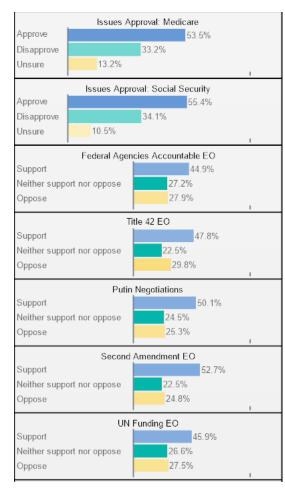
### Dem Base (43%)



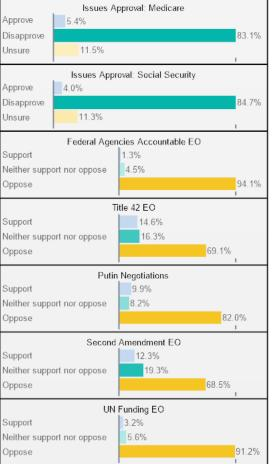


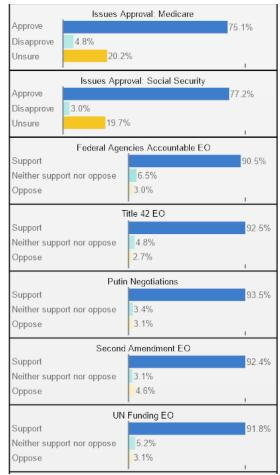


## **TOYDWC (20%)**



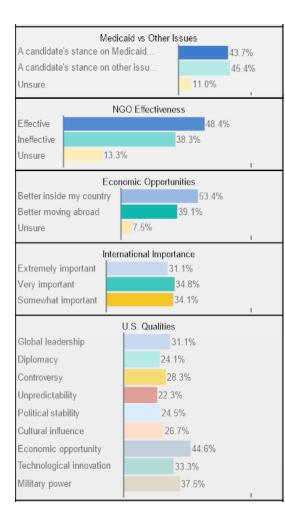
## Dem Base (43%)

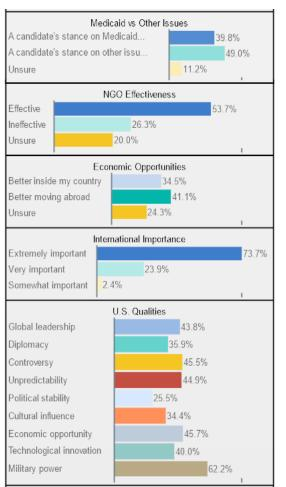




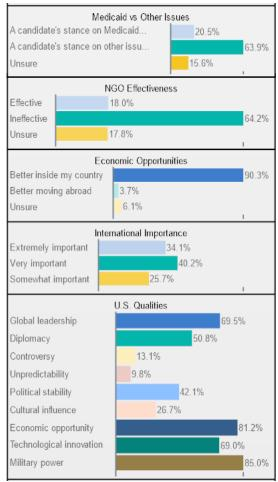


## **TOYDWC (20%)**



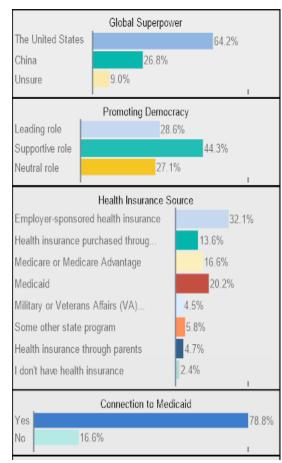


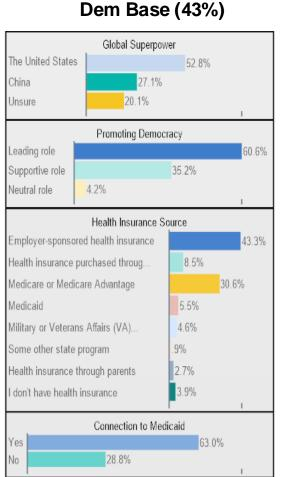
Dem Base (43%)

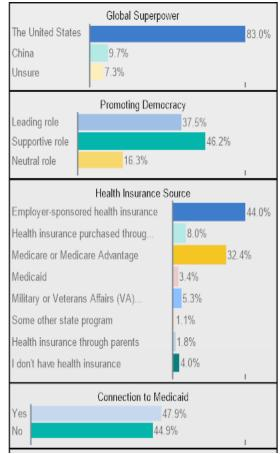




## **TOYDWC (20%)**



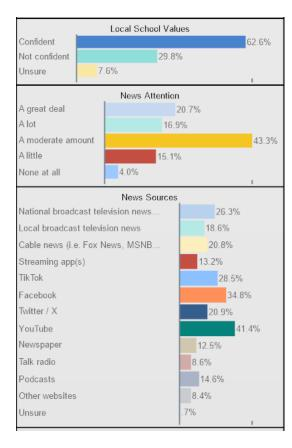


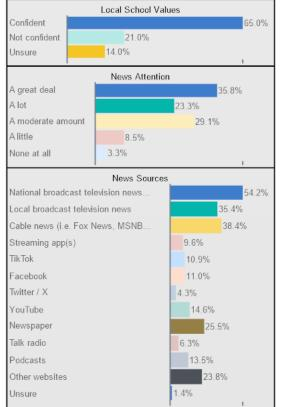


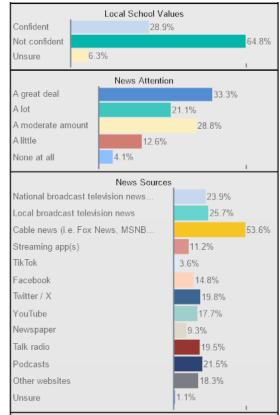


## **TOYDWC (20%)**



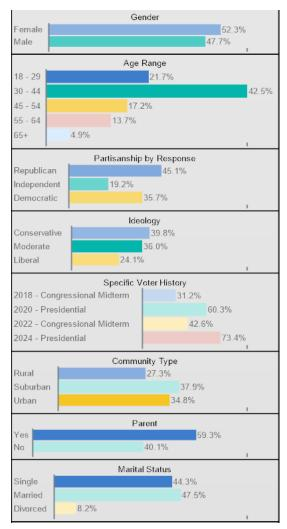




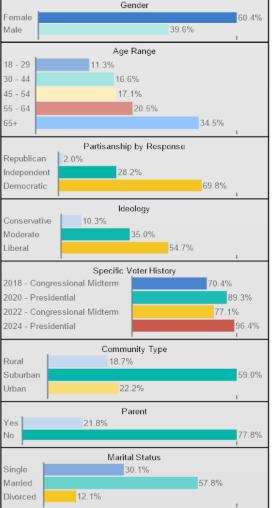


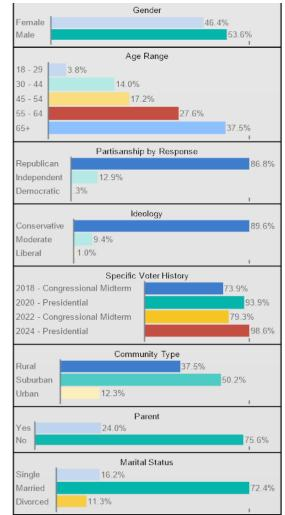


### **TOYDWC (20%)**



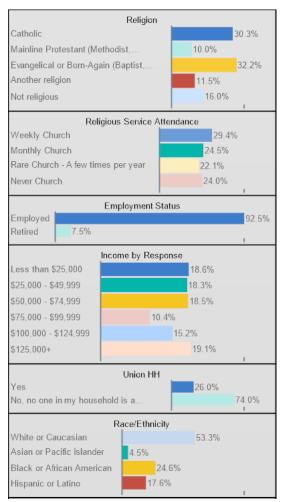
### Dem Base (43%)



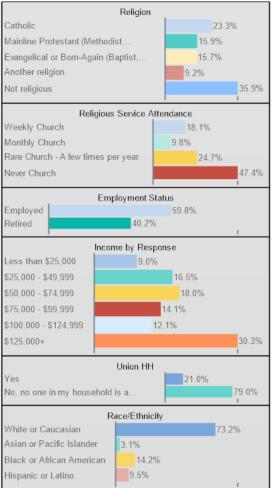


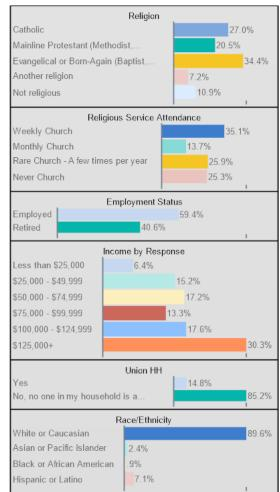


## **TOYDWC (20%)**



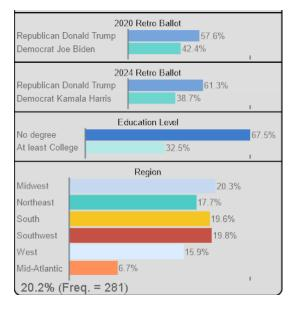
## Dem Base (43%)



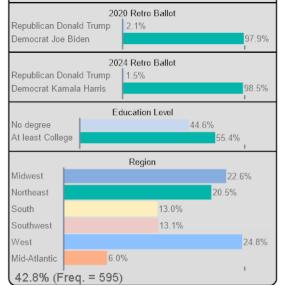


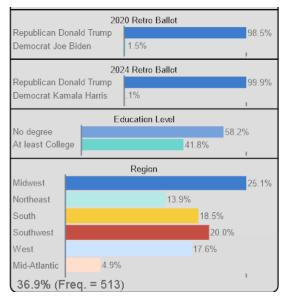


## **TOYDWC (20%)**



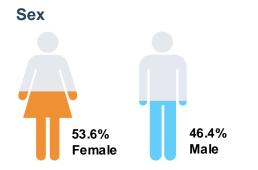
## Dem Base (43%)



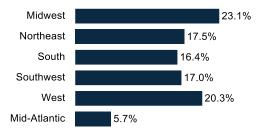




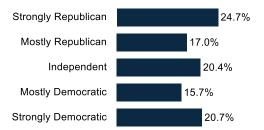
# **Demographics**



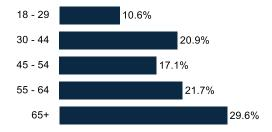
Geo - Region



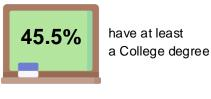
#### Partisanship



#### Age Range

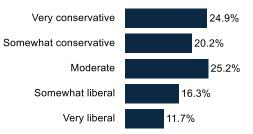


#### Education



53.9% have no college degree

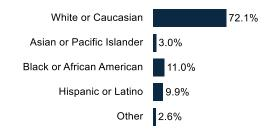
#### Ideology



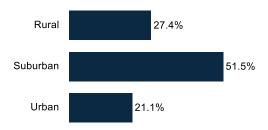
#### **Household Income**

<\$25k	<b>§§</b> 9.5%
\$25k - \$50k	l 15.6%
\$50k - \$75k	<b>§§§</b> ( 16.9%
\$75k - \$100k	<b>(S) (S) (E</b> 12.3%
\$100k - \$125k	S   S
\$125k+	<b>SSSS</b> (26.5%)

#### Race/Ethnicity

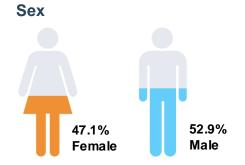


#### **Community Type**

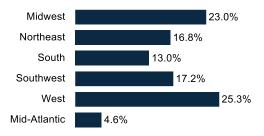




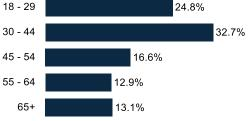
# **Demographics (Switched2Trump)**



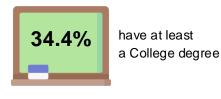
Geo - Region



## Age Range

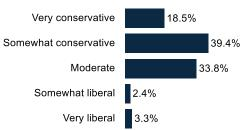


#### Education



65.6% have no college degree

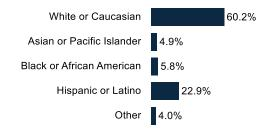
#### Ideology



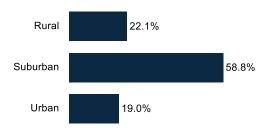
#### **Household Income**

<\$25k	line 11.0%
\$25k - \$50k	<b>888 8 8 18.3%</b>
\$50k - \$75k	left (10.7%) (10.7%)
\$75k - \$100k	<b>888</b> (16.7%
\$100k - \$125k	<b>888 1</b> 9.9%
\$125k+	<b>(3) (3) (3) (3)</b> (3) (4) (4) (4) (4) (4) (4) (4) (4) (4) (4

#### Race/Ethnicity



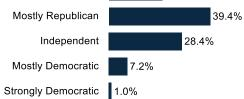
#### **Community Type**





## Strongly Republican

**Partisanship** 



20.8%